

February 2015



Minnesota State Grants
Part-Time Pilot
Year 1 Results

Authors

Meredith Fergus

Manager Financial Aid Research Tel: 651-259-3963 meredith.fergus@state.mn.us

About the Minnesota Office of Higher Education

The Minnesota Office of Higher Education is a cabinet-level state agency providing students with financial aid programs and information to help them gain access to postsecondary education. The agency also serves as the state's clearinghouse for data, research and analysis on postsecondary enrollment, financial aid, finance and trends.

The Minnesota State Grant Program is the largest financial aid program administered by the Office of Higher Education, awarding up to \$180 million in need-based grants to Minnesota residents attending eligible colleges, universities and career schools in Minnesota. The agency oversees other state scholarship programs, tuition reciprocity programs, a student loan program, Minnesota's 529 College Savings Plan, licensing and early college awareness programs for youth.

Minnesota Office of Higher Education

1450 Energy Park Drive, Suite 350 Saint Paul, MN 55108-5227

Tel: 651.642.0567 or 800.657.3866 TTY Relay: 800.627.3529

Fax: 651.642.0675

E-mail: info.ohe@state.mn.us www.getreadyforcollege.org www.ohe.state.mn.us




Table of Contents

Introduction	3
Evaluation Questions	4
Fiscal Year 2014 Applicants	5
Who was eligible for an increase in their grant due to this change?	5
Fiscal Year 2014 Recipients	6
Where were funds spent? How many and which students were impacted?	
Key Findings by Family Type, Income, and Enrollment Level	8
How did overall total grant levels change with the Part-Time Pilot?	10
Characteristics of Recipients	11
Did the funds go to the intended recipients?	12
Did more or fewer students enroll part-time?	13
Conclusion	15
Appendix A: Minnesota State Grants Award Formula	17
Appendix B: How is the Assigned Family Responsibility Determined?	19
Appendix C: Data by Institution	21
Appendix D: Annual Awards 2013-2014 - Data by Family Type, Income and Credit Level	23
Appendix E: Fall Term 2013 - Data by Family Type, Income and Credit Level	32
Appendix F: Spring Term 2014 - Data by Family Type, Income and Credit Level	41
Appendix G: Summer Term 2014 - Data by Family Type, Income and Credit Level	50
Appendix H: Comparison of Enrollment Fall 2013 and Fall 2012	59

Introduction

This report presents the first year results of the two year Part-Time Pilot study analyzing the Minnesota State Grant program eligibility/award formula change for undergraduates enrolled part time at Minnesota State Colleges and Universities (MnSCU). The policy change centered on the determination of a family's ability to pay, or Assigned Family Responsibility (AFR), used to calculate an individual student's Minnesota State Grant award for part-time undergraduates as opposed to those enrolled full time.

In 1993 Minnesota law defined for purposes of state financial aid programs, full-time undergraduates as those enrolled in 15 semester credits or the equivalent. Federal financial aid eligibility defines 12 credits as full time for undergraduates. Enrollment in 15 semester credits per term allows a student to complete a bachelor's degree in four academic years or an associate degree in two years.

Minnesota State Grants are awarded using the family's AFR, calculated from the federal need analysis income and asset information reported on the Free Application for Federal Student Aid (FAFSA), subject to modifications specified in Minnesota statutes. Current law does not modify the AFR, or ability-to-pay of the family, based on the enrollment level (number of enrolled credits) of the student. For example, the family of a student enrolled for 15 semester credits per term with estimated educational expenses of \$20,000 per year may be expected to pay \$1,000 based on their income and assets. Alternatively, a family of a student enrolled for three semester credits per term with estimated educational expenses of \$4,000 with the same income and assets is also expected to pay \$1,000. The State Grant Award formula is described in Appendix A. Calculation of the Assigned Family Responsibility is found in Appendix B.

During the 2013 legislative session, two student organizations, the Minnesota State University Student Association (MSUSA) and the Minnesota State College Student Association (MSCSA) posited the failure to modify the AFR based on a student's enrollment level created a financial barrier for students enrolled at less than full-time (15 credits per term). These student organizations proposed the law be changed to reduce the AFR based on the student's enrollment level. For example, this would enable the family of a student enrolled for three semester credits per term with estimated educational expenses of \$4,000, currently paying an AFR of \$1,000, to lower their AFR to 3/15 of that amount or \$200. A lower AFR would result in a higher state grant award.

Supporters of modifying the AFR based on enrollment level argue that increased grants per term allows students to "right-size" their enrollment based on their personal circumstances enabling more students to persist and complete their academic studies. The counter argument; however, is that increasing grants to part-time students encourages students to reduce their enrollment level leading to less likely persistence and completion.

In order to answer this policy question, the Legislature included changing the AFR based on enrollment as a pilot program specific to MnSCU institutions in the Higher Education Omnibus bill. The Part-Time Pilot is in effect for two years (academic years 2013-2014 and 2014-2015). The Senate Higher Education Committee indicated that the pilot program be evaluated by the Minnesota Office of Higher Education (the Office). It is expected that the pilot inform broader policy discussions of how the Minnesota State Grant program design be used to target specific populations, or to influence student behavior.

Evaluation Questions

This report contains data on the number and dollar amounts of Minnesota State Grants specific to the change in Assigned Family Responsibility for Minnesota undergraduate students enrolled for fewer than 15 credits (referred to as the *Part-Time Pilot*) at Minnesota State Colleges and Universities (MnSCU) for Fiscal Year 2014 (July 1, 2013 to June 30, 2014).

Evaluation Components Year 1

- Where funds were spent? How many and which students were impacted?
 - o By college, credit level, income, family type
- Did more or fewer students enroll part-time?
- Did students who enrolled in both years and received a higher state grant enroll in more or fewer credits?

Minnesota State Grants are coordinated with federal Pell Grants, therefore the tables and graphs include combined federal Pell and State Grant awards where appropriate. Data are reported by the family adjusted gross income. All tables and charts in this report show family adjusted gross income of Minnesota State Grant recipients as reported on the FAFSA. For dependent students, the parents' adjusted gross income was used; for independent students, the students' and spouses', if married, adjusted gross incomes were used.

The data in this report are based on State Grant research data as of December 15, 2014. The totals may differ slightly from other documents published by the Minnesota Office of Higher Education as a result of adjustments made before or after this date.

Other Changes to the State Grant

Four other changes also impacted the state grant award formula during the Part-Time Pilot beginning July 1, 2013. The changes listed below impacted the total funds received by an individual student in addition to any changes as a result of awards due to the Part-Time Pilot. This report can only evaluate how the Part-Time Pilot affected student awards and behavior.

The other changes to the State Grant not analyzed include:

- Increase in the Assigned Student Responsibility (ASR) from 46 percent to 50 percent
- Increase in the Living and Miscellaneous Expense allowance from \$7,000 to \$7,900
- Increase in the Tuition and Fee cap for four-year programs from \$10,488 to \$13,000
- Reduction in the AFR for independent students without children
- Increase in the maximum federal Pell Grant

Fiscal Year 2014 Applicants

Who was eligible for an increase in their grant due to this change?

There were three main criteria that determined if a student was eligible for an increase in their state grant for the Part-Time Pilot. In addition to being eligible for a Minnesota State Grant, a student must also have:

- Been enrolled in 3 to 14 credits in a given term
- Been enrolled at MnSCU
- Had an AFR greater than \$0

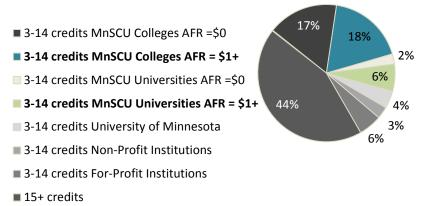
Credit Level

The Part-Time Pilot was targeted to students enrolled *part-time* (3 to 14 credits in a given term). In fall 2013, approximately 56 percent of the 142,438 state grant applicants were enrolled in 3-14 credits.

Sector

In addition to requiring part-time enrollment, the Part-Time Pilot, unlike other state financial aid programs, was limited to students enrolled at MnSCU. Thirty-five percent of the 142,438 fall 2013 state grant applicants were enrolled in 3 to 14 credits at a State College and an additional 9 percent were enrolled at a State University for a total of 44 percent.

Distribution of State Grant Applicants by Fall Term 2013 Credits, Institution of Enrollment, and Assigned Family Responsibility (AFR) (142,438 Applicants)



Family Type

In addition to requiring part-time enrollment and enrollment at MnSCU, the Part-Time Pilot was based on the student's AFR. The Part-Time Pilot required the Office to reduce the student's AFR proportional to the student's enrollment level. Students with an AFR of \$0 would not receive Part-Time Pilot funds as it is not possible to reduce an AFR of \$0. This limitation resulted in only 24 percent of the 142,438 fall 2013 state grant applicants were eligible for a possible AFR reduction (18 percent at a State College and an additional 6 percent at a State University) or 34,185 applicants.

Fiscal Year 2014 Recipients

Where were funds spent? How many and which students were impacted?

Number and Cumulative Percentage of Part-Time Pilot Funds for Minnesota State Grant Recipients All MnSCU Institutions, Fiscal Year 2014 100% 10,000 100% 94% ■ State Colleges 86% State Universities Cumulative Percent of Recipients 74% 8.000 80% 60% Total Number 6,000 60% of 4,755 Recipients 4,167 4,047 3,886 4,000 40% 3,389 45% 3,266 28% 2.044 1,752 2,000 20% 13% 204 1% 0% Less Than \$10,000 to \$20,000 to \$30,000 to \$40,000 to \$50,000 to \$60,000 to \$70,000 to \$80,000 or \$19,999 \$29,999 \$10,000 \$39,999 \$49,999 \$59,999 \$69,999 \$79,999 More Family Adjusted Gross Income

Figure 1

Of the 64,684 state grant recipients attending MnSCU institutions, 43 percent received an increase from the Part-Time Pilot. A total of 27,510 MnSCU students received \$11.8 million in funds as a result of the Part-Time Pilot during Fiscal Year 2014 (20,419 recipients at State Colleges, \$8.9 million; 7,091 recipients at State Universities, \$2.9 million).

As shown in Figure 1, 60 percent of Part-Time Pilot funds recipients reported annual family adjusted gross incomes less than \$50,000 (64 percent at State Colleges; 50 percent at State Universities). Less than one percent of Part-Time Pilot recipients have incomes less than \$10,000 as many of these students having an AFR of \$0. Of the \$11.8 million awarded in 2013-2014, \$6.8 million (58 percent) went to students from families with incomes less than \$50,000 as shown in Figure 2. After controlling for enrollment level and tuition and fees charged, students at higher income levels would have received more Part-Time Pilot funds. The average Part-Time Pilot award by system and family type are shown in Figure 3.

Appendix C provides Part-Time Pilot awards by institution. Fifty-one percent (14,059 students) of Part-Time Pilot recipients attended institutions outside the seven-county metropolitan area and received \$5.4 million in funds (46 percent) during Fiscal Year 2014. In comparison, 13,451 students attended MnSCU institutions in the seven-county metro and received \$6.4 million in Part-Time Pilot funds.

Figure 2
Part Time Pilot Funds Received by State Grant Recipients,
All MnSCU Institutions, Fiscal Year 2014

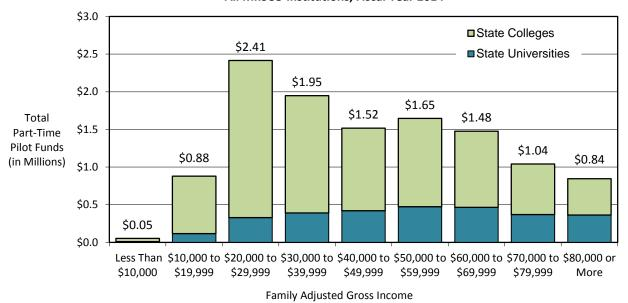
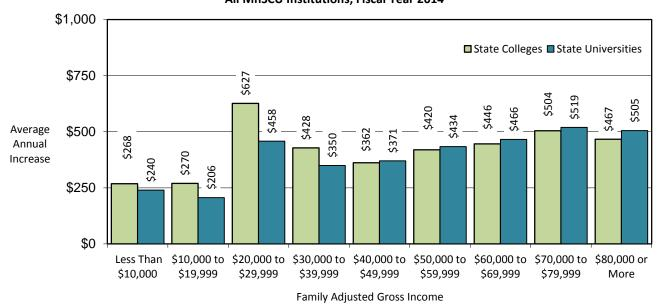


Figure 3

Average Annual Increase in Part-Time Pilot Funds
Received by State Grant Recipients,
All MnSCU Institutions, Fiscal Year 2014



Key Findings by Family Type, Income, and Enrollment Level

Part-Time Pilot funds varied by the tuition charged to the student, AFR, family type and enrollment

level. Appendices D-G details the spending by term by sector, family type, income and enrollment level.

Several trends emerged from the data.

- Part-Time Pilot funds benefitted a sizeable percentage of students enrolled for 12 to 14 credits in fall and spring terms (49 percent fall term; 46 percent spring term).
- Average annual increases ranged from \$373 for independent students with children to \$539 for independent students without children.

Dependent students received the largest percentage of Part-Time Pilot funds (46 percent) as compared to independent students with children (12 percent) and independent students without children (42 percent).

Among dependent students, pilot funds increased as income increased, maxing out for students from families with incomes of \$70,000 to \$79,999.

Few independent students with children received Part-Time Pilot funds, largely due to the fact that few independent students with children were enrolled.

- Independent students with children receiving funds were more likely to be enrolled for 6 to 8 credits in all terms than the other groups.
- Part-Time Pilot funds reached into higher income levels for independent students with children as compared to independent students without children, or dependent students.

Independent students without children received larger average amounts from Part-Time Pilot funds; this is because independent students without children have higher AFRs than the other two groups when compared by income.

- Among independent students without children, the largest percent of recipients were enrolled for 6 to 8 credits (36 percent) or 12 to 14 credits (35 percent).
- Part-Time Pilot funds were awarded to students concentrated at lower income levels (\$10,000 to \$29,999) as compared to dependent students (\$40,000 to \$59,999) and independent students with children (\$50,000 to -\$69,999).

Figure 4 Recipients by Credit Level, Fall Term

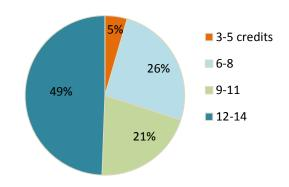


Figure 5 **Distribution of Part-Time Pilot Funds by Family Type**

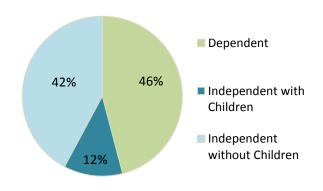
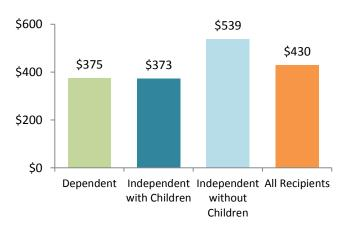


Figure 6 **Average Annual Part Time Pilot Grant**



Dependent Students

Dependent students at MnSCU State Colleges

- Received Part-Time Pilot funds totaling of \$1.6 million in fall term; \$1.5 million in spring term.
- Fall term Part-Time Pilot fund averages ranged from \$59 (\$20,000 to \$29,999; 12 to 14 credits) to \$402 (\$70,000 to \$79,999; 9 to 11 credits); similar patterns were found for spring and summer terms.
- The largest number of recipients at State Colleges were enrolled for 12 to 14 credits (54 percent). They also received the largest proportion of funds to students (41 percent).
- By income, the largest number of recipients had family adjusted gross incomes of \$40,000 to \$49,999 (22 percent) but students with incomes of \$50,000 to \$59,999 received a slightly larger percent of funds (23 percent).

Dependent students at MnSCU State Universities

- Received Part-Time Pilot funds totaling \$0.7 million in fall term; \$0.7 million in spring term; \$0.4 million in summer term.
- Fall term Part-Time Pilot fund averages ranged from \$71 (\$20,000 to \$29,999; 12 to 14 credits) to \$568 (\$70,000 to \$79,999; 9 to 11 credits); similar patterns were found for spring and summer terms.
- The largest number of recipients at State Universities enrolled for 12 to 14 credits (89 percent). They also received the largest proportion of funds (81 percent).
- By income, the largest number of recipients had family adjusted gross incomes of \$50,000 to \$59,999 (18 percent) but students with incomes of \$60,000 to \$69,999 received a slightly larger percent of funds (21 percent).

Independent Students with Children

Independent students with children at MnSCU State Colleges

- Received Part-Time Pilot funds totaling \$0.5 million in fall term; \$0.5 million in spring term; \$0.2 million in summer term.
- Fall term Part-Time Pilot fund averages ranged from \$71 (\$20,000 to \$29,999; 9 to 11 credits) to \$366 (\$80,000 and above; 9 to 11 credits); similar patterns were found for spring and summer terms.
- The largest number of recipients at State Colleges enrolled for 6 to 8 credits (44 percent). They also received the largest proportion of funds (49 percent).
- By income, the largest number of recipients had family adjusted gross incomes of \$50,000 to \$59,999 (23 percent) but students with incomes of \$60,000 to \$69,999 received a slightly larger percent of funds (25 percent).

Independent students with children at MnSCU State Universities

- Received Part-Time Pilot funds totaling \$0.1 million in fall term; \$0.1 million in spring term; \$0.05 million in summer term.
- Few independent students with children enrolled at State Universities received Part-Time Pilot funds (373 students).
- Fall term Part-Time Pilot fund averages ranged from \$68 (\$40,000 to \$49,999; 12 to 14 credits) to \$630 (\$70,000 to \$79,999; 9 to 11 credits); similar patterns were found for spring and summer terms.

- The largest number of recipients at State Universities enrolled for 6 to 8 credits (44 percent). They also received the largest proportion of funds (52 percent).
- By income, the largest number of recipients had family adjusted gross incomes of \$40,000 to \$49,999 (21 percent) but students with incomes of \$70,000 to \$79,999 received a slightly larger percent of funds (23 percent).

Independent Students with No Children

Independent students without children at MnSCU State Colleges

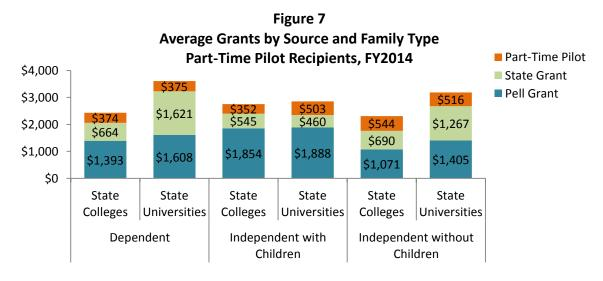
- Received Part-Time Pilot funds totaling \$1.8 million in fall term; \$1.8 million in spring term; \$0.6 million in summer term.
- Fall term Part-Time Pilot fund averages ranged from \$72 (\$10,000 to \$19,999; 12 to 14 credits) to \$564 (\$30,000 to \$39,999; 9 to 11 credits); similar patterns were found for spring and summer terms.
- The largest number of recipients at State Colleges enrolled for 6 to 8 credits (37 percent). They also received the largest proportion of funds (52 percent).
- By income, the largest number of recipients had family adjusted gross incomes of \$10,000 to \$19,999 (36 percent), but students with incomes of \$20,000 to \$29,999 received a slightly larger percent of funds (47 percent).

Independent students without children at MnSCU State Universities

- Received Part-Time Pilot funds totaling \$0.3 million in fall term; \$0.3 million in spring term; \$0.2 million in summer term.
- Fall term Part-Time Pilot fund averages ranged from \$26 (\$0 to \$9,999; 9 to 11 credits) to \$596 (\$70,000 to \$79,999; 9 to 11 credits); similar patterns were found for spring and summer terms.
- The largest number of recipients at State Universities enrolled for 12 to 14 credits (52 percent) but students enrolled for 6 to 8 credits received the largest proportion of funds (46 percent).
- By income, the largest number of recipients had family adjusted gross incomes of \$10,000 to \$19,999 (37 percent) but students with incomes of \$20,000 to \$29,999 received a slightly larger percent of funds (38 percent).

How did overall total grant levels change with the Part-Time Pilot?

Average grants by source, family type and institution type are displayed in Figure 7. Grants from all three sources shown vary based on income and enrollment level.



Characteristics of Recipients

Age

More than half of Part-Time Pilot recipients were 18 to 24 years old; the remaining students were 25 to 34 years in age (30 percent) or 35 or older (13 percent).

Gender

Half of Part-Time Pilot recipients were female; the remaining students reported their gender as male (38 percent) or did not report a gender (12 percent).

Race/Ethnicity

The majority of Part-Time Pilot recipients were White (65 percent). Twenty-two percent of recipients were students of color (Black 8 percent, Asian 5 percent, Hispanic 5 percent, two or more races 4 percent, American Indian 0.6 percent, or Native Hawaiian or other Pacific Islander 0.1 percent). The remaining 13 percent did not have a race/ethnicity reported.

Figure 8
Part-Time Pilot Recipients by Age

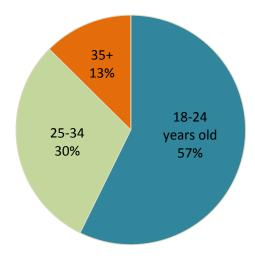


Figure 9
Part-Time Pilot Recipients by Gender

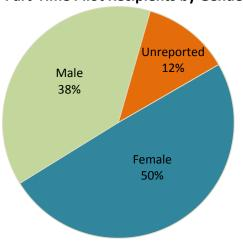
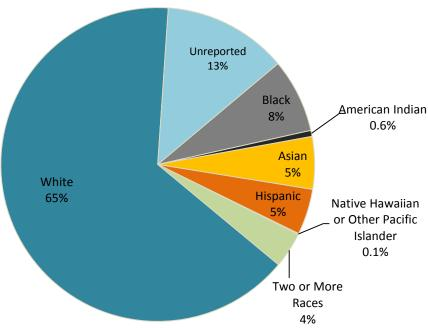


Figure 10
Part-Time Pilot Recipients by Race/Ethnicity



Did the funds go to the intended recipients?

During Legislative hearings, supporters indicated that more State Grant support was needed for two key groups – low-wage working adults and dependent students without family financial support. Both of these groups were said to be enrolled part time in response to a need to work to cover living expenses for themselves, their children or their immediate family. Paying for college presented additional financial burdens and current levels of State Grant and Pell Grant aid were inadequate. Since state lawmakers are unable to change levels of Pell Grant aid, attention was focused on making the State Grant more responsive to this population of students.

Low-wage working adults

Of the total \$11.8 million in funds, \$6.4 million (54 percent) went to independent students.

Among independent students, \$1.4 million of the total \$11.8 million (12 percent) went to independent students with children. The recipients among independent students with children were concentrated among those with incomes above \$50,000 who received \$1.2 million. Only 29 percent of independent students with children applying for a state grant were from incomes below \$50,000.

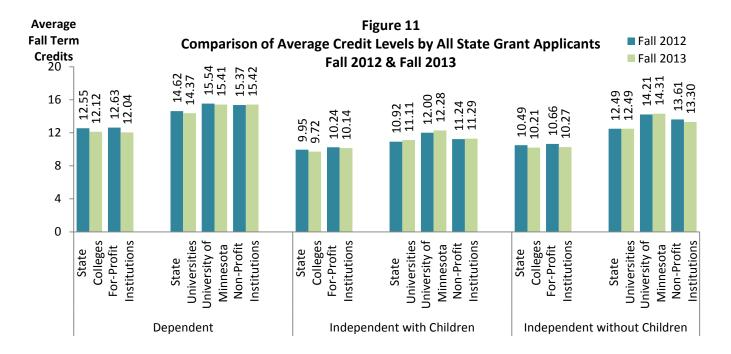
Approximately \$5.0 million of the total \$11.8 million (42 percent) went to independent students without children. The recipients among independent students without children were concentrated among those with incomes below \$50,000 who received \$4.5 million. The vast majority (93 percent) of independent students without children applying for a state grant were from incomes below \$50,000.

Dependent students without family financial support

The remaining \$5.4 million of the total \$11.8 million (46 percent) went to dependent students. The recipients among dependent students were concentrated among those with family incomes above \$50,000 who received \$3.6 million. Approximately 56 percent of dependent students applying for a state grant were from families with incomes above \$50,000.

There are many cases where students worked to supplement low wages earned by a parent in addition to paying for college. However, the Minnesota State Grant ignores student income and only considers the parents' income in determining the state grant award. If the parents' income was less than \$40,000, it was likely that the student would have a \$0 AFR and would not have benefitted from the Part-Time Pilot. In addition, the Minnesota State Grant would have increased by \$1 for each dollar decrease in the student's Pell Grant.

Did more or fewer students enroll part-time?



One outstanding question of the Part-Time Pilot is whether the change would incentivize students to decrease their enrollment levels. To answer this question, the Office analyzed enrollments of state grant applicants from fall 2012 (FY2013) and fall 2013 (FY2014) by sector and family type to compare change in average fall term credits.

Enrollment levels for all state grant applicants and applicants enrolled in both fall terms were compared across fall terms as part of two analyses:

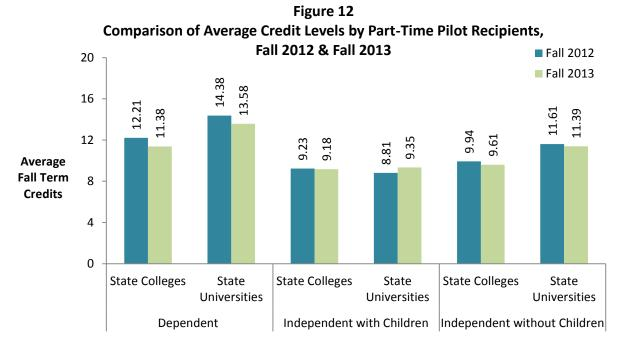
- Comparison of fall term enrollments for state grant applicants (independent samples t-test), and
- comparison of fall term enrollment of continuing state grant applicants (paired samples t-test).

First, mean enrollment by family type for all state grant applicants was compared. Enrollment levels decreased slightly for all family types. Average fall term credits declined by 0.03 credits for dependent students (-0.16 independent with children, -0.23 independent without children). While the results are statistically significant, they are not meaningful decreases. These results provide comparison information for interpreting enrollment changes for state grant applicants and Part-Time Pilot recipients. Results for this analysis are shown in Appendix H Table H1.

The second group analyzed was state grant applicants enrolled in both fall 2012 and fall 2013 as shown in Figure 11 and Appendix H Table H2. The results of this analysis show that dependent state grant applicants in each year enrolled in fewer credits across all sectors, except non-profit institutions. For independent students with and without children, comparison of enrollments of continuing students showed only statistically significant declines for students at State Colleges (-0.24 independent with children, -0.28 independent without children). The decreases while significant may not be meaningful from a policy perspective.

While comparison of initial descriptive statistics among the groups of interest provides initial baseline information, a more refined analysis using defined treatment and control groups would provide more reliable comparisons to answer this question.

Did students who enrolled in both years and received Part-Time Pilot funds enroll in more or fewer credits?



An additional comparison was completed to determine if students receiving Part-Time Pilot funds changed their enrollment level. Comparing applicant data for fall 2012 and fall 2013 allowed the Office to compare average fall term credits for students who enrolled in both terms and received Part-Time Pilot funds. Of the 27,510 Part-Time Pilot recipients, 41 percent of recipients were enrolled for both fall terms (11,210 students). Results for this analysis are shown in Figure 12 and Appendix H Table H3.

The results for Part-Time Pilot recipients varied by family type and sector. Among dependent students, Part-Time Pilot recipients at State Colleges and State Universities displayed a decline in average fall term enrollment for Fall 2013 as compared to Fall 2012 (-0.83 State Colleges; -0.81 State Universities). The decrease in enrollment is statistically significant. As discussed previously, average fall term enrollment for continuing state grant applicants displayed a decline in enrollment. Given the decline across continuing students across all sectors, this decline for continuing Part-Time Pilot recipients cannot necessarily be attributed to the Part-Time Pilot but could be reflecting larger macroeconomic changes (e.g. decline in unemployment, increases in wages).

Among independent students with children, Part-Time Pilot recipients at State Universities increased fall term enrollment by 0.54 credits. This increase is statistically significant at the lowest level (0.10). Analysis of fall term enrollment of independent students with children at State Colleges displayed no change in average enrollment. Among independent students without children, Part-Time Pilot recipients at State Colleges decreased fall term enrollment by 0.33 credits. This decrease in average fall term enrollment is statistically significant. Analysis of fall term enrollment of independent students without children at State Universities displayed no change in average enrollment. The mixed results for independent students with and without children make drawing conclusions from these findings difficult.

Conclusion

This report presents year one results for the two-year Part-Time Pilot. The Part-Time Pilot is a specific eligibility/award formula change within the Minnesota State Grant program for students enrolled part-time at Minnesota State Colleges and Universities (MnSCU). Only an estimated 24 percent of all state grant applicants were eligible for a possible AFR reduction based on part-time enrollment and MnSCU attendance. Of the 64,684 state grant recipients attending MnSCU institutions, 43 percent, or 27,510 students, received an increase in aid totaling \$11.8 million as a result of the Part-Time Pilot during Fiscal Year 2014.

Several trends emerged from the data. Part-Time Pilot funds benefitted a sizeable percentage of students enrolled for 12 to 14 credits in fall and spring terms (49 percent fall term; 46 percent spring term). Dependent students received the largest percentage of Part-Time Pilot funds (46 percent) as compared to independent students with children (12 percent) and independent students without children (42 percent).

Improved Targeting of Funds

Analysis of spending for the two student populations targeted, low-wage working adults and dependent students without family financial support, indicates that the broad changes made by the Part-Time Pilot could have been better targeted. Only a small percentage (43 percent) of funds went to independent students with incomes under \$50,000 in income, though that percentage includes a sizeable group of students enrolled for 12 to 14 credits. Dependent students from lower incomes families were largely not eligible for Part-Time Pilot funds as only parental income is included in state grant award calculations.

Given the total funding level of \$11.8 million for FY2014, these funds could be better targeted towards the intended student populations, low-wage working adults and dependent students without family financial support. Two options for targeting include reducing the AFR for independent students and increasing the basic maintenance parameters of the state grant program (living and miscellaneous expense allowance, and tuition and fee maximums).

Reducing the AFR for independent students will help low-wage working adults (age 24 or older) receive assistance in paying for additional education and training. Students age 24 or older do not have the same financial obligations as teenagers straight out of high school. Under current federal law, for every dollar these students earn, federal policy expects them to designate one-quarter to one-half for college costs. By lowering the AFR of independent students, state grants will increase for low-wage working adults.

Ensuring that the basic parameters of the state grant program remain current ensures that students do not face unreasonable educational costs. For example, the inability of a student to cover expenses beyond tuition (rent, transportation, books, and food) can derail enrollment. State law continues to expect that students can live on \$7,900 for a nine-month period—almost \$1,000 lower than the federal poverty level. The result is that students work more hours while enrolled in order to afford basic living needs, which limits their study and classroom time and negatively impacts their probability of college completion.

The result of better targeted funding within the Minnesota State Grant program provides for economic equity and fairness while maximizing State Grant effectiveness.

Continued Evaluation

The question of whether the Part-Time Pilot would incentivize students to increase or decrease their enrollment levels remains unanswered. The mixed findings from analysis of fall term enrollments are likely the result of multiple factors including overall changes to the state grant award, the Part-Time Pilot and larger macroeconomic changes. While these findings provide a solid basis moving forward, a

more comprehensive evaluation of the Part-Time Pilot is required. A review of existing state program evaluations reveals a gap in utilization of strong statistical methodology for evaluating financial aid programs. Many program evaluations rely on descriptive statistics (participation rate), basic comparisons (difference in means), or qualitative/survey data and fail to utilize rigorous methodology. Given that the 2013 Legislature increased overall program funding allowing for broad-based changes in State Grant eligibility and award amounts isolating the impact of the Part-Time Pilot change on student behavior, more sophisticated statistical methodologies should be used.

Appendix A: Minnesota State Grants Award Formula

M.S.136A.095 GRANTS-IN-AID; PURPOSE.

The legislature finds and declares that the identification of men and women of the state who are economically disadvantaged and the encouragement of their educational development in eligible institutions of their choosing are in the best interests of the state and of the students.

The current state grant policy is based on the Design for Shared Responsibility. Students, whether full-time or part-time, determine the price of investing in their post-secondary education by the choices they make, such as decisions of where to attend and the number of credits enrolled (registration load). Minnesota residents are eligible for a Minnesota State Grant if they register for three or more credits in any term and meet all of the other eligibility criteria. Full-time enrollment, for purposes of calculating grant awards for a term is set at 15 credits.

The Design for Shared Responsibility, as applied to the Minnesota State Grant program, distributes the recognized price of post-secondary education based on families' ability to pay and student attendance choices among students, families, and, if necessary, taxpayers. In determining Minnesota State Grant awards, the state expects students to make a significant personal investment in their own postsecondary education up front, called Assigned Student Responsibilities. The state also expects families to make an investment in their student's post-secondary education based on their ability to pay, called Assigned Family Responsibilities. Finally, the state leverages taxpayers' federal tax dollars (Federal Pell Grant) to work with state tax dollars to meet the state policy goals of covering the Recognized Price of Attendance for families whose ability to pay (Assigned Family Responsibility) does not provide full coverage of their Assigned Family-Taxpayer Responsibility.

The following formula is used to calculate the 2013-2014 annual State Grant award:

Tuition and mandatory general fees (30 semester/45 quarter credits)*

- + Living and miscellaneous expense allowance
- = Award calculation budget
- x Enrollment ratio (number of credits enrolled ÷ 15; ratio cannot exceed 1.0)
- = Prorated Award calculation budget
- 50.0% Assigned student responsibility
- Assigned family responsibility**
- Annual 9-month*** Pell Grant
- = State Grant award (\$100 annual minimum, \$50 semester, \$33 quarter)
- *Subject to tuition and fee maximums in law.
- **Assigned family responsibility equals:

If dependent student, 96% of annual 9-month FM parent contribution or

If independent student without dependents, 50% of annual 9-month Federal Methodology (FM) Expected Family Contribution (EFC) or

If independent student with dependents, 86% of annual 9-month FM EFC.

***Annual 9-month refers to the 9-month academic year for financial aid; typically fall plus spring semester.

Legislative Change:

Minnesota Laws 2013 Chapter 99, Article 3, Sec. 4.

STATE GRANT AWARD CALCULATION: MNSCU PART-TIME STUDENTS.

(a) State grant awards under Minnesota Statutes, section 136A.121, for the biennium ending June 30, 2015, made from appropriations for that biennium for part-time students attending a Minnesota state college and university system institution shall be modified as provided by this section. All other provisions of law and rule applying to state grant awards not inconsistent with this section shall apply to awards to those part-time students. (b) For a student registering for less than full-time, the assigned family responsibility is the amount determined for a full-time student under Minnesota Statutes, section 136A.101, subdivision 5a, prorated by the percent of full-time for which a student is enrolled.

For Fiscal Years 2014 and 2015 only, the assigned family responsibility is also multiplied by the enrollment ratio or number of credits enrolled \div 15 (ratio cannot exceed 1.0) if the student is enrolled at a MnSCU institution.

Appendix B: How is the Assigned Family Responsibility Determined?

Assigned Family Responsibilities are determined though the assessment of family income and net worth, with adjustments to income and for family size. Families first report income and net worth to the federal government on the FAFSA. The federal government uses an assessment tool called the Federal Methodology Need Analysis to determine an amount a family is expected to pay for postsecondary education also known as the Expected Family Contribution or EFC.

The EFC is the amount of money that a family is expected to contribute toward the price of the student's education from its income and assets. A family's EFC remains the same even when the price of the school increases or the student's enrollment level changes. There is a different federal need analysis formula for each of three student groups:

- Dependent students
- Independent students with no dependents (children)
- Independent students with dependents (children)

The EFC consists of two parts: the parent contribution (PC) and the student contribution (SC). For independent students, there is no parent contribution.

Available Assets

Assets usually are excluded from the EFC calculation for those with an adjusted gross income below \$50,000. When assets are taken into account, the EFC formula provides an *asset protection allowance* according to age and marital status. The typical family receives an asset protection allowance of \$30,000. This amount is subtracted from the parents' total net worth of assets and of the remainder, only 12 percent is considered available assets for education expenses. Independent students with children receive the asset protection allowance, but the assessment rate is seven percent.

In comparison, dependent students and independent students with no dependents are expected to contribute 20 percent of their total assets, since it is assumed that these students have saved their money for the purpose of paying for their education.

A student is classified as an independent student if he or she is:

- 24 years of age or older
- A graduate or professional student
- Married
- A student with legal dependents other than a spouse
- A veteran of U.S. Armed Forces
- An active duty member of the U.S. armed forces (not for training purposes)
- An orphan, ward of court or in foster care at any time age 13 or older
- In legal guardianship or emancipated minor status
- Determined to be an unaccompanied homeless youth anytime within the past year, or
- Classified by a financial aid administrator as independent because of unusual circumstances.

Assets used to calculate the EFC include real estate other than the family residence, investments, family-owned business with more than 100 employees, a farm that the family does not live on, current cash, savings, and checking accounts, and education IRA or higher education savings plans and investments.

Assets not used in the EFC calculation include the value of IRAs and other retirement investments, home equity (the difference between home value and home debt), farm equity for a farm on which the family lives (the difference between the value of the farm and the debt against the farm), family-owned business with fewer than 100 employees, and cash value of life insurance policies.

Available Income

To determine the amount of income available for educational purposes, both parents and students are given "offsets" against income. Offsets include taxes (federal, state, local, FICA), employment expenses,

and an income protection allowance. For parents and independent students with dependents, the income protection allowance can range from approximately \$17,000 to \$53,000, based on family size and number of family members enrolled in college.

After subtracting the offsets from total income, the remaining income is called *available income*. For parents and independent students with dependents, the available assets are added to the available income to arrive at the adjusted available income (AAI). A portion of this amount is multiplied by 22 to 47 percent (plus an additional predetermined assessment) to arrive at the total contribution. The higher the income, the higher the percentage used. If more than one child attends college, the total contribution is divided by the number in college.

Dependent students and independent students without dependents are expected to contribute 50 percent of their available income and receive a more limited income protection allowance:

- \$6,310 for dependent students
- \$9,810 for single independent students
- \$9,810 for married independent students with both enrolled
- \$15,720 for married independent students with one enrolled

Income used to calculate the EFC includes adjusted gross income, if tax filers, or total wages, non-taxable income, contributions to tax-deferred pension and savings plans, IRA deductions, child support received, untaxed portions of retirement distributions and other items.

Income not included in the calculation of the EFC includes TANF, untaxed Social Security benefits or earned income credits, food stamps or subsidized housing, student financial aid awards, including need-based work study earnings, federal education tax credits, and child support paid to another household.

Minnesota Modifications to the EFC, PC and SC

Minnesota uses the definitions and rates in the federal need analysis, but modifies the dollar amount results. For Fiscal Years 2014-2015, Minnesota enacted the following reductions:

- For dependent students, the AFR is the PC x 0.96
- For independent students with dependents other than a spouse, the AFR is the SC x 0.86
- For independent students without dependents other than a spouse, the AFR is the SC x 0.50

The Minnesota Legislature established these lower percentages as the EFC for families came to be viewed as too high. Comparisons of the federal PC and SC to the Minnesota AFR for Fiscal Year 2014 State Grant applicants is provided in the following table.

Average Family Contributions (EFC & AFR) by Family Type: 2014 State Grant Applicants

Family Adjusted Gross	Dependent		Independent, Married with Dependents		Independent, Not Married with Dependents		Independent, Married without Dependents		Independent, Not Married without Dependents	
Income	Federal PC	MN AFR	Federal SC	MN AFR	Federal SC	MN AFR	Federal SC	MN AFR*	Federal SC	MN AFR*
\$10,000	\$0	\$0	\$0	\$0	\$0	\$0	\$0	\$0	\$0	\$0
\$20,000	\$0	\$0	\$0	\$0	\$0	\$0	\$700	\$350	\$3,300	\$1,650
\$30,000	\$0	\$0	\$0	\$0	\$0	\$0	\$3,800	\$1,900	\$7,000	\$3,500
\$40,000	\$1,600	\$1,500	\$0	\$0	\$800	\$688	\$7,100	\$3,550	\$10,800	\$5,400
\$50,000	\$3,100	\$3,000	\$1,200	\$1,032	\$2,400	\$2,064	\$10,800	\$5,400	\$14,400	\$7,200
\$60,000	\$5,000	\$4,800	\$2,600	\$2,236	\$3,500	\$3,010	\$14,300	\$7,150	\$18,500	\$9,250
\$70,000	\$7,100	\$6,800	\$4,500	\$3,870	\$6,400	\$5,504	\$18,400	\$9,200	\$22,200	\$11,100
\$80,000	\$10,100	\$9,700	\$6,900	\$5,934	\$9,500	\$8,170	\$22,700	\$11,350	\$27,000	\$13,500
\$90,000	\$13,400	\$12,900	\$9,900	\$8,514	\$11,700	\$10,062	\$26,000	\$13,000	\$32,400	\$16,200
\$100,000	\$16,700	\$16,000	\$13,300	\$11,438	\$14,800	\$12,728	\$30,400	\$15,200	\$40,000	\$20,000

* Modifier of 0.50 used.

Appendix C: Data by Institution

System Attended	Institution	Applicants Eligible for State Grants	State Grant Recipients	SG Recipients benefitting from the Part-Time Pilot	Total Funds from the Part-Time Pilot	Average Annual Award from the Part- Time Pilot	% of Applicants benefitting from the Part- Time Pilot	% of Recipients benefitting from the Part- Time Pilot
MnSCU	Alexandria Technical College	1,497	883	267	\$96,041	\$360	18%	30%
Colleges	Anoka Technical College	1,567	1,042	420	\$177,561	\$423	27%	40%
	Anoka-Ramsey Community College	5,450	2,897	1,613	\$720,781	\$447	30%	56%
	Central Lakes College	2,207	1,491	519	\$172,005	\$331	24%	35%
	Century College	6,540	4,168	1,790	\$847,722	\$474	27%	43%
	Dakota County Technical College	1,859	1,109	506	\$206,408	\$408	27%	46%
	Fond du Lac Tribal & Community College	679	395	141	\$44,321	\$314	21%	36%
	Hennepin Technical College	4,102	2,278	1,004	\$486,207	\$484	24%	44%
	Hibbing Community College	1,049	662	179	\$59,659	\$333	17%	27%
	Inver Hills Community College	3,661	2,166	1,155	\$548,729	\$475	32%	53%
	Itasca Community College	896	572	174	\$52,717	\$303	19%	30%
	Lake Superior College	2,751	1,508	720	\$274,429	\$381	26%	48%
	Mesabi Range Community and Technical College	767	467	117	\$28,629	\$245	15%	25%
	Minneapolis Community and Technical College	7,078	4,299	1,663	\$792,734	\$477	23%	39%
	Minnesota State College-Southeast	1,099	757	299	\$124,744	\$417	27%	39%
	Minnesota State Community and Technical College	2,863	1,512	628	\$253,215	\$403	22%	42%
	Minnesota West Community and Technical College	1,476	1,034	362	\$140,769	\$389	25%	35%
	Normandale Community College	5,912	3,708	1,795	\$852,577	\$475	30%	48%
	North Hennepin Community College	5,198	3,256	1,527	\$740,798	\$485	29%	47%
	Northland Community and Technical College	1,248	687	280	\$106,841	\$382	22%	41%
	Northwest Technical College	714	407	148	\$57,190	\$386	21%	36%
	Pine Technical College	645	382	170	\$72,768	\$428	26%	45%
	Rainy River Community College	144	92	24	\$5,494	\$229	17%	26%
	Ridgewater College	2,669	1,825	732	\$280,772	\$384	27%	40%
	Riverland Community College	1,779	1,179	418	\$175,798	\$421	23%	35%
	Rochester Community and Technical College	3,949	2,529	1,143	\$504,508	\$441	29%	45%
	South Central Technical College	2,563	1,724	742	\$287,928	\$388	29%	43%
	St. Cloud Technical College	3,825	2,126	991	\$402,596	\$406	26%	47%
	St. Paul College	4,714	3,008	839	\$361,848	\$431	18%	28%
	Vermilion Community College	366	203	53	\$11,491	\$217	14%	26%
	Total	79,267	48,366	20,419	\$8,887,277	\$435	26%	42%

System Attended	Institution	Applicants Eligible for State Grants	State Grant Recipients	Recipients benefitting from the Part-Time Pilot	Total funds from the Part-Time Pilot	Average Annual Award from the Part- Time Pilot	% of Applicants benefitting from the Part- Time Pilot	% of Recipients benefitting from the Part- Time Pilot
MnSCU	Bemidji State University	2,643	1,683	730	\$289,785	\$397	28%	43%
Universities	Metropolitan State University	3,137	2,431	1,139	\$656,453	\$576	36%	47%
	Minnesota State University Mankato	6,929	3,781	1,530	\$541,572	\$354	22%	40%
	Minnesota State University Moorhead	2,446	1,440	611	\$216,844	\$355	25%	42%
	Southwest Minnesota State University	1,332	872	307	\$114,992	\$375	23%	35%
	St. Cloud State University	6,728	4,271	1,963	\$796,666	\$406	29%	46%
	Winona State University	3,684	1,840	811	\$318,570	\$393	22%	44%
	Total	26,899	16,318	7,091	\$2,934,883	\$414	26%	43%
MnSCU	Total	106,166	64,684	27,510	\$11,822,160	\$430	26%	43%

Appendix D: Annual Awards 2013-2014 - Data by Family Type, Income and Credit Level

MNSCU State Colleges

Number of Students Receiving the Part-Time Pilot Funds: All Terms (annual total)

Number of Students	1100011111	tile i ait	111110 1 110	t i alias.	AII 1 C 11113	\armaar \	otary
Dependent Students	1-5 credits	6-11	12-17	18-23	24-29	30+	All
Less Than \$10,000	1	5	3	4	7	0	20
\$10,000 to \$19,999	1	11	10	7	18	4	51
\$20,000 to \$29,999	15	108	116	104	196	45	584
\$30,000 to \$39,999	38	315	390	354	595	151	1843
\$40,000 to \$49,999	46	356	433	388	670	153	2046
\$50,000 to \$59,999	43	280	390	368	645	157	1883
\$60,000 to \$69,999	35	238	320	299	521	128	1541
\$70,000 to \$79,999	18	115	184	144	273	71	805
\$80,000 or More	19	114	117	115	215	48	628
Total	216	1542	1963	1783	3140	757	9401
Independent Students	1-5						
with Children	credits	6-11	12-17	18-23	24-29	30+	All
Less Than \$10,000	0	0	0	0	1	0	1
\$10,000 to \$19,999	0	0	1	1	2	2	6
\$20,000 to \$29,999	3	12	17	15	7	2	56
\$30,000 to \$39,999	15	80	119	69	43	12	338
\$40,000 to \$49,999	12	119	166	93	103	25	518
\$50,000 to \$59,999	27	173	212	180	132	36	760
\$60,000 to \$69,999	22	144	232	137	110	39	684
\$70,000 to \$79,999	25	119	166	98	68	24	500
\$80,000 or More	17	105	135	67	55	20	399
Total	121	752	1048	660	521	160	3262
Independent Students	1-5	6-11	12-17	18-23	24-29	30+	All
No Children	credits	0-11	12-17	10-23	24-23	301	All
Less Than \$10,000	4	36	36	22	35	7	140
\$10,000 to \$19,999	99	619	712	542	659	135	2766
\$20,000 to \$29,999	107	626	811	503	478	164	2689
\$30,000 to \$39,999	65	368	474	264	205	83	1459
\$40,000 to \$49,999	18	115	134	89	80	31	467
\$50,000 to \$59,999	5	35	53	25	26	8	152
\$60,000 to \$69,999	1	10	17	8	9	0	45
\$70,000 to \$79,999	2	8	12	4	3	1	30
\$80,000 or More	0	1	4	2	1	0	8
Total	301	1818	2253	1459	1496	429	7756
	1-5						
Total	credits	6-11	12-17	18-23	24-29	30+	All
Less Than \$10,000	5	41	39	26	43	7	161
\$10,000 to \$19,999	100	630	723	550	679	141	2823
\$20,000 to \$29,999	125	746	944	622	681	211	3329
\$30,000 to \$39,999	118	763	983	687	843	246	3640
\$40,000 to \$49,999	76	590	733	570	853	209	3031
\$50,000 to \$59,999	75	488	655	573	803	201	2795
\$60,000 to \$69,999	58	392	569	444	640	167	2270
\$70,000 to \$79,999	45	242	362	246	344	96	1335
Ψ. 0,000 το Ψ. 5,555							
\$80,000 or More	36	220	256	184	271	68	1035

Average Part-Time Pilot Grant MNSCU State Colleges: All Terms (annual total)

Average Fait Time			otate con		ciiis (aii	maar tota	· <u>/</u>
Dependent Students	1-5 credits	6-11	12-17	18-23	24-29	30+	All
Less Than \$10,000	\$247	\$226	\$52	\$418	\$240		\$244
\$10,000 to \$19,999	\$267	\$252	\$209	\$601	\$248	\$222	\$288
\$20,000 to \$29,999	\$246	\$164	\$130	\$202	\$102	\$260	\$153
\$30,000 to \$39,999	\$283	\$243	\$268	\$319	\$164	\$291	\$242
\$40,000 to \$49,999	\$280	\$334	\$380	\$496	\$273	\$386	\$357
\$50,000 to \$59,999	\$289	\$384	\$434	\$635	\$408	\$455	\$455
\$60,000 to \$69,999	\$269	\$366	\$455	\$607	\$407	\$457	\$451
\$70,000 to \$79,999	\$343	\$385	\$483	\$692	\$460	\$516	\$498
\$80,000 or More	\$236	\$335	\$402	\$594	\$458	\$523	\$449
Total	\$279	\$320	\$375	\$514	\$320	\$406	\$374
Independent Students	1-5						
with Children	credits	6-11	12-17	18-23	24-29	30+	All
Less Than \$10,000	\$0	\$0	\$0	\$0	\$287	\$0	\$287
\$10,000 to \$19,999	\$0	\$0	\$605	\$113	\$394	\$0	\$367
\$20,000 to \$29,999	\$193	\$139	\$178	\$139	\$133	\$230	\$156
\$30,000 to \$39,999	\$122	\$115	\$168	\$199	\$87	\$134	\$148
\$40,000 to \$49,999	\$175	\$183	\$243	\$271	\$160	\$217	\$215
\$50,000 to \$59,999	\$192	\$253	\$324	\$381	\$259	\$252	\$302
\$60,000 to \$69,999	\$243	\$317	\$465	\$529	\$367	\$399	\$420
\$70,000 to \$79,999	\$258	\$364	\$585	\$706	\$454	\$567	\$521
\$80,000 or More	\$254	\$348	\$554	\$660	\$501	\$605	\$500
Total	\$213	\$268	\$394	\$448	\$298	\$366	\$352
Independent Students	1-5	6-11	12-17	18-23	24-29	30+	All
No Children	credits	0-11	12-17	10-23	24-23	301	All
Less Than \$10,000	\$273	\$257	\$333	\$310	\$184	\$340	\$271
\$10,000 to \$19,999	\$237	\$247	\$323	\$339	\$166	\$340	\$270
\$20,000 to \$29,999	\$458	\$646	\$906	\$895	\$483	\$726	\$739
\$30,000 to \$39,999	\$311	\$553	\$831	\$996	\$594	\$720	\$728
\$40,000 to \$49,999	\$197	\$428	\$510	\$835	\$522	\$553	\$544
\$50,000 to \$59,999	\$227	\$414	\$637	\$817	\$418	\$688	\$567
\$60,000 to \$69,999	\$219	\$455	\$817	\$749	\$724	\$0	\$693
\$70,000 to \$79,999	\$92	\$307	\$365	\$642	\$444	\$475	\$380
\$80,000 or More	\$0	\$79	\$84	\$221	\$687	\$0	\$193
Total	\$328	\$462	\$662	\$690	\$354	\$584	\$544
	1-5	6.44	40.47	40.00	24.22	20.	
Total	credits	6-11	12-17	18-23	24-29	30+	All
Less Than \$10,000	\$267	\$254	\$312	\$326	\$196	\$340	\$268
\$10,000 to \$19,999	\$238	\$247	\$322	\$342	\$169	\$337	\$270
\$20,000 to \$29,999	\$426	\$568	\$798	\$761	\$370	\$622	\$627
\$30,000 to \$39,999	\$278	\$379	\$527	\$567	\$264	\$428	\$428
\$40,000 to \$49,999	\$243	\$322	\$373	\$512	\$282	\$390	\$362
\$50,000 to \$59,999		\$339	\$415	\$563	\$384	\$428	\$420
) \$25U	7555				-	
\$60,000 to \$69,999	\$250 \$259			\$585	\$405	\$443	\$446
	\$259	\$350	\$470	\$585 \$697	\$405 \$458	\$443 \$528	\$446 \$504
\$60,000 to \$69,999				\$585 \$697 \$614	\$405 \$458 \$468	\$443 \$528 \$548	\$446 \$504 \$467

Total Funds Part-Time Pilot Grant MNSCU State Colleges: All Terms (annual total)

Total Lulius Fait-IIII	ic i not Grant	WINSCO	State Coi	icges. All	i Ci ilis (a	illiaai tt	raij
Dependent Students	1-5 credits	6-11	12-17	18-23	24-29	30+	All
Less Than \$10,000	\$247	\$1,132	\$157	\$1,671	\$1,682	\$0	\$4,889
\$10,000 to \$19,999	\$267	\$2,775	\$2,092	\$4,210	\$4,457	\$890	\$14,689
\$20,000 to \$29,999	\$3,695	\$17,708	\$15,129	\$21,044	\$19,913	\$11,713	\$89,203
\$30,000 to \$39,999	\$10,768	\$76,512	\$104,376	\$113,040	\$97,534	\$43,917	\$446,147
\$40,000 to \$49,999	\$12,862	\$119,006	\$164,424	\$192,553	\$182,605	\$59,021	\$730,471
\$50,000 to \$59,999	\$12,410	\$107,390	\$169,191	\$233,849	\$263,221	\$71,398	\$857,458
\$60,000 to \$69,999	\$9,429	\$87,137	\$145,503	\$181,450	\$212,238	\$58,496	\$694,252
\$70,000 to \$79,999	\$6,170	\$44,270	\$88,813	\$99,677	\$125,512	\$36,610	\$401,051
\$80,000 or More	\$4,475	\$38,227	\$47,087	\$68,357	\$98,556	\$25,127	\$281,829
Total	\$60,322	\$494,157	\$736,771	\$915,851	\$1,005,717	\$307,172	\$3,519,989
	2%	14%	21%	26%	29%	9%	100%
Independent Students							
	1-5 credits	6-11	12-17	18-23	24-29	30+	All
with Children							
Less Than \$10,000	\$0	\$0	\$0	\$0	\$287	\$0	\$287
\$10,000 to \$19,999	\$0	\$0	\$605	\$113	\$788	\$697	\$2,203
\$20,000 to \$29,999	\$578	\$1,673	\$3,021	\$2,091	\$932	\$461	\$8,755
\$30,000 to \$39,999	\$1,832	\$9,189	\$20,013	\$13,746	\$3,742	\$1,607	\$50,130
\$40,000 to \$49,999	\$2,100	\$21,720	\$40,402	\$25,208	\$16,491	\$5,422	\$111,344
\$50,000 to \$59,999	\$5,173	\$43,798	\$68,653	\$68,536	\$34,193	\$9,076	\$229,429
\$60,000 to \$69,999	\$5,355	\$45,608	\$107,971	\$72,457	\$40,338	\$15,561	\$287,291
\$70,000 to \$79,999	\$6,442	\$43,328	\$97,083	\$69,150	\$30,840	\$13,598	\$260,440
\$80,000 or More	\$4,322	\$36,515	\$74,746	\$44,192	\$27,581	\$12,107	\$199,463
Total	\$25,802	\$201,831	\$412,493	\$295,494	\$155,192	\$58,529	\$1,149,341
	2%	18%	36%	26%	14%	5%	100%
Independent Students	1-5 credits	6-11	12-17	18-23	24-29	30+	All
No Children	1-5 credits	0-11	12-17	10-23	24-23	30+	All
Less Than \$10,000	\$1,090	\$9,263	\$11,994	\$6,817	\$6,447	\$2,379	\$37,991
\$10,000 to \$19,999	\$23,486	\$153,021	\$230,328	\$183,597	\$109,246	\$45,938	\$745,616
\$20,000 to \$29,999	\$48,985	\$404,101	\$734,903	\$450,047	\$231,060	\$119,125	\$1,988,221
\$30,000 to \$39,999	\$20,204	\$203,336	\$393,720	\$262,837	\$121,681	\$59,773	\$1,061,550
\$40,000 to \$49,999	\$3,542	\$49,166	\$68,296	\$74,357	\$41,741	\$17,145	\$254,247
\$50,000 to \$59,999	\$1,133	\$14,488	\$33,774	\$20,437	\$10,880	\$5,503	\$86,214
\$60,000 to \$69,999	\$219	\$4,552	\$13,881	\$5,995	\$6,517	\$0	\$31,165
\$70,000 to \$79,999	\$183	\$2,456	\$4,384	\$2,568	\$1,333	\$475	\$11,399
\$80,000 or More	\$0	\$79	\$335	\$442	\$687	\$0	\$1,543
Total						\$250,338	\$4,217,947
	\$98,842	\$840,462	\$1,491,615	\$1,007,098	\$529,592	3230,330	77,C1/,J7/
	\$98,842 2%	\$840,462 20%	\$1,491,615 35%	\$1,007,098 24%	\$529,592 13%		
Total	2%	20%	35%	24%	13%	6%	100%
Total	2% 1-5 credits	20% 6-11	35% 12-17	24% 18-23	13% 24-29	6% 30 +	100% All
Less Than \$10,000	2% 1-5 credits \$1,337	20% 6-11 \$10,395	35% 12-17 \$12,151	24% 18-23 \$8,489	13% 24-29 \$8,416	30+ \$2,379	100% All \$43,167
Less Than \$10,000 \$10,000 to \$19,999	2% 1-5 credits \$1,337 \$23,753	20% 6-11 \$10,395 \$155,796	35% 12-17 \$12,151 \$233,025	24% 18-23 \$8,489 \$187,919	13% 24-29 \$8,416 \$114,491	6% 30+ \$2,379 \$47,525	100% All \$43,167 \$762,509
Less Than \$10,000 \$10,000 to \$19,999 \$20,000 to \$29,999	2% 1-5 credits \$1,337 \$23,753 \$53,257	20% 6-11 \$10,395 \$155,796 \$423,481	35% 12-17 \$12,151 \$233,025 \$753,054	24% 18-23 \$8,489 \$187,919 \$473,182	13% 24-29 \$8,416 \$114,491 \$251,906	6% 30+ \$2,379 \$47,525 \$131,299	100% All \$43,167 \$762,509 \$2,086,179
Less Than \$10,000 \$10,000 to \$19,999 \$20,000 to \$29,999 \$30,000 to \$39,999	2% 1-5 credits \$1,337 \$23,753 \$53,257 \$32,804	20% 6-11 \$10,395 \$155,796 \$423,481 \$289,037	35% 12-17 \$12,151 \$233,025 \$753,054 \$518,109	24% 18-23 \$8,489 \$187,919 \$473,182 \$389,623	13% 24-29 \$8,416 \$114,491 \$251,906 \$222,957	6% 30+ \$2,379 \$47,525 \$131,299 \$105,297	100% All \$43,167 \$762,509 \$2,086,179 \$1,557,827
Less Than \$10,000 \$10,000 to \$19,999 \$20,000 to \$29,999 \$30,000 to \$39,999 \$40,000 to \$49,999	2% 1-5 credits \$1,337 \$23,753 \$53,257 \$32,804 \$18,504	20% 6-11 \$10,395 \$155,796 \$423,481 \$289,037 \$189,893	35% 12-17 \$12,151 \$233,025 \$753,054 \$518,109 \$273,121	24% 18-23 \$8,489 \$187,919 \$473,182 \$389,623 \$292,119	13% 24-29 \$8,416 \$114,491 \$251,906 \$222,957 \$240,837	6% 30+ \$2,379 \$47,525 \$131,299 \$105,297 \$81,588	100% All \$43,167 \$762,509 \$2,086,179 \$1,557,827 \$1,096,062
Less Than \$10,000 \$10,000 to \$19,999 \$20,000 to \$29,999 \$30,000 to \$39,999 \$40,000 to \$49,999 \$50,000 to \$59,999	2% 1-5 credits \$1,337 \$23,753 \$53,257 \$32,804 \$18,504 \$18,717	20% 6-11 \$10,395 \$155,796 \$423,481 \$289,037 \$189,893 \$165,676	35% 12-17 \$12,151 \$233,025 \$753,054 \$518,109 \$273,121 \$271,617	24% 18-23 \$8,489 \$187,919 \$473,182 \$389,623 \$292,119 \$322,822	13% 24-29 \$8,416 \$114,491 \$251,906 \$222,957 \$240,837 \$308,294	6% 30+ \$2,379 \$47,525 \$131,299 \$105,297 \$81,588 \$85,977	\$43,167 \$762,509 \$2,086,179 \$1,557,827 \$1,096,062 \$1,173,102
Less Than \$10,000 \$10,000 to \$19,999 \$20,000 to \$29,999 \$30,000 to \$39,999 \$40,000 to \$49,999 \$50,000 to \$59,999 \$60,000 to \$69,999	2% 1-5 credits \$1,337 \$23,753 \$53,257 \$32,804 \$18,504 \$18,717 \$15,003	20% 6-11 \$10,395 \$155,796 \$423,481 \$289,037 \$189,893 \$165,676 \$137,297	35% 12-17 \$12,151 \$233,025 \$753,054 \$518,109 \$273,121 \$271,617 \$267,355	24% 18-23 \$8,489 \$187,919 \$473,182 \$389,623 \$292,119 \$322,822 \$259,902	13% 24-29 \$8,416 \$114,491 \$251,906 \$222,957 \$240,837 \$308,294 \$259,093	6% 30+ \$2,379 \$47,525 \$131,299 \$105,297 \$81,588 \$85,977 \$74,057	100% All \$43,167 \$762,509 \$2,086,179 \$1,557,827 \$1,096,062 \$1,173,102 \$1,012,707
Less Than \$10,000 \$10,000 to \$19,999 \$20,000 to \$29,999 \$30,000 to \$39,999 \$40,000 to \$49,999 \$50,000 to \$59,999 \$60,000 to \$69,999 \$70,000 to \$79,999	2% 1-5 credits \$1,337 \$23,753 \$53,257 \$32,804 \$18,504 \$18,717 \$15,003 \$12,795	20% 6-11 \$10,395 \$155,796 \$423,481 \$289,037 \$189,893 \$165,676 \$137,297 \$90,054	35% 12-17 \$12,151 \$233,025 \$753,054 \$518,109 \$273,121 \$271,617 \$267,355 \$190,280	24% 18-23 \$8,489 \$187,919 \$473,182 \$389,623 \$292,119 \$322,822 \$259,902 \$171,395	13% 24-29 \$8,416 \$114,491 \$251,906 \$222,957 \$240,837 \$308,294 \$259,093 \$157,684	6% 30+ \$2,379 \$47,525 \$131,299 \$105,297 \$81,588 \$85,977 \$74,057 \$50,683	100% All \$43,167 \$762,509 \$2,086,179 \$1,557,827 \$1,096,062 \$1,173,102 \$1,012,707 \$672,890
Less Than \$10,000 \$10,000 to \$19,999 \$20,000 to \$29,999 \$30,000 to \$39,999 \$40,000 to \$49,999 \$50,000 to \$59,999 \$60,000 to \$69,999	2% 1-5 credits \$1,337 \$23,753 \$53,257 \$32,804 \$18,504 \$18,717 \$15,003	20% 6-11 \$10,395 \$155,796 \$423,481 \$289,037 \$189,893 \$165,676 \$137,297	35% 12-17 \$12,151 \$233,025 \$753,054 \$518,109 \$273,121 \$271,617 \$267,355	24% 18-23 \$8,489 \$187,919 \$473,182 \$389,623 \$292,119 \$322,822 \$259,902	13% 24-29 \$8,416 \$114,491 \$251,906 \$222,957 \$240,837 \$308,294 \$259,093	6% 30+ \$2,379 \$47,525 \$131,299 \$105,297 \$81,588 \$85,977 \$74,057	\$43,167 \$762,509 \$2,086,179 \$1,557,827 \$1,096,062 \$1,173,102 \$1,012,707

MNSCU State Universities

Number of Students Receiving the Part-Time Pilot Funds: All Terms (annual total)

Dependent Students	1-5 credits	6-11	12-17	18-23	24-29	30+	All
Less Than \$10,000	0	0	3	0	8	1	12
\$10,000 to \$19,999	0	0	2	1	12	5	20
\$20,000 to \$29,999	0	7	37	21	172	45	282
\$30,000 to \$39,999	2	27	73	57	495	143	797
\$40,000 to \$49,999	7	28	98	62	493	199	887
\$50,000 to \$59,999	4	22	114	58	546	193	937
\$60,000 to \$69,999	4	29	102	59	520	172	886
\$70,000 to \$79,999	5	17	71	39	378	107	617
\$80,000 or More	3	19	74	53	399	99	647
Total	25	149	574	350	3023	964	5085
Independent Students with Children	1-5 credits	6-11	12-17	18-23	24-29	30+	All
Less Than \$10,000	0	0	0	1	0	0	1
\$10,000 to \$19,999	0	1	0	0	0	0	1
\$20,000 to \$29,999	1	0	0	2	1	0	4
\$30,000 to \$39,999	5	11	13	11	9	4	53
\$40,000 to \$49,999	3	19	34	20	20	5	101
\$50,000 to \$59,999	5	27	34	26	11	6	109
\$60,000 to \$69,999	7	17	27	19	21	8	99
\$70,000 to \$79,999	4	17	28	19	11	6	85
\$80,000 or More	4	14	23	13	12	3	69
Total	29	106	159	111	85	32	522
Independent Students	1-5			10.00			
No Children	credits	6-11	12-17	18-23	24-29	30+	All
Less Than \$10,000	0	0	5	8	14	3	30
\$10,000 to \$19,999	7	53	126	79	222	58	545
\$20,000 to \$29,999	9	65	115	85	118	40	432
\$30,000 to \$39,999	18	50	68	50	53	26	265
\$40,000 to \$49,999	3	33	34	24	47	7	148
\$50,000 to \$59,999	1	6	16	9	13	0	45
\$60,000 to \$69,999	0	3	4	1	3	0	11
\$70,000 to \$79,999	0	2	3	1	1	0	7
\$80,000 or More	0	1	0	0	0	0	1
Total	38	213	317	257	471	134	1484

Total	1-5 credits	6-11	12-17	18-23	24-29	30+	All
Less Than \$10,000	0	0	8	9	22	4	43
\$10,000 to \$19,999	7	54	128	80	234	63	566
\$20,000 to \$29,999	10	72	152	108	291	85	718
\$30,000 to \$39,999	25	88	154	118	557	173	1115
\$40,000 to \$49,999	13	80	166	106	560	211	1136
\$50,000 to \$59,999	10	55	164	93	570	199	1091
\$60,000 to \$69,999	11	49	133	79	544	180	996
\$70,000 to \$79,999	9	36	102	59	390	113	709
\$80,000 or More	7	34	97	66	411	102	717
Total	92	468	1050	718	3579	1130	7091

Average Part-Time Pilot Grant MNSCU State Universities: All Terms (annual total)

Dependent Students	1-5 credits	6-11	12-17	18-23	24-29	30+	All
Less Than \$10,000	\$0	\$0	\$697	\$0	\$224	\$240	\$344
\$10,000 to \$19,999	\$0	\$0	\$568	\$75	\$157	\$272	\$223
\$20,000 to \$29,999	\$0	\$226	\$98	\$363	\$109	\$167	\$139
\$30,000 to \$39,999	\$530	\$239	\$129	\$373	\$142	\$338	\$197
\$40,000 to \$49,999	\$323	\$390	\$265	\$656	\$246	\$467	\$332
\$50,000 to \$59,999	\$434	\$526	\$381	\$740	\$345	\$571	\$425
\$60,000 to \$69,999	\$308	\$467	\$370	\$750	\$397	\$570	\$453
\$70,000 to \$79,999	\$381	\$546	\$419	\$798	\$433	\$619	\$489
\$80,000 or More	\$195	\$460	\$379	\$613	\$463	\$531	\$474
Total	\$351	\$417	\$316	\$630	\$317	\$495	\$375
Independent Students with Children	1-5 credits	6-11	12-17	18-23	24-29	30+	All
Less Than \$10,000	\$0	\$0	\$0	\$356	\$0	\$0	\$356
\$10,000 to \$19,999	\$0 \$0	\$457	\$0	\$0	\$0	\$0 \$0	\$457
\$20,000 to \$29,999	\$269	\$0	\$0	\$178	\$677	\$0	\$325
\$30,000 to \$39,999	\$138	\$150	\$198	\$277	\$36	\$140	\$167
\$40,000 to \$49,999	\$185	\$305	\$412	\$277	\$245	\$322	\$310
\$50,000 to \$59,999	\$237	\$399	\$464	\$509	\$309	\$357	\$426
\$60,000 to \$69,999	\$317	\$408	\$711	\$693	\$467	\$598	\$567
\$70,000 to \$79,999	\$235	\$593	\$800	\$1,118	\$583	\$310	\$741
\$80,000 or More	\$148	\$480	\$895	\$1,048	\$842	\$1,061	\$794
Total	\$223	\$400	\$594	\$626	\$419	\$442	\$503
Independent Students	1-5	ψ.00	V 33.	7020	Ų 123	4.12	Ţ303
No Children	credits	6-11	12-17	18-23	24-29	30+	All
Less Than \$10,000	\$0	\$0	\$324	\$296	\$88	\$208	\$195
\$10,000 to \$19,999	\$771	\$206	\$230	\$307	\$124	\$299	\$205
\$20,000 to \$29,999	\$744	\$686	\$853	\$818	\$385	\$629	\$667
\$30,000 to \$39,999	\$18	\$696	\$1,004	\$989	\$714	\$1,061	\$848
\$40,000 to \$49,999	\$158	\$460	\$675	\$1,035	\$580	\$712	\$646
\$50,000 to \$59,999	\$0	\$521	\$669	\$854	\$509	\$0	\$636
\$60,000 to \$69,999	\$0	\$305	\$986	\$1,294	\$248	\$0	\$627
\$70,000 to \$79,999	\$0	\$181	\$638	\$724	\$394	\$0	\$485
\$80,000 or More	\$0	\$376	\$0	\$0	\$0	\$0	\$376
Total	\$413	\$518	\$746	\$701	\$312	\$565	\$516

Total	1-5 credits	6-11	12-17	18-23	24-29	30+	All
Less Than \$10,000			\$464	\$302	\$138	\$216	\$240
\$10,000 to \$19,999	\$771	\$210	\$236	\$304	\$125	\$297	\$206
\$20,000 to \$29,999	\$696	\$642	\$669	\$718	\$223	\$384	\$458
\$30,000 to \$39,999	\$83	\$487	\$521	\$625	\$194	\$442	\$350
\$40,000 to \$49,999	\$253	\$399	\$379	\$660	\$274	\$472	\$371
\$50,000 to \$59,999	\$292	\$463	\$427	\$686	\$348	\$565	\$434
\$60,000 to \$69,999	\$314	\$437	\$458	\$743	\$399	\$571	\$466
\$70,000 to \$79,999	\$316	\$548	\$530	\$900	\$437	\$603	\$519
\$80,000 or More	\$168	\$466	\$501	\$698	\$474	\$546	\$505
Total	\$336	\$459	\$488	\$655	\$318	\$502	\$414

Total Funds Part-Time Pilot Grant MNSCU State Universities: All Terms (annual total)

	1-5						
Dependent Students	credits	6-11	12-17	18-23	24-29	30+	All
Less Than \$10,000	\$0	\$0	\$2,090	\$0	\$1,792	\$240	\$4,122
\$10,000 to \$19,999	\$0	\$0	\$1,136	\$75	\$1,887	\$1,361	\$4,460
\$20,000 to \$29,999	\$0	\$1,579	\$3,627	\$7,624	\$18,718	\$7,530	\$39,078
\$30,000 to \$39,999	\$1,060	\$6,451	\$9,435	\$21,243	\$70,139	\$48,302	\$156,630
\$40,000 to \$49,999	\$2,262	\$10,918	\$25,959	\$40,677	\$121,448	\$92,920	\$294,184
\$50,000 to \$59,999	\$1,734	\$11,565	\$43,475	\$42,931	\$188,487	\$110,290	\$398,483
\$60,000 to \$69,999	\$1,232	\$13,551	\$37,703	\$44,233	\$206,424	\$98,006	\$401,148
\$70,000 to \$79,999	\$1,907	\$9,288	\$29,714	\$31,108	\$163,610	\$66,279	\$301,905
\$80,000 or More	\$585	\$8,744	\$28,029	\$32,465	\$184,541	\$52,549	\$306,912
Total	\$8,780	\$62,096	\$181,169	\$220,356	\$957,046	\$477,477	\$1,906,923
	0%	3%	10%	12%	50%	25%	100%
Independent Students	1-5	C 11	42.47	40.22	24.20	20.	A.II
with Children	credits	6-11	12-17	18-23	24-29	30+	All
Less Than \$10,000	\$0	\$0	\$0	\$356	\$0	\$0	\$356
\$10,000 to \$19,999	\$0	\$457	\$0	\$0	\$0	\$0	\$457
\$20,000 to \$29,999	\$269	\$0	\$0	\$355	\$677	\$0	\$1,301
\$30,000 to \$39,999	\$692	\$1,649	\$2,573	\$3,044	\$328	\$561	\$8,847
\$40,000 to \$49,999	\$556	\$5,803	\$13,998	\$4,426	\$4,898	\$1,611	\$31,292
\$50,000 to \$59,999	\$1,185	\$10,773	\$15,763	\$13,228	\$3,397	\$2,140	\$46,487
\$60,000 to \$69,999	\$2,222	\$6,942	\$19,199	\$13,171	\$9,807	\$4,787	\$56,128
\$70,000 to \$79,999	\$939	\$10,082	\$22,410	\$21,248	\$6,414	\$1,861	\$62,954
\$80,000 or More	\$592	\$6,715	\$20,581	\$13,622	\$10,100	\$3,184	\$54,793
Total	\$6,455	\$42,420	\$94,524	\$69,451	\$35,621	\$14,144	\$262,614
	2%	16%	36%	26%	14%	5%	100%
Independent Students	1-5	6-11	12-17	18-23	24-29	30+	All
No Children	credits	0-11	12-17	10-25	24-23	30+	All
Less Than \$10,000	\$2,795	\$0	\$1,621	\$2,365	\$1,239	\$625	\$5,850
\$10,000 to \$19,999	\$5,395	\$10,896	\$29,015	\$24,276	\$27,437	\$17,368	\$111,787
\$20,000 to \$29,999	\$6,695	\$44,617	\$98,098	\$69,542	\$45,443	\$25,149	\$288,245
\$30,000 to \$39,999	\$330	\$34,781	\$68,259	\$49,448	\$37,848	\$27,592	\$224,623
\$40,000 to \$49,999	\$474	\$15,184	\$22,949	\$24,850	\$27,269	\$4,981	\$95,563
\$50,000 to \$59,999	\$0	\$3,128	\$10,711	\$7,685	\$6,613	\$0	\$28,611
\$60,000 to \$69,999	\$0	\$914	\$3,946	\$1,294	\$745	\$0	\$6,898
\$70,000 to \$79,999	\$0	\$362	\$1,914	\$724	\$394	\$0	\$3,394
\$80,000 or More	\$0	\$376	\$0	\$0	\$0	\$0	\$376
Total	\$15,689	\$110,259	\$236,511	\$180,183	\$146,988	\$75,715	\$765,346
	2%	14%	31%	24%	19%	10%	100%
	1-5						
Total	credits	6-11	12-17	18-23	24-29	30+	All
Loss Than \$10,000		ĊO	\$3,710	\$2,721	\$3,031	\$865	\$10,327
1622 1090 210 000	57 /95 1	70.1	יווי ככ			7000	710,321
Less Than \$10,000 \$10,000 to \$19,999	\$2,795 \$5,395	\$0 \$11.352	-				\$116 704
\$10,000 to \$19,999	\$5,395	\$11,352	\$30,151	\$24,351	\$29,325	\$18,729	\$116,704 \$328,624
\$10,000 to \$19,999 \$20,000 to \$29,999	\$5,395 \$6,964	\$11,352 \$46,196	\$30,151 \$101,725	\$24,351 \$77,521	\$29,325 \$64,838	\$18,729 \$32,679	\$328,624
\$10,000 to \$19,999 \$20,000 to \$29,999 \$30,000 to \$39,999	\$5,395 \$6,964 \$2,081	\$11,352 \$46,196 \$42,882	\$30,151 \$101,725 \$80,266	\$24,351 \$77,521 \$73,735	\$29,325 \$64,838 \$108,315	\$18,729 \$32,679 \$76,456	\$328,624 \$390,100
\$10,000 to \$19,999 \$20,000 to \$29,999 \$30,000 to \$39,999 \$40,000 to \$49,999	\$5,395 \$6,964 \$2,081 \$3,292	\$11,352 \$46,196 \$42,882 \$31,905	\$30,151 \$101,725 \$80,266 \$62,906	\$24,351 \$77,521 \$73,735 \$69,953	\$29,325 \$64,838 \$108,315 \$153,616	\$18,729 \$32,679 \$76,456 \$99,511	\$328,624 \$390,100 \$421,039
\$10,000 to \$19,999 \$20,000 to \$29,999 \$30,000 to \$39,999 \$40,000 to \$49,999 \$50,000 to \$59,999	\$5,395 \$6,964 \$2,081 \$3,292 \$2,920	\$11,352 \$46,196 \$42,882 \$31,905 \$25,466	\$30,151 \$101,725 \$80,266 \$62,906 \$69,949	\$24,351 \$77,521 \$73,735 \$69,953 \$63,844	\$29,325 \$64,838 \$108,315 \$153,616 \$198,497	\$18,729 \$32,679 \$76,456 \$99,511 \$112,431	\$328,624 \$390,100 \$421,039 \$473,581
\$10,000 to \$19,999 \$20,000 to \$29,999 \$30,000 to \$39,999 \$40,000 to \$49,999 \$50,000 to \$59,999 \$60,000 to \$69,999	\$5,395 \$6,964 \$2,081 \$3,292 \$2,920 \$3,454	\$11,352 \$46,196 \$42,882 \$31,905 \$25,466 \$21,406	\$30,151 \$101,725 \$80,266 \$62,906 \$69,949 \$60,848	\$24,351 \$77,521 \$73,735 \$69,953 \$63,844 \$58,697	\$29,325 \$64,838 \$108,315 \$153,616 \$198,497 \$216,975	\$18,729 \$32,679 \$76,456 \$99,511 \$112,431 \$102,793	\$328,624 \$390,100 \$421,039 \$473,581 \$464,174
\$10,000 to \$19,999 \$20,000 to \$29,999 \$30,000 to \$39,999 \$40,000 to \$49,999 \$50,000 to \$59,999 \$60,000 to \$69,999 \$70,000 to \$79,999	\$5,395 \$6,964 \$2,081 \$3,292 \$2,920 \$3,454 \$2,846	\$11,352 \$46,196 \$42,882 \$31,905 \$25,466 \$21,406 \$19,732	\$30,151 \$101,725 \$80,266 \$62,906 \$69,949 \$60,848 \$54,038	\$24,351 \$77,521 \$73,735 \$69,953 \$63,844 \$58,697 \$53,080	\$29,325 \$64,838 \$108,315 \$153,616 \$198,497 \$216,975 \$170,417	\$18,729 \$32,679 \$76,456 \$99,511 \$112,431 \$102,793 \$68,140	\$328,624 \$390,100 \$421,039 \$473,581 \$464,174 \$368,252
\$10,000 to \$19,999 \$20,000 to \$29,999 \$30,000 to \$39,999 \$40,000 to \$49,999 \$50,000 to \$59,999 \$60,000 to \$69,999	\$5,395 \$6,964 \$2,081 \$3,292 \$2,920 \$3,454	\$11,352 \$46,196 \$42,882 \$31,905 \$25,466 \$21,406	\$30,151 \$101,725 \$80,266 \$62,906 \$69,949 \$60,848	\$24,351 \$77,521 \$73,735 \$69,953 \$63,844 \$58,697	\$29,325 \$64,838 \$108,315 \$153,616 \$198,497 \$216,975	\$18,729 \$32,679 \$76,456 \$99,511 \$112,431 \$102,793	\$328,624 \$390,100 \$421,039

Part-Time Pilot MNSCU Totals

Number of Students Receiving the Part-Time Pilot Funds: All Terms (annual total)

Dependent Students	1-5 credits	6-11	12-17	18-23	24-29	30+	All
Less Than \$10,000	1	5	6	4	15	1	32
\$10,000 to \$19,999	1	11	12	8	30	9	71
\$20,000 to \$29,999	15	115	153	125	368	90	866
\$30,000 to \$39,999	40	342	463	411	1090	294	2640
\$40,000 to \$49,999	53	384	531	450	1163	352	2933
\$50,000 to \$59,999	47	302	504	426	1191	350	2820
\$60,000 to \$69,999	39	267	422	358	1041	300	2427
\$70,000 to \$79,999	23	132	255	183	651	178	1422
\$80,000 or More	22	133	191	168	614	147	1275
Total	241	1691	2537	2133	6163	1721	14486
Independent Students	1-5	6.44	42.47	40.00	24.20	20.	
with Children	credits	6-11	12-17	18-23	24-29	30+	All
Less Than \$10,000	0	0	0	1	1	0	2
\$10,000 to \$19,999	0	1	1	1	2	2	7
\$20,000 to \$29,999	4	12	17	17	8	2	60
\$30,000 to \$39,999	20	91	132	80	52	16	391
\$40,000 to \$49,999	15	138	200	113	123	30	619
\$50,000 to \$59,999	32	200	246	206	143	42	869
\$60,000 to \$69,999	29	161	259	156	131	47	783
\$70,000 to \$79,999	29	136	194	117	79	30	585
\$80,000 or More	21	119	158	80	67	23	468
Total	150	858	1207	771	606	192	3784
Independent Students	1-5	6.44	40.45	40.00	24.20		
No Children	credits	6-11	12-17	18-23	24-29	30+	All
Less Than \$10,000	4	36	41	30	49	10	170
\$10,000 to \$19,999	106	672	838	621	881	193	3311
\$20,000 to \$29,999	116	691	926	588	596	204	3121
\$30,000 to \$39,999	83	418	542	314	258	109	1724
\$40,000 to \$49,999	21	148	168	113	127	38	615
\$50,000 to \$59,999	6	41	69	34	39	8	197
\$60,000 to \$69,999	1	13	21	9	12	0	56
\$70,000 to \$79,999	2	10	15	5	4	1	37
\$80,000 or More	0	2	4	2	1	0	9
Total	339	2031	2570	1716	1967	563	9240

Total	1-5 credits	6-11	12-17	18-23	24-29	30+	All
Less Than \$10,000	5	41	47	35	65	11	204
\$10,000 to \$19,999	107	684	851	630	913	204	3389
\$20,000 to \$29,999	135	818	1096	730	972	296	4047
\$30,000 to \$39,999	143	851	1137	805	1400	419	4755
\$40,000 to \$49,999	89	670	899	676	1413	420	4167
\$50,000 to \$59,999	85	543	819	666	1373	400	3886
\$60,000 to \$69,999	69	441	702	523	1184	347	3266
\$70,000 to \$79,999	54	278	464	305	734	209	2044
\$80,000 or More	43	254	353	250	682	170	1752
Total	730	4580	6314	4620	8736	2476	27510

Average Part-Time Pilot Grant MNSCU: All Terms (annual total)

Dependent Students	1-5 credits	6-11	12-17	18-23	24-29	30+	All
Less Than \$10,000	\$247	\$226	\$374	\$418	\$232	\$240	\$282
\$10,000 to \$19,999	\$267	\$252	\$269	\$536	\$211	\$250	\$270
\$20,000 to \$29,999	\$246	\$168	\$123	\$229	\$105	\$214	\$148
\$30,000 to \$39,999	\$296	\$243	\$246	\$327	\$154	\$314	\$228
\$40,000 to \$49,999	\$285	\$338	\$359	\$518	\$261	\$432	\$349
\$50,000 to \$59,999	\$301	\$394	\$422	\$650	\$379	\$519	\$445
\$60,000 to \$69,999	\$273	\$377	\$434	\$630	\$402	\$522	\$451
\$70,000 to \$79,999	\$351	\$406	\$465	\$715	\$444	\$578	\$494
\$80,000 or More	\$230	\$353	\$393	\$600	\$461	\$528	\$462
Total	\$287	\$329	\$362	\$533	\$318	\$456	\$375
Independent Students	1-5	6-11	12-17	18-23	24-29	30+	All
with Children	credits			Ć25C	6207		6224
Less Than \$10,000		^ 4F7	4605	\$356	\$287	d2.40	\$321
\$10,000 to \$19,999	40.0	\$457	\$605	\$113	\$394	\$348	\$380
\$20,000 to \$29,999	\$212	\$139	\$178	\$144	\$201	\$230	\$168
\$30,000 to \$39,999	\$126	\$119	\$171	\$210	\$78	\$136	\$151
\$40,000 to \$49,999	\$177	\$199	\$272	\$262	\$174	\$234	\$230
\$50,000 to \$59,999	\$199	\$273	\$343	\$397	\$263	\$267	\$318
\$60,000 to \$69,999	\$261	\$326	\$491	\$549	\$383	\$433	\$439
\$70,000 to \$79,999	\$255	\$393	\$616	\$773	\$472	\$515	\$553
\$80,000 or More	\$234	\$363	\$603	\$723	\$562	\$665	\$543
Total	\$215	\$285	\$420	\$473	\$315	\$379	\$373
Independent Students	1-5	6-11	12.17	10.22	24-29	30+	A.II
No Children	credits	0-11	12-17	18-23	24-29	3U+	All
Less Than \$10,000	\$971	\$257	\$332	\$306	\$157	\$300	\$258
\$10,000 to \$19,999	\$272	\$244	\$309	\$335	\$155	\$328	\$259
\$20,000 to \$29,999	\$480	\$649	\$900	\$884	\$464	\$707	\$729
\$30,000 to \$39,999	\$247	\$570	\$852	\$995	\$618	\$802	\$746
\$40,000 to \$49,999	\$191	\$435	\$543	\$878	\$543	\$582	\$569
\$50,000 to \$59,999	\$189	\$430	\$645	\$827	\$449	\$688	\$583
\$60,000 to \$69,999	\$219	\$420	\$849	\$810	\$605		\$680
\$70,000 to \$79,999	\$92	\$282	\$420	\$658	\$432	\$475	\$400
\$80,000 or More		\$228	\$84	\$221	\$687	•	\$213
Total	\$338	\$468	\$672	\$692	\$344	\$579	\$539

Total	1-5 credits	6-11	12-17	18-23	24-29	30+	All
Less Than \$10,000	\$826	\$254	\$337	\$320	\$176	\$295	\$262
\$10,000 to \$19,999	\$272	\$244	\$309	\$337	\$158	\$325	\$259
\$20,000 to \$29,999	\$446	\$574	\$780	\$754	\$326	\$554	\$597
\$30,000 to \$39,999	\$244	\$390	\$526	\$576	\$237	\$434	\$410
\$40,000 to \$49,999	\$245	\$331	\$374	\$536	\$279	\$431	\$364
\$50,000 to \$59,999	\$255	\$352	\$417	\$581	\$369	\$496	\$424
\$60,000 to \$69,999	\$267	\$360	\$468	\$609	\$402	\$510	\$452
\$70,000 to \$79,999	\$290	\$395	\$527	\$736	\$447	\$569	\$509
\$80,000 or More	\$232	\$357	\$484	\$636	\$471	\$547	\$482
Total	\$296	\$382	\$499	\$582	\$324	\$478	\$430

Total Funds Part-Time Pilot Grant MNSCU: All Terms (annual total)

						•	
Dependent Students	1-5 credits	6-11	12-17	18-23	24-29	30+	All
Less Than \$10,000	\$247	\$1,132	\$2,247	\$1,671	\$3,474	\$240	\$9,011
\$10,000 to \$19,999	\$267	\$2,775	\$3,228	\$4,285	\$6,344	\$2,251	\$19,150
\$20,000 to \$29,999	\$3,695	\$19,287	\$18,757	\$28,668	\$38,631	\$19,243	\$128,281
\$30,000 to \$39,999	\$11,827	\$82,963	\$113,811	\$134,283	\$167,673	\$92,220	\$602,776
\$40,000 to \$49,999	\$15,123	\$129,924	\$190,383	\$233,231	\$304,054	\$151,941	\$1,024,656
\$50,000 to \$59,999	\$14,145	\$118,955	\$212,666	\$276,780	\$451,708	\$181,688	\$1,255,941
\$60,000 to \$69,999	\$10,661	\$100,687	\$183,206	\$225,683	\$418,661	\$156,502	\$1,095,400
\$70,000 to \$79,999	\$8,076	\$53,558	\$118,526	\$130,785	\$289,122	\$102,889	\$702,956
\$80,000 or More	\$5,060	\$46,971	\$75,116	\$100,822	\$283,097	\$77,676	\$588,741
Total	\$69,102	\$556,252	\$917,939	\$1,136,207	\$1,962,763	\$784,649	\$5,426,912
	1%	10%	17%	21%	36%	14%	100%
Independent Students	1-5						
with Children	credits	6-11	12-17	18-23	24-29	30+	All
Less Than \$10,000	\$0	\$0	\$0	\$356	\$287	\$0	\$642
\$10,000 to \$19,999	\$0	\$457	\$605	\$113	\$788	\$697	\$2,659
\$20,000 to \$29,999	\$847	\$1,673	\$3,021	\$2,446	\$1,609	\$461	\$10,057
\$30,000 to \$39,999	\$2,523	\$10,839	\$22,586	\$16,791	\$4,070	\$2,169	\$58,977
\$40,000 to \$49,999	\$2,657	\$27,523	\$54,399	\$29,634	\$21,389	\$7,033	\$142,636
\$50,000 to \$59,999	\$6,358	\$54,570	\$84,415	\$81,765	\$37,591	\$11,217	\$275,916
\$60,000 to \$69,999	\$7,577	\$52,550	\$127,170	\$85,628	\$50,144	\$20,349	\$343,418
\$70,000 to \$79,999	\$7,381	\$53,410	\$119,493	\$90,398	\$37,254	\$15,459	\$323,394
\$80,000 or More	\$4,913	\$43,230	\$95,327	\$57,815	\$37,681	\$15,291	\$254,256
Total	\$32,257	\$244,251	\$507,017	\$364,945	\$190,813	\$72,673	\$1,411,955
	2%	17%	36%	26%	14%	5%	100%
Independent Students	1-5						
•		6-11	12-17	18-23	24-29	30+	All
No Children	credits						
No Children Less Than \$10,000	credits \$3,885	\$9,263	\$13,615	\$9,182	\$7,686	\$3,004	\$43,841
No Children Less Than \$10,000 \$10,000 to \$19,999	\$3,885 \$28,880	\$9,263 \$163,917	\$13,615 \$259,343	\$9,182 \$207,873	\$7,686 \$136,683	\$3,004 \$63,306	\$43,841 \$857,403
No Children Less Than \$10,000 \$10,000 to \$19,999 \$20,000 to \$29,999	\$3,885 \$28,880 \$55,680	\$9,263 \$163,917 \$448,718	\$13,615 \$259,343 \$833,001	\$9,182 \$207,873 \$519,589	\$7,686 \$136,683 \$276,503	\$3,004 \$63,306 \$144,275	\$43,841 \$857,403 \$2,276,465
No Children Less Than \$10,000 \$10,000 to \$19,999 \$20,000 to \$29,999 \$30,000 to \$39,999	\$3,885 \$28,880 \$55,680 \$20,534	\$9,263 \$163,917 \$448,718 \$238,117	\$13,615 \$259,343 \$833,001 \$461,978	\$9,182 \$207,873 \$519,589 \$312,285	\$7,686 \$136,683 \$276,503 \$159,529	\$3,004 \$63,306 \$144,275 \$87,365	\$43,841 \$857,403 \$2,276,465 \$1,286,173
No Children Less Than \$10,000 \$10,000 to \$19,999 \$20,000 to \$29,999 \$30,000 to \$39,999 \$40,000 to \$49,999	\$3,885 \$28,880 \$55,680 \$20,534 \$4,016	\$9,263 \$163,917 \$448,718 \$238,117 \$64,351	\$13,615 \$259,343 \$833,001 \$461,978 \$91,245	\$9,182 \$207,873 \$519,589 \$312,285 \$99,207	\$7,686 \$136,683 \$276,503 \$159,529 \$69,010	\$3,004 \$63,306 \$144,275 \$87,365 \$22,125	\$43,841 \$857,403 \$2,276,465 \$1,286,173 \$349,810
No Children Less Than \$10,000 \$10,000 to \$19,999 \$20,000 to \$29,999 \$30,000 to \$39,999 \$40,000 to \$49,999 \$50,000 to \$59,999	\$3,885 \$28,880 \$55,680 \$20,534 \$4,016 \$1,133	\$9,263 \$163,917 \$448,718 \$238,117 \$64,351 \$17,616	\$13,615 \$259,343 \$833,001 \$461,978 \$91,245 \$44,485	\$9,182 \$207,873 \$519,589 \$312,285 \$99,207 \$28,122	\$7,686 \$136,683 \$276,503 \$159,529 \$69,010 \$17,493	\$3,004 \$63,306 \$144,275 \$87,365 \$22,125 \$5,503	\$43,841 \$857,403 \$2,276,465 \$1,286,173 \$349,810 \$114,825
No Children Less Than \$10,000 \$10,000 to \$19,999 \$20,000 to \$29,999 \$30,000 to \$39,999 \$40,000 to \$49,999 \$50,000 to \$59,999 \$60,000 to \$69,999	\$3,885 \$28,880 \$55,680 \$20,534 \$4,016 \$1,133 \$219	\$9,263 \$163,917 \$448,718 \$238,117 \$64,351 \$17,616 \$5,466	\$13,615 \$259,343 \$833,001 \$461,978 \$91,245 \$44,485 \$17,827	\$9,182 \$207,873 \$519,589 \$312,285 \$99,207 \$28,122 \$7,289	\$7,686 \$136,683 \$276,503 \$159,529 \$69,010 \$17,493 \$7,262	\$3,004 \$63,306 \$144,275 \$87,365 \$22,125 \$5,503 \$0	\$43,841 \$857,403 \$2,276,465 \$1,286,173 \$349,810 \$114,825 \$38,062
No Children Less Than \$10,000 \$10,000 to \$19,999 \$20,000 to \$29,999 \$30,000 to \$39,999 \$40,000 to \$49,999 \$50,000 to \$59,999 \$60,000 to \$69,999 \$70,000 to \$79,999	\$3,885 \$28,880 \$55,680 \$20,534 \$4,016 \$1,133 \$219 \$183	\$9,263 \$163,917 \$448,718 \$238,117 \$64,351 \$17,616 \$5,466 \$2,818	\$13,615 \$259,343 \$833,001 \$461,978 \$91,245 \$44,485 \$17,827 \$6,298	\$9,182 \$207,873 \$519,589 \$312,285 \$99,207 \$28,122 \$7,289 \$3,292	\$7,686 \$136,683 \$276,503 \$159,529 \$69,010 \$17,493 \$7,262 \$1,726	\$3,004 \$63,306 \$144,275 \$87,365 \$22,125 \$5,503 \$0 \$475	\$43,841 \$857,403 \$2,276,465 \$1,286,173 \$349,810 \$114,825 \$38,062 \$14,793
No Children Less Than \$10,000 \$10,000 to \$19,999 \$20,000 to \$29,999 \$30,000 to \$39,999 \$40,000 to \$49,999 \$50,000 to \$59,999 \$60,000 to \$69,999 \$70,000 to \$79,999 \$80,000 or More	\$3,885 \$28,880 \$55,680 \$20,534 \$4,016 \$1,133 \$219 \$183	\$9,263 \$163,917 \$448,718 \$238,117 \$64,351 \$17,616 \$5,466 \$2,818 \$455	\$13,615 \$259,343 \$833,001 \$461,978 \$91,245 \$44,485 \$17,827 \$6,298 \$335	\$9,182 \$207,873 \$519,589 \$312,285 \$99,207 \$28,122 \$7,289 \$3,292 \$442	\$7,686 \$136,683 \$276,503 \$159,529 \$69,010 \$17,493 \$7,262 \$1,726 \$687	\$3,004 \$63,306 \$144,275 \$87,365 \$22,125 \$5,503 \$0 \$475	\$43,841 \$857,403 \$2,276,465 \$1,286,173 \$349,810 \$114,825 \$38,062 \$14,793 \$1,919
No Children Less Than \$10,000 \$10,000 to \$19,999 \$20,000 to \$29,999 \$30,000 to \$39,999 \$40,000 to \$49,999 \$50,000 to \$59,999 \$60,000 to \$69,999 \$70,000 to \$79,999	\$3,885 \$28,880 \$55,680 \$20,534 \$4,016 \$1,133 \$219 \$183 \$0 \$114,531	\$9,263 \$163,917 \$448,718 \$238,117 \$64,351 \$17,616 \$5,466 \$2,818 \$455 \$950,721	\$13,615 \$259,343 \$833,001 \$461,978 \$91,245 \$44,485 \$17,827 \$6,298 \$335 \$1,728,126	\$9,182 \$207,873 \$519,589 \$312,285 \$99,207 \$28,122 \$7,289 \$3,292 \$442 \$1,187,282	\$7,686 \$136,683 \$276,503 \$159,529 \$69,010 \$17,493 \$7,262 \$1,726 \$687 \$687	\$3,004 \$63,306 \$144,275 \$87,365 \$22,125 \$5,503 \$0 \$475 \$0 \$326,053	\$43,841 \$857,403 \$2,276,465 \$1,286,173 \$349,810 \$114,825 \$38,062 \$14,793 \$1,919 \$4,983,293
No Children Less Than \$10,000 \$10,000 to \$19,999 \$20,000 to \$29,999 \$30,000 to \$39,999 \$40,000 to \$49,999 \$50,000 to \$59,999 \$60,000 to \$69,999 \$70,000 to \$79,999 \$80,000 or More	\$3,885 \$28,880 \$55,680 \$20,534 \$4,016 \$1,133 \$219 \$183 \$0 \$114,531	\$9,263 \$163,917 \$448,718 \$238,117 \$64,351 \$17,616 \$5,466 \$2,818 \$455	\$13,615 \$259,343 \$833,001 \$461,978 \$91,245 \$44,485 \$17,827 \$6,298 \$335	\$9,182 \$207,873 \$519,589 \$312,285 \$99,207 \$28,122 \$7,289 \$3,292 \$442	\$7,686 \$136,683 \$276,503 \$159,529 \$69,010 \$17,493 \$7,262 \$1,726 \$687	\$3,004 \$63,306 \$144,275 \$87,365 \$22,125 \$5,503 \$0 \$475	\$43,841 \$857,403 \$2,276,465 \$1,286,173 \$349,810 \$114,825 \$38,062 \$14,793 \$1,919
No Children Less Than \$10,000 \$10,000 to \$19,999 \$20,000 to \$29,999 \$30,000 to \$39,999 \$40,000 to \$49,999 \$50,000 to \$59,999 \$60,000 to \$69,999 \$70,000 to \$79,999 \$80,000 or More Total	\$3,885 \$28,880 \$55,680 \$20,534 \$4,016 \$1,133 \$219 \$183 \$0 \$114,531 2%	\$9,263 \$163,917 \$448,718 \$238,117 \$64,351 \$17,616 \$5,466 \$2,818 \$455 \$950,721 19%	\$13,615 \$259,343 \$833,001 \$461,978 \$91,245 \$44,485 \$17,827 \$6,298 \$335 \$1,728,126 35%	\$9,182 \$207,873 \$519,589 \$312,285 \$99,207 \$28,122 \$7,289 \$3,292 \$442 \$1,187,282 24%	\$7,686 \$136,683 \$276,503 \$159,529 \$69,010 \$17,493 \$7,262 \$1,726 \$687 \$676,580 14%	\$3,004 \$63,306 \$144,275 \$87,365 \$22,125 \$5,503 \$0 \$475 \$0 \$326,053 7%	\$43,841 \$857,403 \$2,276,465 \$1,286,173 \$349,810 \$114,825 \$38,062 \$14,793 \$1,919 \$4,983,293 100%
No Children Less Than \$10,000 \$10,000 to \$19,999 \$20,000 to \$29,999 \$30,000 to \$39,999 \$40,000 to \$49,999 \$50,000 to \$59,999 \$60,000 to \$69,999 \$70,000 to \$79,999 \$80,000 or More Total	\$3,885 \$28,880 \$55,680 \$20,534 \$4,016 \$1,133 \$219 \$183 \$0 \$114,531	\$9,263 \$163,917 \$448,718 \$238,117 \$64,351 \$17,616 \$5,466 \$2,818 \$455 \$950,721	\$13,615 \$259,343 \$833,001 \$461,978 \$91,245 \$44,485 \$17,827 \$6,298 \$335 \$1,728,126	\$9,182 \$207,873 \$519,589 \$312,285 \$99,207 \$28,122 \$7,289 \$3,292 \$442 \$1,187,282	\$7,686 \$136,683 \$276,503 \$159,529 \$69,010 \$17,493 \$7,262 \$1,726 \$687 \$687	\$3,004 \$63,306 \$144,275 \$87,365 \$22,125 \$5,503 \$0 \$475 \$0 \$326,053	\$43,841 \$857,403 \$2,276,465 \$1,286,173 \$349,810 \$114,825 \$38,062 \$14,793 \$1,919 \$4,983,293
No Children Less Than \$10,000 \$10,000 to \$19,999 \$20,000 to \$29,999 \$30,000 to \$39,999 \$40,000 to \$49,999 \$50,000 to \$59,999 \$60,000 to \$69,999 \$70,000 to \$79,999 \$80,000 or More Total	\$3,885 \$28,880 \$55,680 \$20,534 \$4,016 \$1,133 \$219 \$183 \$0 \$114,531 2%	\$9,263 \$163,917 \$448,718 \$238,117 \$64,351 \$17,616 \$5,466 \$2,818 \$455 \$950,721 19%	\$13,615 \$259,343 \$833,001 \$461,978 \$91,245 \$44,485 \$17,827 \$6,298 \$335 \$1,728,126 35%	\$9,182 \$207,873 \$519,589 \$312,285 \$99,207 \$28,122 \$7,289 \$3,292 \$442 \$1,187,282 24%	\$7,686 \$136,683 \$276,503 \$159,529 \$69,010 \$17,493 \$7,262 \$1,726 \$687 \$676,580 14%	\$3,004 \$63,306 \$144,275 \$87,365 \$22,125 \$5,503 \$0 \$475 \$0 \$326,053 7%	\$43,841 \$857,403 \$2,276,465 \$1,286,173 \$349,810 \$114,825 \$38,062 \$14,793 \$1,919 \$4,983,293 100%
No Children Less Than \$10,000 \$10,000 to \$19,999 \$20,000 to \$29,999 \$30,000 to \$39,999 \$40,000 to \$49,999 \$50,000 to \$59,999 \$60,000 to \$69,999 \$70,000 to \$79,999 \$80,000 or More Total	\$3,885 \$28,880 \$55,680 \$20,534 \$4,016 \$1,133 \$219 \$183 \$0 \$114,531 2% 1-5 credits	\$9,263 \$163,917 \$448,718 \$238,117 \$64,351 \$17,616 \$5,466 \$2,818 \$455 \$950,721 19% 6-11	\$13,615 \$259,343 \$833,001 \$461,978 \$91,245 \$44,485 \$17,827 \$6,298 \$335 \$1,728,126 35%	\$9,182 \$207,873 \$519,589 \$312,285 \$99,207 \$28,122 \$7,289 \$3,292 \$442 \$1,187,282 24%	\$7,686 \$136,683 \$276,503 \$159,529 \$69,010 \$17,493 \$7,262 \$1,726 \$687 \$676,580 14%	\$3,004 \$63,306 \$144,275 \$87,365 \$22,125 \$5,503 \$0 \$475 \$0 \$326,053 7%	\$43,841 \$857,403 \$2,276,465 \$1,286,173 \$349,810 \$114,825 \$38,062 \$14,793 \$1,919 \$4,983,293 100%
Less Than \$10,000	\$3,885 \$28,880 \$55,680 \$20,534 \$4,016 \$1,133 \$219 \$183 \$0 \$114,531 2% 1-5 credits	\$9,263 \$163,917 \$448,718 \$238,117 \$64,351 \$17,616 \$5,466 \$2,818 \$455 \$950,721 19% 6-11 \$10,395	\$13,615 \$259,343 \$833,001 \$461,978 \$91,245 \$44,485 \$17,827 \$6,298 \$335 \$1,728,126 35% 12-17 \$15,861	\$9,182 \$207,873 \$519,589 \$312,285 \$99,207 \$28,122 \$7,289 \$3,292 \$442 \$1,187,282 24% 18-23 \$11,209	\$7,686 \$136,683 \$276,503 \$159,529 \$69,010 \$17,493 \$7,262 \$1,726 \$687 \$676,580 14% 24-29	\$3,004 \$63,306 \$144,275 \$87,365 \$22,125 \$5,503 \$0 \$475 \$0 \$326,053 7% 30+	\$43,841 \$857,403 \$2,276,465 \$1,286,173 \$349,810 \$114,825 \$38,062 \$14,793 \$1,919 \$4,983,293 100% All \$53,494
Less Than \$10,000	\$3,885 \$28,880 \$55,680 \$20,534 \$4,016 \$1,133 \$219 \$183 \$0 \$114,531 2% 1-5 credits \$4,132 \$29,147	\$9,263 \$163,917 \$448,718 \$238,117 \$64,351 \$17,616 \$5,466 \$2,818 \$455 \$950,721 19% 6-11 \$10,395 \$167,149	\$13,615 \$259,343 \$833,001 \$461,978 \$91,245 \$44,485 \$17,827 \$6,298 \$335 \$1,728,126 35% 12-17 \$15,861 \$263,176	\$9,182 \$207,873 \$519,589 \$312,285 \$99,207 \$28,122 \$7,289 \$3,292 \$442 \$1,187,282 24% 18-23 \$11,209 \$212,270	\$7,686 \$136,683 \$276,503 \$159,529 \$69,010 \$17,493 \$7,262 \$1,726 \$687 \$676,580 14% 24-29 \$11,447 \$143,815	\$3,004 \$63,306 \$144,275 \$87,365 \$22,125 \$5,503 \$0 \$475 \$0 \$326,053 7% 30+ \$3,244 \$66,254	\$43,841 \$857,403 \$2,276,465 \$1,286,173 \$349,810 \$114,825 \$38,062 \$14,793 \$1,919 \$4,983,293 100% All \$53,494 \$879,213
Less Than \$10,000 \$10,000 to \$19,999 \$20,000 to \$29,999 \$30,000 to \$39,999 \$40,000 to \$49,999 \$50,000 to \$59,999 \$60,000 to \$69,999 \$70,000 to \$79,999 \$80,000 or More Total Less Than \$10,000 \$10,000 to \$19,999 \$20,000 to \$29,999	\$3,885 \$28,880 \$55,680 \$20,534 \$4,016 \$1,133 \$219 \$183 \$0 \$114,531 2% 1-5 credits \$4,132 \$29,147 \$60,221	\$9,263 \$163,917 \$448,718 \$238,117 \$64,351 \$17,616 \$5,466 \$2,818 \$455 \$950,721 19% 6-11 \$10,395 \$167,149 \$469,678	\$13,615 \$259,343 \$833,001 \$461,978 \$91,245 \$44,485 \$17,827 \$6,298 \$335 \$1,728,126 35% 12-17 \$15,861 \$263,176 \$854,779	\$9,182 \$207,873 \$519,589 \$312,285 \$99,207 \$28,122 \$7,289 \$3,292 \$442 \$1,187,282 24% 18-23 \$11,209 \$212,270 \$550,703	\$7,686 \$136,683 \$276,503 \$159,529 \$69,010 \$17,493 \$7,262 \$1,726 \$687 \$676,580 14% 24-29 \$11,447 \$143,815 \$316,744	\$3,004 \$63,306 \$144,275 \$87,365 \$22,125 \$5,503 \$0 \$475 \$0 \$326,053 7% 30+ \$3,244 \$66,254 \$163,978	\$43,841 \$857,403 \$2,276,465 \$1,286,173 \$349,810 \$114,825 \$38,062 \$14,793 \$1,919 \$4,983,293 100% All \$53,494 \$879,213 \$2,414,803
Less Than \$10,000 \$10,000 to \$19,999 \$20,000 to \$29,999 \$30,000 to \$39,999 \$40,000 to \$49,999 \$50,000 to \$59,999 \$60,000 to \$69,999 \$70,000 to \$79,999 \$80,000 or More Total Less Than \$10,000 \$10,000 to \$19,999 \$20,000 to \$29,999 \$30,000 to \$39,999	\$3,885 \$28,880 \$55,680 \$20,534 \$4,016 \$1,133 \$219 \$183 \$0 \$114,531 2% 1-5 credits \$4,132 \$29,147 \$60,221 \$34,885	\$9,263 \$163,917 \$448,718 \$238,117 \$64,351 \$17,616 \$5,466 \$2,818 \$455 \$950,721 19% 6-11 \$10,395 \$167,149 \$469,678 \$331,918	\$13,615 \$259,343 \$833,001 \$461,978 \$91,245 \$44,485 \$17,827 \$6,298 \$335 \$1,728,126 35% 12-17 \$15,861 \$263,176 \$854,779 \$598,375	\$9,182 \$207,873 \$519,589 \$312,285 \$99,207 \$28,122 \$7,289 \$3,292 \$442 \$1,187,282 24% 18-23 \$11,209 \$212,270 \$550,703 \$463,359	\$7,686 \$136,683 \$276,503 \$159,529 \$69,010 \$17,493 \$7,262 \$1,726 \$687 \$676,580 14% 24-29 \$11,447 \$143,815 \$316,744 \$331,272	\$3,004 \$63,306 \$144,275 \$87,365 \$22,125 \$5,503 \$0 \$475 \$0 \$326,053 7% 30+ \$3,244 \$66,254 \$163,978 \$181,753	\$43,841 \$857,403 \$2,276,465 \$1,286,173 \$349,810 \$114,825 \$38,062 \$14,793 \$1,919 \$4,983,293 100% All \$53,494 \$879,213 \$2,414,803 \$1,947,926
Less Than \$10,000 \$10,000 to \$19,999 \$20,000 to \$29,999 \$30,000 to \$39,999 \$40,000 to \$49,999 \$50,000 to \$59,999 \$60,000 to \$69,999 \$70,000 to \$79,999 \$80,000 or More Total Less Than \$10,000 \$10,000 to \$19,999 \$20,000 to \$29,999 \$30,000 to \$39,999 \$40,000 to \$49,999	\$3,885 \$28,880 \$55,680 \$20,534 \$4,016 \$1,133 \$219 \$183 \$0 \$114,531 2% 1-5 credits \$4,132 \$29,147 \$60,221 \$34,885 \$21,796	\$9,263 \$163,917 \$448,718 \$238,117 \$64,351 \$17,616 \$5,466 \$2,818 \$455 \$950,721 19% 6-11 \$10,395 \$167,149 \$469,678 \$331,918 \$221,798	\$13,615 \$259,343 \$833,001 \$461,978 \$91,245 \$44,485 \$17,827 \$6,298 \$335 \$1,728,126 35% 12-17 \$15,861 \$263,176 \$854,779 \$598,375 \$336,027	\$9,182 \$207,873 \$519,589 \$312,285 \$99,207 \$28,122 \$7,289 \$3,292 \$442 \$1,187,282 24% 18-23 \$11,209 \$212,270 \$550,703 \$463,359 \$362,072	\$7,686 \$136,683 \$276,503 \$159,529 \$69,010 \$17,493 \$7,262 \$1,726 \$687 \$676,580 14% 24-29 \$11,447 \$143,815 \$316,744 \$331,272 \$394,453	\$3,004 \$63,306 \$144,275 \$87,365 \$22,125 \$5,503 \$0 \$475 \$0 \$326,053 7% 30+ \$3,244 \$66,254 \$163,978 \$181,753 \$181,099	\$43,841 \$857,403 \$2,276,465 \$1,286,173 \$349,810 \$114,825 \$38,062 \$14,793 \$1,919 \$4,983,293 100% All \$53,494 \$879,213 \$2,414,803 \$1,947,926 \$1,517,101
Less Than \$10,000	\$3,885 \$28,880 \$55,680 \$20,534 \$4,016 \$1,133 \$219 \$183 \$0 \$114,531 2% 1-5 credits \$4,132 \$29,147 \$60,221 \$34,885 \$21,796 \$21,636	\$9,263 \$163,917 \$448,718 \$238,117 \$64,351 \$17,616 \$5,466 \$2,818 \$455 \$950,721 19% 6-11 \$10,395 \$167,149 \$469,678 \$331,918 \$221,798 \$191,142	\$13,615 \$259,343 \$833,001 \$461,978 \$91,245 \$44,485 \$17,827 \$6,298 \$335 \$1,728,126 35% 12-17 \$15,861 \$263,176 \$854,779 \$598,375 \$336,027 \$341,565	\$9,182 \$207,873 \$519,589 \$312,285 \$99,207 \$28,122 \$7,289 \$3,292 \$442 \$1,187,282 24% 18-23 \$11,209 \$212,270 \$550,703 \$463,359 \$362,072 \$386,667	\$7,686 \$136,683 \$276,503 \$159,529 \$69,010 \$17,493 \$7,262 \$1,726 \$687 \$676,580 14% 24-29 \$11,447 \$143,815 \$316,744 \$331,272 \$394,453 \$506,791	\$3,004 \$63,306 \$144,275 \$87,365 \$22,125 \$5,503 \$0 \$475 \$0 \$326,053 7% 30+ \$3,244 \$66,254 \$163,978 \$181,753 \$181,099 \$198,408	\$43,841 \$857,403 \$2,276,465 \$1,286,173 \$349,810 \$114,825 \$38,062 \$14,793 \$1,919 \$4,983,293 100% All \$53,494 \$879,213 \$2,414,803 \$1,947,926 \$1,517,101 \$1,646,682
Less Than \$10,000 \$10,000 to \$19,999 \$20,000 to \$29,999 \$30,000 to \$39,999 \$40,000 to \$49,999 \$50,000 to \$59,999 \$60,000 to \$69,999 \$70,000 to \$79,999 \$80,000 or More Total Less Than \$10,000 \$10,000 to \$19,999 \$20,000 to \$29,999 \$30,000 to \$39,999 \$40,000 to \$49,999 \$50,000 to \$59,999 \$60,000 to \$59,999 \$60,000 to \$69,999	\$3,885 \$28,880 \$55,680 \$20,534 \$4,016 \$1,133 \$219 \$183 \$0 \$114,531 2% 1-5 credits \$4,132 \$29,147 \$60,221 \$34,885 \$21,796 \$21,636 \$18,457	\$9,263 \$163,917 \$448,718 \$238,117 \$64,351 \$17,616 \$5,466 \$2,818 \$455 \$950,721 19% 6-11 \$10,395 \$167,149 \$469,678 \$331,918 \$221,798 \$191,142 \$158,703	\$13,615 \$259,343 \$833,001 \$461,978 \$91,245 \$44,485 \$17,827 \$6,298 \$335 \$1,728,126 35% 12-17 \$15,861 \$263,176 \$854,779 \$598,375 \$336,027 \$341,565 \$328,203	\$9,182 \$207,873 \$519,589 \$312,285 \$99,207 \$28,122 \$7,289 \$3,292 \$442 \$1,187,282 24% 18-23 \$11,209 \$212,270 \$550,703 \$463,359 \$362,072 \$386,667 \$318,600	\$7,686 \$136,683 \$276,503 \$159,529 \$69,010 \$17,493 \$7,262 \$1,726 \$687 \$676,580 14% 24-29 \$11,447 \$143,815 \$316,744 \$331,272 \$394,453 \$506,791 \$476,068	\$3,004 \$63,306 \$144,275 \$87,365 \$22,125 \$5,503 \$0 \$475 \$0 \$326,053 7% 30+ \$3,244 \$66,254 \$163,978 \$181,753 \$181,099 \$198,408 \$176,850	\$43,841 \$857,403 \$2,276,465 \$1,286,173 \$349,810 \$114,825 \$38,062 \$14,793 \$1,919 \$4,983,293 100% All \$53,494 \$879,213 \$2,414,803 \$1,947,926 \$1,517,101 \$1,646,682 \$1,476,881
Less Than \$10,000 \$10,000 to \$19,999 \$20,000 to \$29,999 \$30,000 to \$39,999 \$40,000 to \$59,999 \$50,000 to \$59,999 \$60,000 to \$69,999 \$70,000 to \$79,999 \$80,000 or More Total Less Than \$10,000 \$10,000 to \$19,999 \$20,000 to \$29,999 \$30,000 to \$39,999 \$40,000 to \$49,999 \$50,000 to \$59,999 \$60,000 to \$69,999 \$70,000 to \$79,999	\$3,885 \$28,880 \$55,680 \$20,534 \$4,016 \$1,133 \$219 \$183 \$0 \$114,531 2% 1-5 credits \$4,132 \$29,147 \$60,221 \$34,885 \$21,796 \$21,636 \$18,457 \$15,641	\$9,263 \$163,917 \$448,718 \$238,117 \$64,351 \$17,616 \$5,466 \$2,818 \$455 \$950,721 19% 6-11 \$10,395 \$167,149 \$469,678 \$331,918 \$221,798 \$191,142 \$158,703 \$109,786	\$13,615 \$259,343 \$833,001 \$461,978 \$91,245 \$44,485 \$17,827 \$6,298 \$335 \$1,728,126 35% 12-17 \$15,861 \$263,176 \$854,779 \$598,375 \$336,027 \$341,565 \$328,203 \$244,317	\$9,182 \$207,873 \$519,589 \$312,285 \$99,207 \$28,122 \$7,289 \$3,292 \$442 \$1,187,282 24% 18-23 \$11,209 \$212,270 \$550,703 \$463,359 \$362,072 \$386,667 \$318,600 \$224,475	\$7,686 \$136,683 \$276,503 \$159,529 \$69,010 \$17,493 \$7,262 \$1,726 \$687 \$676,580 14% 24-29 \$11,447 \$143,815 \$316,744 \$331,272 \$394,453 \$506,791 \$476,068 \$328,102	\$3,004 \$63,306 \$144,275 \$87,365 \$22,125 \$5,503 \$0 \$475 \$0 \$326,053 7% 30+ \$3,244 \$66,254 \$163,978 \$181,753 \$181,099 \$198,408 \$176,850 \$118,822	\$43,841 \$857,403 \$2,276,465 \$1,286,173 \$349,810 \$114,825 \$38,062 \$14,793 \$1,919 \$4,983,293 100% All \$53,494 \$879,213 \$2,414,803 \$1,947,926 \$1,517,101 \$1,646,682 \$1,476,881 \$1,041,142
Less Than \$10,000 \$10,000 to \$19,999 \$20,000 to \$29,999 \$30,000 to \$39,999 \$40,000 to \$49,999 \$50,000 to \$59,999 \$60,000 to \$69,999 \$70,000 to \$79,999 \$80,000 or More Total Less Than \$10,000 \$10,000 to \$19,999 \$20,000 to \$29,999 \$30,000 to \$39,999 \$40,000 to \$49,999 \$50,000 to \$59,999 \$60,000 to \$69,999 \$70,000 to \$79,999 \$80,000 or More	\$3,885 \$28,880 \$55,680 \$20,534 \$4,016 \$1,133 \$219 \$183 \$0 \$114,531 2% 1-5 credits \$4,132 \$29,147 \$60,221 \$34,885 \$21,796 \$21,636 \$18,457 \$15,641 \$9,973	\$9,263 \$163,917 \$448,718 \$238,117 \$64,351 \$17,616 \$5,466 \$2,818 \$455 \$950,721 19% 6-11 \$10,395 \$167,149 \$469,678 \$331,918 \$221,798 \$191,142 \$158,703 \$109,786 \$90,655	\$13,615 \$259,343 \$833,001 \$461,978 \$91,245 \$44,485 \$17,827 \$6,298 \$335 \$1,728,126 35% 12-17 \$15,861 \$263,176 \$854,779 \$598,375 \$336,027 \$341,565 \$328,203 \$244,317 \$170,778	\$9,182 \$207,873 \$519,589 \$312,285 \$99,207 \$28,122 \$7,289 \$3,292 \$442 \$1,187,282 24% 18-23 \$11,209 \$212,270 \$550,703 \$463,359 \$362,072 \$386,667 \$318,600 \$224,475 \$159,079	\$7,686 \$136,683 \$276,503 \$159,529 \$69,010 \$17,493 \$7,262 \$1,726 \$687 \$676,580 14% 24-29 \$11,447 \$143,815 \$316,744 \$331,272 \$394,453 \$506,791 \$476,068 \$328,102 \$321,465	\$3,004 \$63,306 \$144,275 \$87,365 \$22,125 \$5,503 \$0 \$475 \$0 \$326,053 7% 30+ \$3,244 \$66,254 \$163,978 \$181,753 \$181,099 \$198,408 \$176,850 \$118,822 \$92,966	\$43,841 \$857,403 \$2,276,465 \$1,286,173 \$349,810 \$114,825 \$38,062 \$14,793 \$1,919 \$4,983,293 100% All \$53,494 \$879,213 \$2,414,803 \$1,947,926 \$1,517,101 \$1,646,682 \$1,476,881 \$1,041,142 \$844,917

Appendix E: Fall Term 2013 - Data by Family Type, Income and Credit Level

MNSCU State Colleges

Number of Students Receiving the Part-Time Pilot Funds: Fall Term 2013

Number of Students		, tile i ait		t i dilasi i			
Dependent Students	1-2 credits	3-5	6-8	9-11	12-14	15+	All
Less Than \$10,000	0	1	5	1	8	0	15
\$10,000 to \$19,999	0	0	10	9	23	0	42
\$20,000 to \$29,999	0	16	80	90	220	0	406
\$30,000 to \$39,999	0	50	252	306	643	0	1251
\$40,000 to \$49,999	0	56	267	377	750	0	1450
\$50,000 to \$59,999	0	43	229	330	777	0	1379
\$60,000 to \$69,999	0	34	196	267	627	0	1124
\$70,000 to \$79,999	0	17	116	139	333	0	605
\$80,000 or More	0	17	90	102	255	0	464
Total	0	234	1245	1621	3636	0	6736
Independent Students	1-2			0.44	10.11	4 = .	
with Children	credits	3-5	6-8	9-11	12-14	15+	All
Less Than \$10,000	0	0	0	0	1	0	1
\$10,000 to \$19,999	0	0	2	3	0	0	5
\$20,000 to \$29,999	0	6	16	8	7	0	37
\$30,000 to \$39,999	0	23	101	54	36	0	214
\$40,000 to \$49,999	0	22	135	88	79	0	324
\$50,000 to \$59,999	0	44	215	119	150	0	528
\$60,000 to \$69,999	0	21	210	125	145	0	501
\$70,000 to \$79,999	0	22	176	78	90	0	366
\$80,000 or More	0	23	146	70	57	0	296
Total	0	161	1001	545	565	0	2272
Independent Students	1-2	3-5	6-8	9-11	12 14	15+	All
No Children	credits	3-3	0-0	9-11	12-14	15+	All
Less Than \$10,000	0	4					
		4	29	29	40	0	102
\$10,000 to \$19,999	0	123	29 622	29 514	40 725	0	102 1984
\$10,000 to \$19,999 \$20,000 to \$29,999	0	•	_				
	ł	123	622	514	725	0	1984
\$20,000 to \$29,999	0	123 132	622 768	514 441	725 610	0	1984 1951
\$20,000 to \$29,999 \$30,000 to \$39,999	0	123 132 63	622 768 463	514 441 237	725 610 258	0 0 0	1984 1951 1021
\$20,000 to \$29,999 \$30,000 to \$39,999 \$40,000 to \$49,999	0 0 0	123 132 63 20	622 768 463 121	514 441 237 87	725 610 258 96	0 0 0 0	1984 1951 1021 324
\$20,000 to \$29,999 \$30,000 to \$39,999 \$40,000 to \$49,999 \$50,000 to \$59,999	0 0 0 0	123 132 63 20 9	622 768 463 121 40	514 441 237 87 25	725 610 258 96 32	0 0 0 0	1984 1951 1021 324 106
\$20,000 to \$29,999 \$30,000 to \$39,999 \$40,000 to \$49,999 \$50,000 to \$59,999 \$60,000 to \$69,999	0 0 0 0	123 132 63 20 9	622 768 463 121 40	514 441 237 87 25 6	725 610 258 96 32 4	0 0 0 0 0	1984 1951 1021 324 106 30
\$20,000 to \$29,999 \$30,000 to \$39,999 \$40,000 to \$49,999 \$50,000 to \$59,999 \$60,000 to \$69,999 \$70,000 to \$79,999	0 0 0 0 0	123 132 63 20 9 1	622 768 463 121 40 19	514 441 237 87 25 6	725 610 258 96 32 4	0 0 0 0 0 0	1984 1951 1021 324 106 30 20
\$20,000 to \$29,999 \$30,000 to \$39,999 \$40,000 to \$49,999 \$50,000 to \$59,999 \$60,000 to \$69,999 \$70,000 to \$79,999 \$80,000 or More	0 0 0 0 0 0	123 132 63 20 9 1 2 1 355	622 768 463 121 40 19 12 2 2076	514 441 237 87 25 6 3 1 1343	725 610 258 96 32 4 3 2	0 0 0 0 0 0 0	1984 1951 1021 324 106 30 20 6
\$20,000 to \$29,999 \$30,000 to \$39,999 \$40,000 to \$49,999 \$50,000 to \$59,999 \$60,000 to \$69,999 \$70,000 to \$79,999 \$80,000 or More	0 0 0 0 0 0 0	123 132 63 20 9 1 2	622 768 463 121 40 19 12	514 441 237 87 25 6 3	725 610 258 96 32 4 3	0 0 0 0 0 0 0	1984 1951 1021 324 106 30 20
\$20,000 to \$29,999 \$30,000 to \$39,999 \$40,000 to \$49,999 \$50,000 to \$59,999 \$60,000 to \$69,999 \$70,000 to \$79,999 \$80,000 or More	0 0 0 0 0 0 0 0	123 132 63 20 9 1 2 1 355	622 768 463 121 40 19 12 2 2076	514 441 237 87 25 6 3 1 1343	725 610 258 96 32 4 3 2	0 0 0 0 0 0 0	1984 1951 1021 324 106 30 20 6
\$20,000 to \$29,999 \$30,000 to \$39,999 \$40,000 to \$49,999 \$50,000 to \$59,999 \$60,000 to \$69,999 \$70,000 to \$79,999 \$80,000 or More Total	0 0 0 0 0 0 0 0 1-2 credits	123 132 63 20 9 1 2 1 355	622 768 463 121 40 19 12 2 2076	514 441 237 87 25 6 3 1 1343	725 610 258 96 32 4 3 2 1770	0 0 0 0 0 0 0 0 0	1984 1951 1021 324 106 30 20 6 5544
\$20,000 to \$29,999 \$30,000 to \$39,999 \$40,000 to \$49,999 \$50,000 to \$59,999 \$60,000 to \$69,999 \$70,000 to \$79,999 \$80,000 or More Total Total Less Than \$10,000 \$10,000 to \$19,999 \$20,000 to \$29,999	0 0 0 0 0 0 0 0 1-2 credits	123 132 63 20 9 1 2 1 355	622 768 463 121 40 19 12 2 2076 6-8	514 441 237 87 25 6 3 1 1343 9-11	725 610 258 96 32 4 3 2 1770 12-14	0 0 0 0 0 0 0 0 0 0	1984 1951 1021 324 106 30 20 6 5544 All
\$20,000 to \$29,999 \$30,000 to \$39,999 \$40,000 to \$49,999 \$50,000 to \$59,999 \$60,000 to \$69,999 \$70,000 to \$79,999 \$80,000 or More Total Total Less Than \$10,000 \$10,000 to \$19,999	0 0 0 0 0 0 0 0 1-2 credits	123 132 63 20 9 1 2 1 355 3-5	622 768 463 121 40 19 12 2 2076 6-8	514 441 237 87 25 6 3 1 1343 9-11	725 610 258 96 32 4 3 2 1770 12-14	0 0 0 0 0 0 0 0 0 0 15+	1984 1951 1021 324 106 30 20 6 5544 All
\$20,000 to \$29,999 \$30,000 to \$39,999 \$40,000 to \$49,999 \$50,000 to \$59,999 \$60,000 to \$69,999 \$70,000 to \$79,999 \$80,000 or More Total Total Less Than \$10,000 \$10,000 to \$19,999 \$20,000 to \$29,999	0 0 0 0 0 0 0 1-2 credits	123 132 63 20 9 1 2 1 355 3-5 5 123 154	622 768 463 121 40 19 12 2 2076 6-8 34 634 864	514 441 237 87 25 6 3 1 1343 9-11 30 526 539	725 610 258 96 32 4 3 2 1770 12-14 49 748 837	0 0 0 0 0 0 0 0 0 0 15+	1984 1951 1021 324 106 30 20 6 5544 All
\$20,000 to \$29,999 \$30,000 to \$39,999 \$40,000 to \$49,999 \$50,000 to \$59,999 \$60,000 to \$69,999 \$70,000 to \$79,999 \$80,000 or More Total Total Less Than \$10,000 \$10,000 to \$19,999 \$20,000 to \$29,999 \$30,000 to \$39,999	0 0 0 0 0 0 0 0 1-2 credits	123 132 63 20 9 1 2 1 355 3-5 5 123 154 136	622 768 463 121 40 19 12 2 2076 6-8 34 634 864 816 523 484	514 441 237 87 25 6 3 1 1343 9-11 30 526 539 597 552 474	725 610 258 96 32 4 3 2 1770 12-14 49 748 837 937	0 0 0 0 0 0 0 0 0 15+	1984 1951 1021 324 106 30 20 6 5544 All 118 2031 2394
\$20,000 to \$29,999 \$30,000 to \$39,999 \$40,000 to \$49,999 \$50,000 to \$59,999 \$60,000 to \$69,999 \$70,000 to \$79,999 \$80,000 or More Total Total Less Than \$10,000 \$10,000 to \$19,999 \$20,000 to \$29,999 \$30,000 to \$39,999 \$40,000 to \$49,999	0 0 0 0 0 0 0 0 1-2 credits	123 132 63 20 9 1 2 1 355 3-5 5 123 154 136 98	622 768 463 121 40 19 12 2 2076 6-8 34 634 864 816 523	514 441 237 87 25 6 3 1 1343 9-11 30 526 539 597 552	725 610 258 96 32 4 3 2 1770 12-14 49 748 837 937	0 0 0 0 0 0 0 0 0 0 15+	1984 1951 1021 324 106 30 20 6 5544 All 118 2031 2394 2486 2098
\$20,000 to \$29,999 \$30,000 to \$39,999 \$40,000 to \$49,999 \$50,000 to \$59,999 \$60,000 to \$69,999 \$70,000 to \$79,999 \$80,000 or More Total Less Than \$10,000 \$10,000 to \$19,999 \$20,000 to \$29,999 \$30,000 to \$39,999 \$40,000 to \$49,999 \$50,000 to \$59,999	0 0 0 0 0 0 0 0 1-2 credits 0 0	123 132 63 20 9 11 2 1355 3-5 5 123 154 136 98 96	622 768 463 121 40 19 12 2 2076 6-8 34 634 864 816 523 484	514 441 237 87 25 6 3 1 1343 9-11 30 526 539 597 552 474	725 610 258 96 32 4 3 2 1770 12-14 49 748 837 937 925 959	0 0 0 0 0 0 0 0 0 0 15+	1984 1951 1021 324 106 30 20 6 5544 All 118 2031 2394 2486 2098 2013
\$20,000 to \$29,999 \$30,000 to \$39,999 \$40,000 to \$49,999 \$50,000 to \$59,999 \$60,000 to \$69,999 \$70,000 to \$79,999 \$80,000 or More Total Total Less Than \$10,000 \$10,000 to \$19,999 \$20,000 to \$29,999 \$30,000 to \$39,999 \$40,000 to \$49,999 \$50,000 to \$59,999 \$60,000 to \$69,999	0 0 0 0 0 0 0 0 1-2 credits 0 0	123 132 63 20 9 1 2 1 355 3-5 5 123 154 136 98 96 56	622 768 463 121 40 19 12 2 2076 6-8 34 634 864 816 523 484 425	514 441 237 87 25 6 3 1 1343 9-11 30 526 539 597 552 474 398	725 610 258 96 32 4 3 2 1770 12-14 49 748 837 937 925 959	0 0 0 0 0 0 0 0 0 0 15+	1984 1951 1021 324 106 30 20 6 5544 All 118 2031 2394 2486 2098 2013 1655

Average Part-Time Pilot Grant MNSCU State Colleges: Fall Term 2013

Dependent Students	1-2 credits	3-5	6-8	9-11	12-14	15+	All
Less Than \$10,000		\$247	\$177	\$148	\$159		\$170
\$10,000 to \$19,999			\$317	\$164	\$134		\$184
\$20,000 to \$29,999		\$290	\$123	\$111	\$59		\$93
\$30,000 to \$39,999		\$274	\$257	\$198	\$83		\$154
\$40,000 to \$49,999		\$310	\$327	\$285	\$151		\$224
\$50,000 to \$59,999		\$303	\$385	\$363	\$217		\$283
\$60,000 to \$69,999		\$278	\$356	\$353	\$237		\$287
\$70,000 to \$79,999		\$369	\$351	\$402	\$268		\$317
\$80,000 or More		\$243	\$272	\$348	\$268		\$286
Total		\$294	\$312	\$299	\$181		\$238
Independent Students	1-2	3-5	6-8	9-11	12-14	15+	All
with Children	credits	3-3	0-8	9-11	12-14	15+	All
Less Than \$10,000					\$287		\$287
\$10,000 to \$19,999			\$166	\$172			\$170
\$20,000 to \$29,999		\$192	\$98	\$71	\$158		\$119
\$30,000 to \$39,999		\$133	\$126	\$113	\$64		\$113
\$40,000 to \$49,999		\$246	\$180	\$132	\$52		\$140
\$50,000 to \$59,999		\$226	\$229	\$194	\$116		\$189
\$60,000 to \$69,999		\$245	\$289	\$298	\$170		\$255
\$70,000 to \$79,999		\$284	\$322	\$360	\$240		\$308
\$80,000 or More		\$251	\$292	\$366	\$270		\$302
Total		\$228	\$248	\$244	\$154		\$222
Independent Students No Children	1-2 credits	3-5	6-8	9-11	12-14	15+	All
Less Than \$10,000	creates	\$159	\$242	\$213	\$88		\$170
\$10,000 to \$19,999		\$139	\$250	\$173	\$72		\$170
\$20,000 to \$19,999 \$20,000 to \$29,999		\$461	\$621	\$438	\$187		\$433
\$30,000 to \$39,999		\$300	\$500	\$564	\$292		\$450
\$40,000 to \$49,999		\$224	\$338	\$425	\$292		\$341
\$50,000 to \$59,999		\$176	\$385	\$447	\$287		\$353
\$60,000 to \$69,999		\$170	\$437	\$531	\$337		\$432
\$70,000 to \$79,999		\$146	\$264	\$305	\$278		\$261
\$80,000 to \$75,555		\$75	\$106	\$126	\$278		\$145
Total		\$328	\$452	\$353	\$161		\$327
							, -
Total	1-2		6-8		12-14	15∔	ΔΠ
Total	1-2 credits	3-5	6-8	9-11	12-14	15+	All
Total Less Than \$10,000			6-8 \$233		12-14 \$104	15+	All \$171
		3-5		9-11		15+	
Less Than \$10,000		3-5 \$177	\$233	9-11 \$211	\$104	15+	\$171
Less Than \$10,000 \$10,000 to \$19,999		3-5 \$177 \$239	\$233 \$250	9-11 \$211 \$173	\$104 \$74	15+	\$171 \$165
Less Than \$10,000 \$10,000 to \$19,999 \$20,000 to \$29,999		\$177 \$239 \$433	\$233 \$250 \$565	9-11 \$211 \$173 \$378	\$104 \$74 \$153	15+	\$171 \$165 \$370
Less Than \$10,000 \$10,000 to \$19,999 \$20,000 to \$29,999 \$30,000 to \$39,999		\$177 \$239 \$433 \$262	\$233 \$250 \$565 \$378	\$211 \$173 \$378 \$335	\$104 \$74 \$153 \$140	15+	\$171 \$165 \$370 \$272
Less Than \$10,000 \$10,000 to \$19,999 \$20,000 to \$29,999 \$30,000 to \$39,999 \$40,000 to \$49,999		\$177 \$239 \$433 \$262 \$278	\$233 \$250 \$565 \$378 \$291	\$211 \$173 \$378 \$335 \$282	\$104 \$74 \$153 \$140 \$157	15+	\$171 \$165 \$370 \$272 \$229
Less Than \$10,000 \$10,000 to \$19,999 \$20,000 to \$29,999 \$30,000 to \$39,999 \$40,000 to \$49,999 \$50,000 to \$59,999		\$177 \$239 \$433 \$262 \$278 \$256	\$233 \$250 \$565 \$378 \$291 \$316	\$211 \$173 \$378 \$335 \$282 \$325	\$104 \$74 \$153 \$140 \$157 \$204	15+	\$171 \$165 \$370 \$272 \$229 \$262
Less Than \$10,000 \$10,000 to \$19,999 \$20,000 to \$29,999 \$30,000 to \$39,999 \$40,000 to \$49,999 \$50,000 to \$59,999 \$60,000 to \$69,999		\$177 \$239 \$433 \$262 \$278 \$256 \$263	\$233 \$250 \$565 \$378 \$291 \$316 \$326	\$211 \$173 \$378 \$335 \$282 \$325 \$338	\$104 \$74 \$153 \$140 \$157 \$204 \$225	15+	\$171 \$165 \$370 \$272 \$229 \$262 \$280

Total Funds Part-Time Pilot Grant MNSCU State Colleges: Fall Term 2013

Total Fullus Fait-Till							
Dependent Students	1-2 credits	3-5	6-8	9-11	12-14	15+	All
Less Than \$10,000	\$0	\$247	\$884	\$148	\$1,268	\$0	\$2,547
\$10,000 to \$19,999	\$0	\$0	\$3,171	\$1,476	\$3,090	\$0	\$7,737
\$20,000 to \$29,999	\$0	\$4,647	\$9,874	\$10,027	\$13,008	\$0	\$37,556
\$30,000 to \$39,999	\$0	\$13,723	\$64,711	\$60,559	\$53,462	\$0	\$192,455
\$40,000 to \$49,999	\$0	\$17,372	\$87,180	\$107,264	\$112,926	\$0	\$324,743
\$50,000 to \$59,999	\$0	\$13,017	\$88,178	\$119,741	\$168,690	\$0	\$389,626
\$60,000 to \$69,999	\$0	\$9,448	\$69,788	\$94,143	\$148,897	\$0	\$322,276
\$70,000 to \$79,999	\$0	\$6,269	\$40,666	\$55,821	\$89,116	\$0	\$191,872
\$80,000 or More	\$0	\$4,130	\$24,494	\$35,487	\$68,442	\$0	\$132,552
Total	\$0	\$68,852	\$388,946	\$484,665	\$658,901	\$0	\$1,601,363
	0%	4%	24%	30%	41%	0%	100%
Independent Students							
with Children	1-2 credits	3-5	6-8	9-11	12-14	15+	All
Less Than \$10,000	\$0	\$0	\$0	\$0	\$287	\$0	\$287
\$10,000 to \$19,999	\$0	\$0 \$0	\$333	\$517	\$287	\$0 \$0	\$850
\$20,000 to \$19,999 \$20,000 to \$29,999	\$0	\$1,152	\$1,574	\$571	\$1,108	\$0 \$0	\$4,404
\$30,000 to \$39,999	\$0	\$3,064	\$1,374	\$6,097	\$2,316	\$0 \$0	\$24,242
\$40,000 to \$49,999	\$0	\$5,407	\$12,763	\$11,625	\$4,109	\$0 \$0	\$45,489
\$50,000 to \$59,999	\$0	\$9,926	\$49,155	\$11,025	\$17,457	\$0 \$0	\$99,589
						\$0 \$0	
\$60,000 to \$69,999 \$70,000 to \$79,999	\$0 \$0	\$5,146	\$60,641 \$56,705	\$37,299 \$28,097	\$24,601 \$21,570	\$0 \$0	\$127,688
\$80,000 to \$79,999 \$80,000 or More		\$6,246					\$112,617
Total	\$0 \$0	\$5,781 \$36,722	\$42,698 \$248,218	\$25,586	\$15,412 \$86,860	\$0 \$0	\$89,477 \$504,642
Total	0%	336,722 7%	49%	\$132,842 26%	\$86,860 17%		3504,642
Indonesident Children	U%	170	45%	20%	17%	U%	100%
Independent Students							
No Children	1-2 credits	3-5	6-8	9-11	12-14	15+	All
Less Than \$10,000	\$0	\$637	\$7,023	\$6,171	\$3,535	\$0	\$17,366
\$10,000 to \$19,999	\$0	\$29,402	\$155,249	\$89,010	\$51,953	\$0	\$325,613
\$20,000 to \$29,999	\$0	\$60,863	\$476,756	\$193,138	\$113,854	\$0	\$844,610
\$30,000 to \$39,999	\$0	\$18,884	\$231,275	\$133,587	\$75,303	\$0	\$459,049
\$40,000 to \$49,999	\$0	\$4,484	\$40,880	\$36,935	\$28,056	\$0	\$110,356
\$50,000 to \$59,999	\$0	\$1,587	\$15,417	\$11,180	\$9,194	\$0	\$37,378
\$60,000 to \$69,999	\$0	\$134	\$8,298	\$3,189	\$1,349	\$0	\$12,969
\$70,000 to \$79,999	\$0	\$293	\$3,168	\$915	\$835	\$0	\$5,211
\$80,000 or More	\$0	\$75	\$213	\$126	\$455	\$0	\$868
Total	\$0	\$116,358	\$938,278	\$474,250	\$284,535	\$0	\$1,813,421
	0%	6%	52%	26%	16%	0%	100%
Total	1-2 credits	3-5	6-8	9-11	12-14	15+	All
Less Than \$10,000	\$0	\$884	\$7,906	\$6,320	\$5,090	\$0	\$20,200
\$10,000 to \$19,999	\$0	\$29,402	\$158,753	\$91,002	\$55,043	\$0	\$334,200
\$20,000 to \$29,999	\$0	\$66,661	\$488,204	\$203,736	\$127,970	\$0	\$886,571
\$30,000 to \$39,999	\$0	\$35,671	\$308,751	\$200,243	\$131,081	\$0	\$675,746
¢40,000 + ¢40,000	7 -						
\$40,000 to \$49,999	\$0	\$27,264	\$152,408	\$155,825	\$145,092	\$0	\$480,588
\$40,000 to \$49,999 \$50,000 to \$59,999		\$27,264 \$24,530	\$152,408 \$152,750	\$155,825 \$153,971	\$145,092 \$195,342	\$0 \$0	\$526,592
	\$0						
\$50,000 to \$59,999	\$0 \$0	\$24,530	\$152,750	\$153,971	\$195,342	\$0	\$526,592
\$50,000 to \$59,999 \$60,000 to \$69,999	\$0 \$0 \$0	\$24,530 \$14,727	\$152,750 \$138,727	\$153,971 \$134,631	\$195,342 \$174,847	\$0 \$0	\$526,592 \$462,933
\$50,000 to \$59,999 \$60,000 to \$69,999 \$70,000 to \$79,999	\$0 \$0 \$0 \$0	\$24,530 \$14,727 \$12,808	\$152,750 \$138,727 \$100,538	\$153,971 \$134,631 \$84,832	\$195,342 \$174,847 \$111,522	\$0 \$0 \$0	\$526,592 \$462,933 \$309,700

MNSCU State Universities

Number of Students Receiving the Part-Time Pilot Funds: Fall Term 2013

Dependent Students	1-2						
•	credits	3-5	6-8	9-11	12-14	15+	All
Less Than \$10,000	0	0	2	1	6	0	9
\$10,000 to \$19,999	0	0	1	0	14	0	15
\$20,000 to \$29,999	0	1	5	11	164	0	181
\$30,000 to \$39,999	0	4	20	32	463	0	519
\$40,000 to \$49,999	0	9	14	32	476	0	531
\$50,000 to \$59,999	0	6	23	39	513	0	581
\$60,000 to \$69,999	0	5	16	33	476	0	530
\$70,000 to \$79,999	0	2	18	23	375	0	418
\$80,000 or More	0	3	15	27	362	0	407
Total	0	30	114	198	2849	0	3191
Independent Students	1-2						
with Children	credits	3-5	6-8	9-11	12-14	15+	All
Less Than \$10,000	0	0	0	0	0	0	0
\$10,000 to \$19,999	0	0	1	0	0	0	1
\$20,000 to \$29,999	0	0	0	0	1	0	1
\$30,000 to \$39,999	0	8	15	5	12	0	40
\$40,000 to \$49,999	0	7	34	8	31	0	80
\$50,000 to \$59,999	0	8	40	14	16	0	78
\$60,000 to \$69,999	0	4	23	17	23	0	67
\$70,000 to \$79,999	0	5	25	14	11	0	55
\$80,000 or More	0	5	25	11	10	0	51
Total	0	37	163	69	104	0	373
Independent Students	1-2						
No Children	credits	3-5	6-8	9-11	12-14	15+	All
Less Than \$10,000	0	0	1	2	14	0	17
\$10,000 to \$19,999	0	6	70	51	239	0	366
\$20,000 to \$29,999	0	12	94	40	144	0	290
\$30,000 to \$39,999	0	19	63	27	68	0	177
\$40,000 to \$49,999	0	5	35	24	42	0	106
\$50,000 to \$59,999	0	2	10	7	14	0	33
\$60,000 to \$69,999	0	0	5	1	2	0	8
\$70,000 to \$79,999	0	0	3	1	1	0	5
\$80,000 or More	0	0	0	0	0	0	0
Total	0	44	281	153	524	0	1002

Total	1-2 credits	3-5	6-8	9-11	12-14	15+	All
Less Than \$10,000	0	0	3	3	20	0	26
\$10,000 to \$19,999	0	6	72	51	253	0	382
\$20,000 to \$29,999	0	13	99	51	309	0	472
\$30,000 to \$39,999	0	31	98	64	543	0	736
\$40,000 to \$49,999	0	21	83	64	549	0	717
\$50,000 to \$59,999	0	16	73	60	543	0	692
\$60,000 to \$69,999	0	9	44	51	501	0	605
\$70,000 to \$79,999	0	7	46	38	387	0	478
\$80,000 or More	0	8	40	38	372	0	458
Total	0	111	558	420	3477	0	4566

Average Part-Time Pilot Grant MNSCU State Universities: Fall Term 2013

Dependent Students	1-2 credits	3-5	6-8	9-11	12-14	15+	All
Less Than \$10,000			\$485	\$133	\$153		\$225
\$10,000 to \$19,999			\$433		\$89		\$112
\$20,000 to \$29,999		\$417	\$57	\$299	\$71		\$86
\$30,000 to \$39,999		\$295	\$288	\$204	\$91		\$107
\$40,000 to \$49,999		\$260	\$496	\$390	\$159		\$183
\$50,000 to \$59,999		\$447	\$492	\$540	\$225		\$259
\$60,000 to \$69,999		\$381	\$406	\$520	\$269		\$290
\$70,000 to \$79,999		\$194	\$489	\$568	\$292		\$315
\$80,000 or More		\$143	\$447	\$409	\$316		\$326
Total		\$311	\$418	\$428	\$210		\$232
Independent Students	1-2						
with Children	credits	3-5	6-8	9-11	12-14	15+	All
Less Than \$10,000							
\$10,000 to \$19,999			\$457				\$457
\$20,000 to \$29,999					\$193		\$193
\$30,000 to \$39,999		\$174	\$125	\$170	\$69		\$124
\$40,000 to \$49,999		\$239	\$239	\$244	\$68		\$173
\$50,000 to \$59,999		\$266	\$294	\$222	\$136		\$246
\$60,000 to \$69,999		\$402	\$403	\$404	\$226		\$342
\$70,000 to \$79,999		\$237	\$512	\$630	\$286		\$472
\$80,000 or More		\$204	\$547	\$573	\$306		\$472
Total		\$243	\$356	\$404	\$161		\$299
Independent Students	1-2						
No Children	credits	3-5	6-8	9-11	12-14	15+	All
Less Than \$10,000			\$286	\$26	\$84		\$89
\$10,000 to \$19,999		\$307	\$227	\$150	\$71		\$116
\$20,000 to \$29,999		\$583	\$678	\$436	\$206		\$406
\$30,000 to \$39,999		\$372	\$662	\$683	\$317		\$501
\$40,000 to \$49,999		\$158	\$422	\$489	\$348		\$395
\$50,000 to \$59,999		\$408	\$407	\$535	\$346		\$408
\$60,000 to \$69,999			\$514	\$647	\$247		\$464
\$70,000 to \$79,999			\$356	\$753	\$197		\$404
\$80,000 or More							
Total		\$398	\$513	\$395	\$171		\$311

Total	1-2 credits	3-5	6-8	9-11	12-14	15+	All
Less Than \$10,000			\$419	\$62	\$105		\$136
\$10,000 to \$19,999		\$307	\$233	\$150	\$72		\$116
\$20,000 to \$29,999		\$571	\$647	\$406	\$134		\$283
\$30,000 to \$39,999		\$311	\$503	\$403	\$119		\$203
\$40,000 to \$49,999		\$229	\$359	\$409	\$168		\$214
\$50,000 to \$59,999		\$352	\$372	\$465	\$226		\$265
\$60,000 to \$69,999		\$390	\$417	\$484	\$267		\$298
\$70,000 to \$79,999		\$224	\$493	\$596	\$292		\$334
\$80,000 or More		\$182	\$510	\$456	\$316		\$342
Total		\$323	\$448	\$412	\$203		\$255

Total Funds Part-Time Pilot Grant MNSCU State Universities: Fall Term 2013

	1-2			Omversi			
Dependent Students	credits	3-5	6-8	9-11	12-14	15+	All
Less Than \$10,000	\$0	\$0	\$970	\$133	\$921	\$0	\$2,024
\$10,000 to \$19,999	\$0	\$0	\$433	\$0	\$1,242	\$0	\$1,675
\$20,000 to \$29,999	\$0	\$417	\$284	\$3,293	\$11,562	\$0	\$15,556
\$30,000 to \$39,999	\$0	\$1,181	\$5,751	\$6,519	\$42,041	\$0	\$55,493
\$40,000 to \$49,999	\$0	\$2,341	\$6,943	\$12,491	\$75,639	\$0	\$97,413
\$50,000 to \$59,999	\$0	\$2,682	\$11,309	\$21,063	\$115,640	\$0	\$150,693
\$60,000 to \$69,999	\$0	\$1,904	\$6,503	\$17,144	\$127,907	\$0	\$153,458
\$70,000 to \$79,999	\$0	\$388	\$8,793	\$13,071	\$109,469	\$0	\$131,721
\$80,000 or More	\$0	\$430	\$6,706	\$11,049	\$114,496	\$0	\$132,681
Total	\$0	\$9,343	\$47,693	\$84,762	\$598,917	\$0	\$740,715
	0%	1%	6%	11%	81%	0%	100%
Independent Students	1-2						
with Children	credits	3-5	6-8	9-11	12-14	15+	All
Less Than \$10,000	\$0	\$0	\$0	\$0	\$0	\$0	\$0
\$10,000 to \$19,999	\$0	\$0	\$457	\$0	\$0	\$0	\$457
\$20,000 to \$29,999	\$0	\$0	\$0	\$0	\$193	\$0	\$193
\$30,000 to \$39,999	\$0	\$1,396	\$1,882	\$848	\$826	\$0	\$4,953
\$40,000 to \$49,999	\$0	\$1,670	\$8,133	\$1,950	\$2,095	\$0	\$13,849
\$50,000 to \$59,999	\$0	\$2,127	\$11,761	\$3,110	\$2,033	\$0	\$19,181
\$60,000 to \$69,999	\$0	\$1,610	\$9,273	\$6,869	\$5,194	\$0	\$22,947
\$70,000 to \$79,999	\$0	\$1,183	\$12,808	\$8,822	\$3,150	\$0	\$25,963
\$80,000 to \$75,555	\$0	\$1,183	\$13,683	\$6,298	\$3,150	\$0	\$23,963
Total	\$0 \$0	\$9,009	\$57,997	\$27,897	\$16,701	\$0 \$0	\$111,603
Total	0%	39,009	52%	25%	15%	0%	100%
Independent Students	1-2	070	32/0	25/0	13/0	7,0	100/0
No Children	credits	3-5	6-8	9-11	12-14	15+	All
Less Than \$10,000	\$0	\$0	\$286	\$51	\$1,171	\$0	\$1,509
\$10,000 to \$19,999	\$0	\$1,845	\$15,869	\$7,649	\$16,962	\$0	\$42,324
\$20,000 to \$29,999	\$0	\$7,002	\$63,727	\$17,439	\$29,629	\$0	\$117,796
\$30,000 to \$39,999	\$0	\$7,002	\$41,696	\$17,439	\$23,023	\$0	\$88,750
\$40,000 to \$49,999	\$0	\$7,000	\$14,758	\$11,746	\$14,611	\$0	\$41,907
\$50,000 to \$59,999	\$0	\$815	\$4,073	\$3,748	\$4,843	\$0	\$13,479
\$60,000 to \$69,999	\$0 \$0	\$0	\$2,571	\$647	\$4,645 \$494	\$0 \$0	\$13,479
\$70,000 to \$79,999	\$0	\$0 \$0	\$1,068	\$753	\$197	\$0	\$3,711
\$80,000 to \$75,555	\$0	\$0 \$0	\$1,008	\$733 \$0	\$197	\$0	\$2,018
Total	\$0 \$0	\$17,520	\$144,048	\$60,471	\$89,456	\$0	\$311,495
Total	0%	6%	46%	19%	29%	0%	100%
	1-2	5,0				9 ,0	
Total	credits	3-5	6-8	9-11	12-14	15+	All
Less Than \$10,000							
	\$0 \$0	\$0 \$1.845	\$1,256	\$185 \$7.640	\$2,092	\$0 \$0	\$3,533
\$10,000 to \$19,999	\$0 \$0	\$1,845	\$16,759	\$7,649	\$18,204	\$0 \$0	\$44,456
\$20,000 to \$29,999		\$7,419	\$64,011	\$20,731	\$41,384	\$0 \$0	\$133,546
\$30,000 to \$39,999	\$0 \$0	\$9,643	\$49,330	\$25,805	\$64,416	\$0 \$0	\$149,195
\$40,000 to \$49,999	\$0 \$0	\$4,803	\$29,834	\$26,187	\$92,345	\$0 \$0	\$153,169
\$50,000 to \$59,999	\$0 \$0	\$5,624	\$27,143	\$27,920	\$122,665		\$183,353
\$60,000 to \$69,999		\$3,513	\$18,347	\$24,660	\$133,596	\$0 \$0	\$180,116
\$70,000 to \$79,999	\$0 \$0	\$1,571	\$22,669	\$22,645	\$112,816	\$0 \$0	\$159,702
\$80,000 or More	\$0 \$0	\$1,453	\$20,388	\$17,346	\$117,555	\$0 \$0	\$156,743
Total	\$0 0%	\$35,872 3%	\$249,738 21%	\$173,129 15%	\$705,074 61%	\$0 0%	\$1,163,813 100%

Part-Time Pilot MNSCU Totals

Number of Students Receiving the Part-Time Pilot Funds: Fall Term 2013

	1-2						
Dependent Students	credits	3-5	6-8	9-11	12-14	15+	All
Less Than \$10,000	0	1	7	2	14	0	24
\$10,000 to \$19,999	0	0	11	9	37	0	57
\$20,000 to \$29,999	0	17	85	101	384	0	587
\$30,000 to \$39,999	0	54	272	338	1106	0	1770
\$40,000 to \$49,999	0	65	281	409	1226	0	1981
\$50,000 to \$59,999	0	49	252	369	1290	0	1960
\$60,000 to \$69,999	0	39	212	300	1103	0	1654
\$70,000 to \$79,999	0	19	134	162	708	0	1023
\$80,000 or More	0	20	105	129	617	0	871
Total	0	264	1359	1819	6485	0	9927
Independent Students	1-2						
with Children	credits	3-5	6-8	9-11	12-14	15+	All
Less Than \$10,000	0	0	0	0	1	0	1
\$10,000 to \$19,999	0	0	3	3	0	0	6
\$20,000 to \$29,999	0	6	16	8	8	0	38
\$30,000 to \$39,999	0	31	116	59	48	0	254
\$40,000 to \$49,999	0	29	169	96	110	0	404
\$50,000 to \$59,999	0	52	255	133	166	0	606
\$60,000 to \$69,999	0	25	233	142	168	0	568
\$70,000 to \$79,999	0	27	201	92	101	0	421
\$80,000 or More	0	28	171	81	67	0	347
Total	0	198	1164	614	669	0	2645
Independent Students	1-2						
No Children	credits	3-5	6-8	9-11	12-14	15+	All
Less Than \$10,000	0	4	30	31	54	0	119
\$10,000 to \$19,999	0	129	692	565	964	0	2350
\$20,000 to \$29,999	0	144	862	481	754	0	2241
\$30,000 to \$39,999	0	82	526	264	326	0	1198
\$40,000 to \$49,999	0	25	156	111	138	0	430
\$50,000 to \$59,999	0	11	50	32	46	0	139
\$60,000 to \$69,999	0	1	24	7	6	0	38
\$70,000 to \$79,999	0	2	15	4	4	0	25
\$80,000 or More	0	1	2	1	2	0	6
Total	0	399	2357	1496	2294	0	6546

Total	1-2 credits	3-5	6-8	9-11	12-14	15+	All
Less Than \$10,000	0	5	37	33	69	0	144
\$10,000 to \$19,999	0	129	706	577	1001	0	2413
\$20,000 to \$29,999	0	167	963	590	1146	0	2866
\$30,000 to \$39,999	0	167	914	661	1480	0	3222
\$40,000 to \$49,999	0	119	606	616	1474	0	2815
\$50,000 to \$59,999	0	112	557	534	1502	0	2705
\$60,000 to \$69,999	0	65	469	449	1277	0	2260
\$70,000 to \$79,999	0	48	350	258	813	0	1469
\$80,000 or More	0	49	278	211	686	0	1224
Total	0	861	4880	3929	9448	0	19118

Average Part-Time Pilot Grant MNSCU: Fall Term 2013

Dependent Students	1-2 credits	3-5	6-8	9-11	12-14	15+	All
Less Than \$10,000	creares	\$247	\$265	\$141	\$156	13.	\$190
\$10,000 to \$19,999		,	\$328	\$164	\$117		\$165
\$20,000 to \$29,999		\$298	\$120	\$132	\$64		\$90
\$30,000 to \$39,999		\$276	\$259	\$198	\$86		\$140
\$40,000 to \$49,999		\$303	\$335	\$293	\$154		\$213
\$50,000 to \$59,999		\$320	\$395	\$382	\$220		\$276
\$60,000 to \$69,999		\$291	\$360	\$371	\$251		\$288
\$70,000 to \$79,999		\$350	\$369	\$425	\$280		\$316
\$80,000 or More		\$228	\$297	\$361	\$296		\$305
Total		\$296	\$321	\$313	\$194		\$236
Independent Students	1-2						
with Children	credits	3-5	6-8	9-11	12-14	15+	All
Less Than \$10,000					\$287		\$287
\$10,000 to \$19,999			\$263	\$172	#DIV/0!		\$218
\$20,000 to \$29,999		\$192	\$98	\$71	\$163		\$121
\$30,000 to \$39,999		\$144	\$126	\$118	\$65		\$115
\$40,000 to \$49,999		\$244	\$192	\$141	\$56		\$147
\$50,000 to \$59,999		\$232	\$239	\$197	\$118		\$196
\$60,000 to \$69,999		\$270	\$300	\$311	\$177		\$265
\$70,000 to \$79,999		\$275	\$346	\$401	\$245		\$329
\$80,000 or More		\$243	\$330	\$394	\$276		\$327
Total		\$231	\$263	\$262	\$155		\$233
Independent Students	1-2						
No Children	credits	3-5	6-8	9-11	12-14	15+	All
Less Than \$10,000		\$159	\$244	\$201	\$87		\$159
\$10,000 to \$19,999		\$242	\$247	\$171	\$71		\$157
\$20,000 to \$29,999		\$471	\$627	\$438	\$190		\$429
\$30,000 to \$39,999		\$316	\$519	\$576	\$297		\$457
\$40,000 to \$49,999		\$211	\$357	\$439	\$309		\$354
\$50,000 to \$59,999		\$218	\$390	\$467	\$305		\$366
\$60,000 to \$69,999		\$134	\$453	\$548	\$307		\$439
\$70,000 to \$79,999		\$146	\$282	\$417	\$258		\$289
\$80,000 or More		\$75	\$106	\$126	\$227		\$145
Total		\$336	\$459	\$357	\$163		\$325

Total	1-2						
Total	credits	3-5	6-8	9-11	12-14	15+	All
Less Than \$10,000		\$177	\$248	\$197	\$104		\$165
\$10,000 to \$19,999		\$242	\$249	\$171	\$73		\$157
\$20,000 to \$29,999		\$444	\$573	\$380	\$148		\$356
\$30,000 to \$39,999		\$271	\$392	\$342	\$132		\$256
\$40,000 to \$49,999		\$269	\$301	\$295	\$161		\$225
\$50,000 to \$59,999		\$269	\$323	\$341	\$212		\$262
\$60,000 to \$69,999		\$281	\$335	\$355	\$242		\$285
\$70,000 to \$79,999		\$300	\$352	\$417	\$276		\$320
\$80,000 or More		\$233	\$316	\$372	\$294		\$310
Total		\$299	\$374	\$322	\$184		\$266

Total Funds Part-Time Pilot Grant MNSCU: Fall Term 2013

Total Fallas Falt T		Static IVIII	loco. ran	101111202			
	1-2					4-	
Dependent Students	credits	3-5	6-8	9-11	12-14	15+	All
Less Than \$10,000	\$0	\$247	\$1,854	\$281	\$2,189	\$0	\$4,571
\$10,000 to \$19,999	\$0	\$0	\$3,604	\$1,476	\$4,333	\$0	\$9,412
\$20,000 to \$29,999	\$0	\$5,064	\$10,159	\$13,320	\$24,571	\$0	\$53,113
\$30,000 to \$39,999	\$0	\$14,904	\$70,462	\$67,078	\$95,503	\$0	\$247,947
\$40,000 to \$49,999	\$0	\$19,713	\$94,124	\$119,755	\$188,565	\$0	\$422,156
\$50,000 to \$59,999	\$0	\$15,698	\$99,487	\$140,804	\$284,330	\$0	\$540,319
\$60,000 to \$69,999	\$0	\$11,352	\$76,291	\$111,287	\$276,805	\$0	\$475,734
\$70,000 to \$79,999	\$0	\$6,657	\$49,459	\$68,891	\$198,585	\$0	\$323,593
\$80,000 or More	\$0	\$4,560	\$31,199	\$46,535	\$182,938	\$0	\$265,233
Total	\$0	\$78,195	\$436,639	\$569,427	\$1,257,817	\$0	\$2,342,078
	0%	3%	19%	24%	54%	0%	100%
Independent Students	1-2						
with Children	credits	3-5	6-8	9-11	12-14	15+	All
Less Than \$10,000	\$0	\$0	\$0	\$0	\$287	\$0	\$287
\$10,000 to \$19,999	\$0	\$0	\$790	\$517	\$0	\$0	\$1,306
\$20,000 to \$29,999	\$0	\$1,152	\$1,574	\$571	\$1,301	\$0	\$4,598
\$30,000 to \$39,999	\$0	\$4,460	\$14,647	\$6,945	\$3,142	\$0	\$29,195
\$40,000 to \$49,999	\$0	\$7,078	\$32,480	\$13,575	\$6,204	\$0	\$59,337
\$50,000 to \$59,999	\$0	\$12,054	\$60,916	\$26,159	\$19,640	\$0	\$118,769
\$60,000 to \$69,999	\$0	\$6,755	\$69,915	\$44,169	\$29,796	\$0	\$150,634
\$70,000 to \$79,999	\$0	\$7,429	\$69,512	\$36,919	\$24,720	\$0	\$138,580
\$80,000 or More	\$0	\$6,803	\$56,380	\$31,884	\$18,471	\$0	\$113,539
Total	\$0	\$45,730	\$306,215	\$160,739	\$103,561	\$0	\$616,245
	0%	7%	50%	26%	17%	0%	100%
Independent Students	1-2						
No Children	credits	3-5	6-8	9-11	12-14	15+	All
Less Than \$10,000	\$0	\$637	\$7,309	\$6,223	\$4,707	\$0	\$18,875
\$10,000 to \$19,999	\$0	\$31,247	\$171,118	\$96,658	\$68,915	\$0	\$367,938
\$20,000 to \$29,999	\$0	\$67,865	\$540,483	\$210,576	\$143,483	\$0	\$962,406
\$30,000 to \$39,999	\$0	\$25,951	\$272,971	\$152,025	\$96,853	\$0	\$547,799
\$40,000 to \$49,999	\$0	\$5,276	\$55,638	\$48,681	\$42,668	\$0	\$152,264
\$50,000 to \$59,999	\$0	\$2,402	\$19,489	\$14,928	\$14,037	\$0	\$50,857
\$60,000 to \$69,999	\$0	\$134	\$10,869	\$3,836	\$1,843	\$0	\$16,681
\$70,000 to \$79,999	\$0	\$293	\$4,236	\$1,668	\$1,032	\$0	\$7,229
\$80,000 or More	\$0	\$75	\$213	\$126	\$455	\$0	\$868
Total	\$0	\$133,878	\$1,082,326	\$534,721	\$373,991	\$0	\$2,124,916
	0%	6%	51%	25%	18%	0%	100%
	1-2						
Total			6.0	9-11	12-14	15+	All
	credits	3-5	6-8	9-11			
Less Than \$10,000	credits \$0	3-5 \$884	\$9,163	\$6,504	\$7,182	\$0	\$23,733
						\$0 \$0	\$23,733 \$378,656
Less Than \$10,000	\$0	\$884	\$9,163	\$6,504	\$7,182		
Less Than \$10,000 \$10,000 to \$19,999	\$0 \$0	\$884 \$31,247	\$9,163 \$175,512	\$6,504 \$98,651	\$7,182 \$73,247	\$0	\$378,656
Less Than \$10,000 \$10,000 to \$19,999 \$20,000 to \$29,999	\$0 \$0 \$0	\$884 \$31,247 \$74,080	\$9,163 \$175,512 \$552,215	\$6,504 \$98,651 \$224,467	\$7,182 \$73,247 \$169,354	\$0 \$0	\$378,656 \$1,020,117
Less Than \$10,000 \$10,000 to \$19,999 \$20,000 to \$29,999 \$30,000 to \$39,999	\$0 \$0 \$0 \$0	\$884 \$31,247 \$74,080 \$45,314	\$9,163 \$175,512 \$552,215 \$358,081	\$6,504 \$98,651 \$224,467 \$226,048	\$7,182 \$73,247 \$169,354 \$195,498	\$0 \$0 \$0	\$378,656 \$1,020,117 \$824,941
Less Than \$10,000 \$10,000 to \$19,999 \$20,000 to \$29,999 \$30,000 to \$39,999 \$40,000 to \$49,999	\$0 \$0 \$0 \$0 \$0	\$884 \$31,247 \$74,080 \$45,314 \$32,067	\$9,163 \$175,512 \$552,215 \$358,081 \$182,242	\$6,504 \$98,651 \$224,467 \$226,048 \$182,012 \$181,891 \$159,291	\$7,182 \$73,247 \$169,354 \$195,498 \$237,436	\$0 \$0 \$0 \$0	\$378,656 \$1,020,117 \$824,941 \$633,757
Less Than \$10,000 \$10,000 to \$19,999 \$20,000 to \$29,999 \$30,000 to \$39,999 \$40,000 to \$49,999 \$50,000 to \$59,999	\$0 \$0 \$0 \$0 \$0 \$0 \$0	\$884 \$31,247 \$74,080 \$45,314 \$32,067 \$30,154	\$9,163 \$175,512 \$552,215 \$358,081 \$182,242 \$179,893	\$6,504 \$98,651 \$224,467 \$226,048 \$182,012 \$181,891	\$7,182 \$73,247 \$169,354 \$195,498 \$237,436 \$318,007	\$0 \$0 \$0 \$0 \$0	\$378,656 \$1,020,117 \$824,941 \$633,757 \$709,945
Less Than \$10,000 \$10,000 to \$19,999 \$20,000 to \$29,999 \$30,000 to \$39,999 \$40,000 to \$49,999 \$50,000 to \$59,999 \$60,000 to \$69,999	\$0 \$0 \$0 \$0 \$0 \$0 \$0 \$0	\$884 \$31,247 \$74,080 \$45,314 \$32,067 \$30,154 \$18,241	\$9,163 \$175,512 \$552,215 \$358,081 \$182,242 \$179,893 \$157,074	\$6,504 \$98,651 \$224,467 \$226,048 \$182,012 \$181,891 \$159,291	\$7,182 \$73,247 \$169,354 \$195,498 \$237,436 \$318,007 \$308,443	\$0 \$0 \$0 \$0 \$0 \$0 \$0	\$378,656 \$1,020,117 \$824,941 \$633,757 \$709,945 \$643,049
Less Than \$10,000 \$10,000 to \$19,999 \$20,000 to \$29,999 \$30,000 to \$39,999 \$40,000 to \$49,999 \$50,000 to \$59,999 \$60,000 to \$69,999 \$70,000 to \$79,999	\$0 \$0 \$0 \$0 \$0 \$0 \$0 \$0 \$0	\$884 \$31,247 \$74,080 \$45,314 \$32,067 \$30,154 \$18,241 \$14,379	\$9,163 \$175,512 \$552,215 \$358,081 \$182,242 \$179,893 \$157,074 \$123,207	\$6,504 \$98,651 \$224,467 \$226,048 \$182,012 \$181,891 \$159,291 \$107,478	\$7,182 \$73,247 \$169,354 \$195,498 \$237,436 \$318,007 \$308,443 \$224,338	\$0 \$0 \$0 \$0 \$0 \$0 \$0 \$0	\$378,656 \$1,020,117 \$824,941 \$633,757 \$709,945 \$643,049 \$469,402

Appendix F: Spring Term 2014 - Data by Family Type, Income and Credit Level

MNSCU State Colleges

Number of Students Receiving the Part-Time Pilot Funds: Spring Term 2014

Number of Students		, the rait	111110 1 110	t i diidsi c	pring ici	2017	
Dependent Students	1-2 credits	3-5	6-8	9-11	12-14	15+	All
Less Than \$10,000	0	0	3	2	5	0	10
\$10,000 to \$19,999	0	4	4	8	16	0	32
\$20,000 to \$29,999	0	17	86	95	167	0	365
\$30,000 to \$39,999	0	63	271	298	567	0	1199
\$40,000 to \$49,999	0	57	275	342	677	0	1351
\$50,000 to \$59,999	0	64	254	338	641	0	1297
\$60,000 to \$69,999	0	54	213	253	527	0	1047
\$70,000 to \$79,999	0	18	111	136	259	0	524
\$80,000 or More	0	22	87	100	227	0	436
Total	0	299	1304	1572	3086	0	6261
Independent Students	1-2						
with Children	credits	3-5	6-8	9-11	12-14	15+	All
Less Than \$10,000	0	0	0	0	0	0	0
\$10,000 to \$19,999	0	0	1	0	3	0	4
\$20,000 to \$29,999	0	4	14	7	8	0	33
\$30,000 to \$39,999	0	18	104	42	37	0	201
\$40,000 to \$49,999	0	28	151	58	90	0	327
\$50,000 to \$59,999	0	51	193	123	129	0	496
\$60,000 to \$69,999	0	32	203	105	122	0	462
\$70,000 to \$79,999	0	29	187	71	71	0	358
\$80,000 or More	0	30	144	57	58	0	289
Total	0	192	997	463	518	0	2170
Independent Students	1-2						
No Children	credits	3-5	6-8	9-11	12-14	15+	All
Less Than \$10,000	0	5	28	12	34	0	79
\$10,000 to \$19,999	0	117	587	438	653	0	1795
\$20,000 to \$29,999	0	150					1897
420 000 1 422 222		156	758	418	565	0	1897
\$30,000 to \$39,999	0	85	758 477	418 234	565 248	0	1044
\$30,000 to \$39,999 \$40,000 to \$49,999	0						
		85	477	234	248	0	1044
\$40,000 to \$49,999	0	85 30	477 128	234 85	248 86	0	1044 329
\$40,000 to \$49,999 \$50,000 to \$59,999	0	85 30 7	477 128 40	234 85 29	248 86 32	0 0	1044 329 108
\$40,000 to \$49,999 \$50,000 to \$59,999 \$60,000 to \$69,999	0 0 0	85 30 7 0	477 128 40 19	234 85 29 8	248 86 32 8	0 0 0	1044 329 108 35
\$40,000 to \$49,999 \$50,000 to \$59,999 \$60,000 to \$69,999 \$70,000 to \$79,999	0 0 0	85 30 7 0	477 128 40 19	234 85 29 8 3	248 86 32 8 6	0 0 0 0 0	1044 329 108 35 21
\$40,000 to \$49,999 \$50,000 to \$59,999 \$60,000 to \$69,999 \$70,000 to \$79,999 \$80,000 or More	0 0 0 0	85 30 7 0 0	477 128 40 19 12 1 2050	234 85 29 8 3 1 1228	248 86 32 8 6 2 1634	0 0 0 0 0 0	1044 329 108 35 21 4 5312
\$40,000 to \$49,999 \$50,000 to \$59,999 \$60,000 to \$69,999 \$70,000 to \$79,999 \$80,000 or More	0 0 0 0 0	85 30 7 0	477 128 40 19 12	234 85 29 8 3	248 86 32 8 6	0 0 0 0 0	1044 329 108 35 21
\$40,000 to \$49,999 \$50,000 to \$59,999 \$60,000 to \$69,999 \$70,000 to \$79,999 \$80,000 or More Total Total Less Than \$10,000	0 0 0 0 0 0 0	85 30 7 0 0 400 3-5	477 128 40 19 12 1 2050 6-8	234 85 29 8 3 1 1228	248 86 32 8 6 2 1634 12-14	0 0 0 0 0 0	1044 329 108 35 21 4 5312
\$40,000 to \$49,999 \$50,000 to \$59,999 \$60,000 to \$69,999 \$70,000 to \$79,999 \$80,000 or More Total	0 0 0 0 0 0 1-2 credits	85 30 7 0 0 400	477 128 40 19 12 1 2050	234 85 29 8 3 1 1228	248 86 32 8 6 2 1634	0 0 0 0 0 0 0 0	1044 329 108 35 21 4 5312
\$40,000 to \$49,999 \$50,000 to \$59,999 \$60,000 to \$69,999 \$70,000 to \$79,999 \$80,000 or More Total Less Than \$10,000 \$10,000 to \$19,999 \$20,000 to \$29,999	0 0 0 0 0 0 1-2 credits	85 30 7 0 0 400 3-5	477 128 40 19 12 1 2050 6-8 31 592 858	234 85 29 8 3 1 1228 9-11 14 446 520	248 86 32 8 6 2 1634 12-14 39 672 740	0 0 0 0 0 0 0 0 15+	1044 329 108 35 21 4 5312 All 89 1831 2295
\$40,000 to \$49,999 \$50,000 to \$59,999 \$60,000 to \$69,999 \$70,000 to \$79,999 \$80,000 or More Total Total Less Than \$10,000 \$10,000 to \$19,999	0 0 0 0 0 0 1-2 credits	85 30 7 0 0 400 3-5 5	477 128 40 19 12 1 2050 6-8 31 592	234 85 29 8 3 1 1228 9-11 14 446	248 86 32 8 6 2 1634 12-14 39 672	0 0 0 0 0 0 0 0 15+	1044 329 108 35 21 4 5312 All
\$40,000 to \$49,999 \$50,000 to \$59,999 \$60,000 to \$69,999 \$70,000 to \$79,999 \$80,000 or More Total Less Than \$10,000 \$10,000 to \$19,999 \$20,000 to \$29,999	0 0 0 0 0 0 1-2 credits	85 30 7 0 0 400 3-5 5 121 177	477 128 40 19 12 1 2050 6-8 31 592 858	234 85 29 8 3 1 1228 9-11 14 446 520	248 86 32 8 6 2 1634 12-14 39 672 740	0 0 0 0 0 0 0 0 15+	1044 329 108 35 21 4 5312 All 89 1831 2295
\$40,000 to \$49,999 \$50,000 to \$59,999 \$60,000 to \$69,999 \$70,000 to \$79,999 \$80,000 or More Total Total Less Than \$10,000 \$10,000 to \$19,999 \$20,000 to \$29,999 \$30,000 to \$39,999	0 0 0 0 0 0 1-2 credits	85 30 7 0 0 400 3-5 5 121 177 166	477 128 40 19 12 1 2050 6-8 31 592 858 852	234 85 29 8 3 1 1228 9-11 14 446 520 574	248 86 32 8 6 2 1634 12-14 39 672 740 852	0 0 0 0 0 0 0 0 15+	1044 329 108 35 21 4 5312 All 89 1831 2295 2444
\$40,000 to \$49,999 \$50,000 to \$59,999 \$60,000 to \$69,999 \$70,000 to \$79,999 \$80,000 or More Total Less Than \$10,000 \$10,000 to \$19,999 \$20,000 to \$29,999 \$30,000 to \$49,999	0 0 0 0 0 0 1-2 credits 0 0	85 30 7 0 0 400 3-5 5 121 177 166 115	477 128 40 19 12 1 2050 6-8 31 592 858 852 554	234 85 29 8 3 1 1228 9-11 14 446 520 574 485	248 86 32 8 6 2 1634 12-14 39 672 740 852 853	0 0 0 0 0 0 0 0 15+	1044 329 108 35 21 4 5312 All 89 1831 2295 2444 2007
\$40,000 to \$49,999 \$50,000 to \$59,999 \$60,000 to \$69,999 \$70,000 to \$79,999 \$80,000 or More Total Total Less Than \$10,000 \$10,000 to \$19,999 \$20,000 to \$29,999 \$30,000 to \$49,999 \$40,000 to \$49,999 \$50,000 to \$59,999	0 0 0 0 0 0 1-2 credits 0 0	85 30 7 0 0 400 3-5 5 121 177 166 115	477 128 40 19 12 1 2050 6-8 31 592 858 852 554 487	234 85 29 8 3 1 1228 9-11 14 446 520 574 485 490	248 86 32 8 6 2 1634 12-14 39 672 740 852 853 802	0 0 0 0 0 0 0 0 15+	1044 329 108 35 21 4 5312 All 89 1831 2295 2444 2007 1901
\$40,000 to \$49,999 \$50,000 to \$59,999 \$60,000 to \$69,999 \$70,000 to \$79,999 \$80,000 or More Total Total Less Than \$10,000 \$10,000 to \$19,999 \$20,000 to \$29,999 \$30,000 to \$39,999 \$40,000 to \$49,999 \$50,000 to \$59,999 \$60,000 to \$69,999	0 0 0 0 0 0 1-2 credits 0 0 0	85 30 7 0 0 400 3-5 5 121 177 166 115 122 86	477 128 40 19 12 1 2050 6-8 31 592 858 852 554 487 435	234 85 29 8 3 1 1228 9-11 14 446 520 574 485 490 366	248 86 32 8 6 2 1634 12-14 39 672 740 852 853 802 657	0 0 0 0 0 0 0 0 15+	1044 329 108 35 21 4 5312 All 89 1831 2295 2444 2007 1901

Average Part-Time Pilot Grant MNSCU State Colleges: Spring Term 2014

Dependent Students	1-2 credits	3-5	6-8	9-11	12-14	15+	All
Less Than \$10,000			\$265	\$189	\$75		\$155
\$10,000 to \$19,999		\$275	\$306	\$192	\$104		\$173
\$20,000 to \$29,999		\$185	\$173	\$120	\$50		\$104
\$30,000 to \$39,999		\$275	\$260	\$182	\$85		\$158
\$40,000 to \$49,999		\$330	\$356	\$275	\$153		\$232
\$50,000 to \$59,999		\$287	\$371	\$364	\$221		\$291
\$60,000 to \$69,999		\$270	\$339	\$374	\$237		\$292
\$70,000 to \$79,999		\$272	\$368	\$387	\$252		\$312
\$80,000 or More		\$153	\$322	\$346	\$257		\$285
Total		\$273	\$322	\$297	\$179		\$243
Independent Students	1-2						
with Children	credits	3-5	6-8	9-11	12-14	15+	All
Less Than \$10,000							
\$10,000 to \$19,999			\$442		\$84		\$174
\$20,000 to \$29,999		\$181	\$152	\$62	\$73		\$117
\$30,000 to \$39,999		\$138	\$120	\$104	\$29		\$102
\$40,000 to \$49,999		\$200	\$177	\$135	\$82		\$146
\$50,000 to \$59,999		\$205	\$233	\$204	\$121		\$194
\$60,000 to \$69,999		\$251	\$282	\$287	\$182		\$255
\$70,000 to \$79,999		\$263	\$328	\$391	\$207		\$311
\$80,000 or More		\$255	\$278	\$371	\$258		\$290
Total		\$222	\$246	\$252	\$148		\$222
Independent Students	1-2						
No Children	credits	3-5	6-8	9-11	12-14	15+	All
Less Than \$10,000		\$199	\$220	\$246	\$95		\$169
\$10,000 to \$19,999		\$267	\$251	\$174	\$76		\$170
\$20,000 to \$29,999		\$459	\$621	\$437	\$187		\$438
\$30,000 to \$39,999		\$333	\$496	\$550	\$289		\$446
\$40,000 to \$49,999		\$223	\$367	\$436	\$271		\$346
\$50,000 to \$59,999		\$197	\$410	\$464	\$252		\$364
\$60,000 to \$69,999			\$402	\$454	\$266		\$383
\$70,000 to \$79,999			\$236	\$277	\$285		\$256
\$80,000 or More			\$100	\$66	\$213		\$148
Total		\$350	\$456	\$363	\$163		\$336
Total	1-2	3-5	6-8	9-11	12-14	15+	All
Total	credits	3-3	0-0	J-11	12-14	13.	A''
Less Than \$10,000		\$199	\$224	\$238	\$92		\$167
\$10,000 to \$19,999		\$267	\$251	\$175	\$77		\$170
\$20,000 to \$29,999		\$426	\$568	\$374	\$155		\$380
\$30,000 to \$39,999		\$290	\$375	\$326	\$142		\$276
\$40,000 to \$49,999		\$270	\$310	\$286	\$157		\$237
\$50,000 to \$59,999		\$248	\$320	\$330	\$206		\$270
				6254	\$227		\$283
\$60,000 to \$69,999		\$263	\$315	\$351	7221		Ψ=00
\$60,000 to \$69,999 \$70,000 to \$79,999		\$263 \$267	\$315 \$339	\$351	\$243		\$311

Total Funds Part-Time Pilot Grant MNSCU State Colleges: Spring Term 2014

	c i not Grant						
Dependent Students	1-2 credits	3-5	6-8	9-11	12-14	15+	All
Less Than \$10,000	\$0	\$0	\$796	\$378	\$375	\$0	\$1,549
\$10,000 to \$19,999	\$0	\$1,100	\$1,225	\$1,536	\$1,672	\$0	\$5,533
\$20,000 to \$29,999	\$0	\$3,150	\$14,844	\$11,437	\$8,425	\$0	\$37,857
\$30,000 to \$39,999	\$0	\$17,314	\$70,362	\$54,240	\$47,921	\$0	\$189,837
\$40,000 to \$49,999	\$0	\$18,785	\$97,846	\$93,930	\$103,254	\$0	\$313,815
\$50,000 to \$59,999	\$0	\$18,378	\$94,297	\$122,977	\$141,498	\$0	\$377,150
\$60,000 to \$69,999	\$0	\$14,577	\$72,300	\$94,571	\$124,730	\$0	\$306,178
\$70,000 to \$79,999	\$0	\$4,899	\$40,794	\$52,660	\$65,365	\$0	\$163,717
\$80,000 or More	\$0	\$3,356	\$28,044	\$34,590	\$58,309	\$0	\$124,299
Total	\$0	\$81,559	\$420,509	\$466,319	\$551,549	\$0	\$1,519,936
	0%	5%	28%	31%	36%	0%	100%
Independent Students							
with Children	1-2 credits	3-5	6-8	9-11	12-14	15+	All
Less Than \$10,000	\$0	\$0	\$0	\$0	\$0	\$0	\$0
\$10,000 to \$19,999	\$0	\$0 \$0	\$442	\$0 \$0	\$253	\$0 \$0	\$695
\$20,000 to \$29,999	\$0	\$725	\$2,132	\$432	\$233 \$586	\$0 \$0	\$3,875
						\$0 \$0	
\$30,000 to \$39,999	\$0 \$0	\$2,476 \$5,612	\$12,510 \$26,751	\$4,375 \$7,839	\$1,074 \$7,402	\$0 \$0	\$20,435 \$47,604
\$40,000 to \$49,999	\$0 \$0		\$44,925		\$15,596	\$0 \$0	
\$50,000 to \$59,999	\$0	\$10,474		\$25,109	\$15,596	\$0 \$0	\$96,105 \$117,616
\$60,000 to \$69,999	\$0 \$0	\$8,024	\$57,269	\$30,143		\$0 \$0	
\$70,000 to \$79,999	\$0 \$0	\$7,629	\$61,405	\$27,776	\$14,706	\$0 \$0	\$111,516
\$80,000 or More	\$0 \$0	\$7,662	\$39,992	\$21,126	\$14,940	\$0 \$0	\$83,721
Total		\$42,602	\$245,428	\$116,800	\$76,739		\$481,568
1.1	0%	9%	51%	24%	16%	0%	100%
Independent Students							
No Children	1-2 credits	3-5	6-8	9-11	12-14	15+	All
No Children Less Than \$10,000	1-2 credits \$0	\$994	6-8 \$6,148	9-11 \$2,957	12-14 \$3,231	15+	All \$13,330
	\$0 \$0	\$994 \$31,198				\$0 \$0	
Less Than \$10,000	\$0 \$0 \$0	\$994	\$6,148	\$2,957	\$3,231	\$0	\$13,330
Less Than \$10,000 \$10,000 to \$19,999	\$0 \$0 \$0 \$0	\$994 \$31,198	\$6,148 \$147,088 \$470,405 \$236,527	\$2,957 \$76,325	\$3,231 \$49,654 \$105,612 \$71,764	\$0 \$0 \$0 \$0	\$13,330 \$304,265
Less Than \$10,000 \$10,000 to \$19,999 \$20,000 to \$29,999 \$30,000 to \$39,999 \$40,000 to \$49,999	\$0 \$0 \$0 \$0 \$0	\$994 \$31,198 \$71,547 \$28,320 \$6,686	\$6,148 \$147,088 \$470,405	\$2,957 \$76,325 \$182,595 \$128,770 \$37,039	\$3,231 \$49,654 \$105,612	\$0 \$0 \$0 \$0 \$0	\$13,330 \$304,265 \$830,158
Less Than \$10,000 \$10,000 to \$19,999 \$20,000 to \$29,999 \$30,000 to \$39,999	\$0 \$0 \$0 \$0 \$0 \$0	\$994 \$31,198 \$71,547 \$28,320 \$6,686 \$1,380	\$6,148 \$147,088 \$470,405 \$236,527 \$46,912 \$16,406	\$2,957 \$76,325 \$182,595 \$128,770 \$37,039 \$13,461	\$3,231 \$49,654 \$105,612 \$71,764 \$23,278 \$8,080	\$0 \$0 \$0 \$0 \$0 \$0 \$0	\$13,330 \$304,265 \$830,158 \$465,382 \$113,915 \$39,326
Less Than \$10,000 \$10,000 to \$19,999 \$20,000 to \$29,999 \$30,000 to \$39,999 \$40,000 to \$49,999	\$0 \$0 \$0 \$0 \$0 \$0 \$0 \$0	\$994 \$31,198 \$71,547 \$28,320 \$6,686 \$1,380 \$0	\$6,148 \$147,088 \$470,405 \$236,527 \$46,912	\$2,957 \$76,325 \$182,595 \$128,770 \$37,039	\$3,231 \$49,654 \$105,612 \$71,764 \$23,278	\$0 \$0 \$0 \$0 \$0 \$0 \$0	\$13,330 \$304,265 \$830,158 \$465,382 \$113,915
Less Than \$10,000 \$10,000 to \$19,999 \$20,000 to \$29,999 \$30,000 to \$39,999 \$40,000 to \$49,999 \$50,000 to \$59,999	\$0 \$0 \$0 \$0 \$0 \$0 \$0 \$0	\$994 \$31,198 \$71,547 \$28,320 \$6,686 \$1,380 \$0	\$6,148 \$147,088 \$470,405 \$236,527 \$46,912 \$16,406 \$7,647 \$2,826	\$2,957 \$76,325 \$182,595 \$128,770 \$37,039 \$13,461 \$3,634 \$832	\$3,231 \$49,654 \$105,612 \$71,764 \$23,278 \$8,080	\$0 \$0 \$0 \$0 \$0 \$0 \$0 \$0	\$13,330 \$304,265 \$830,158 \$465,382 \$113,915 \$39,326
Less Than \$10,000 \$10,000 to \$19,999 \$20,000 to \$29,999 \$30,000 to \$39,999 \$40,000 to \$49,999 \$50,000 to \$59,999 \$60,000 to \$69,999	\$0 \$0 \$0 \$0 \$0 \$0 \$0 \$0 \$0	\$994 \$31,198 \$71,547 \$28,320 \$6,686 \$1,380 \$0 \$0	\$6,148 \$147,088 \$470,405 \$236,527 \$46,912 \$16,406 \$7,647 \$2,826 \$100	\$2,957 \$76,325 \$182,595 \$128,770 \$37,039 \$13,461 \$3,634 \$832 \$66	\$3,231 \$49,654 \$105,612 \$71,764 \$23,278 \$8,080 \$2,131 \$1,712 \$427	\$0 \$0 \$0 \$0 \$0 \$0 \$0 \$0 \$0	\$13,330 \$304,265 \$830,158 \$465,382 \$113,915 \$39,326 \$13,412 \$5,370 \$592
Less Than \$10,000 \$10,000 to \$19,999 \$20,000 to \$29,999 \$30,000 to \$39,999 \$40,000 to \$49,999 \$50,000 to \$59,999 \$60,000 to \$69,999 \$70,000 to \$79,999	\$0 \$0 \$0 \$0 \$0 \$0 \$0 \$0	\$994 \$31,198 \$71,547 \$28,320 \$6,686 \$1,380 \$0	\$6,148 \$147,088 \$470,405 \$236,527 \$46,912 \$16,406 \$7,647 \$2,826 \$100 \$934,059	\$2,957 \$76,325 \$182,595 \$128,770 \$37,039 \$13,461 \$3,634 \$832	\$3,231 \$49,654 \$105,612 \$71,764 \$23,278 \$8,080 \$2,131 \$1,712	\$0 \$0 \$0 \$0 \$0 \$0 \$0 \$0	\$13,330 \$304,265 \$830,158 \$465,382 \$113,915 \$39,326 \$13,412 \$5,370 \$592 \$1,785,751
Less Than \$10,000 \$10,000 to \$19,999 \$20,000 to \$29,999 \$30,000 to \$39,999 \$40,000 to \$49,999 \$50,000 to \$59,999 \$60,000 to \$69,999 \$70,000 to \$79,999 \$80,000 or More	\$0 \$0 \$0 \$0 \$0 \$0 \$0 \$0 \$0	\$994 \$31,198 \$71,547 \$28,320 \$6,686 \$1,380 \$0 \$0	\$6,148 \$147,088 \$470,405 \$236,527 \$46,912 \$16,406 \$7,647 \$2,826 \$100	\$2,957 \$76,325 \$182,595 \$128,770 \$37,039 \$13,461 \$3,634 \$832 \$66	\$3,231 \$49,654 \$105,612 \$71,764 \$23,278 \$8,080 \$2,131 \$1,712 \$427	\$0 \$0 \$0 \$0 \$0 \$0 \$0 \$0 \$0	\$13,330 \$304,265 \$830,158 \$465,382 \$113,915 \$39,326 \$13,412 \$5,370 \$592
Less Than \$10,000 \$10,000 to \$19,999 \$20,000 to \$29,999 \$30,000 to \$39,999 \$40,000 to \$49,999 \$50,000 to \$59,999 \$60,000 to \$69,999 \$70,000 to \$79,999 \$80,000 or More	\$0 \$0 \$0 \$0 \$0 \$0 \$0 \$0 \$0 \$0	\$994 \$31,198 \$71,547 \$28,320 \$6,686 \$1,380 \$0 \$0 \$0	\$6,148 \$147,088 \$470,405 \$236,527 \$46,912 \$16,406 \$7,647 \$2,826 \$100 \$934,059	\$2,957 \$76,325 \$182,595 \$128,770 \$37,039 \$13,461 \$3,634 \$832 \$66 \$445,679	\$3,231 \$49,654 \$105,612 \$71,764 \$23,278 \$8,080 \$2,131 \$1,712 \$427 \$265,889	\$0 \$0 \$0 \$0 \$0 \$0 \$0 \$0 \$0 \$0	\$13,330 \$304,265 \$830,158 \$465,382 \$113,915 \$39,326 \$13,412 \$5,370 \$592 \$1,785,751
Less Than \$10,000 \$10,000 to \$19,999 \$20,000 to \$29,999 \$30,000 to \$39,999 \$40,000 to \$49,999 \$50,000 to \$59,999 \$60,000 to \$69,999 \$70,000 to \$79,999 \$80,000 or More	\$0 \$0 \$0 \$0 \$0 \$0 \$0 \$0 \$0 \$0	\$994 \$31,198 \$71,547 \$28,320 \$6,686 \$1,380 \$0 \$0 \$140,124	\$6,148 \$147,088 \$470,405 \$236,527 \$46,912 \$16,406 \$7,647 \$2,826 \$100 \$934,059 52%	\$2,957 \$76,325 \$182,595 \$128,770 \$37,039 \$13,461 \$3,634 \$832 \$66 \$445,679	\$3,231 \$49,654 \$105,612 \$71,764 \$23,278 \$8,080 \$2,131 \$1,712 \$427 \$265,889 15%	\$0 \$0 \$0 \$0 \$0 \$0 \$0 \$0 \$0 \$0	\$13,330 \$304,265 \$830,158 \$465,382 \$113,915 \$39,326 \$13,412 \$5,370 \$592 \$1,785,751
Less Than \$10,000 \$10,000 to \$19,999 \$20,000 to \$29,999 \$30,000 to \$39,999 \$40,000 to \$49,999 \$50,000 to \$59,999 \$60,000 to \$69,999 \$70,000 to \$79,999 \$80,000 or More	\$0 \$0 \$0 \$0 \$0 \$0 \$0 \$0 \$0 \$0 \$0 1-2 credits	\$994 \$31,198 \$71,547 \$28,320 \$6,686 \$1,380 \$0 \$0 \$140,124 8% 3-5	\$6,148 \$147,088 \$470,405 \$236,527 \$46,912 \$16,406 \$7,647 \$2,826 \$100 \$934,059 52% 6-8	\$2,957 \$76,325 \$182,595 \$128,770 \$37,039 \$13,461 \$3,634 \$832 \$66 \$445,679 25% 9-11	\$3,231 \$49,654 \$105,612 \$71,764 \$23,278 \$8,080 \$2,131 \$1,712 \$427 \$265,889 15%	\$0 \$0 \$0 \$0 \$0 \$0 \$0 \$0 \$0 \$0 \$0	\$13,330 \$304,265 \$830,158 \$465,382 \$113,915 \$39,326 \$13,412 \$5,370 \$592 \$1,785,751 100% All
Less Than \$10,000 \$10,000 to \$19,999 \$20,000 to \$29,999 \$30,000 to \$39,999 \$40,000 to \$49,999 \$50,000 to \$59,999 \$60,000 to \$69,999 \$70,000 to \$79,999 \$80,000 or More Total Less Than \$10,000	\$0 \$0 \$0 \$0 \$0 \$0 \$0 \$0 \$0 \$0 \$0 \$0	\$994 \$31,198 \$71,547 \$28,320 \$6,686 \$1,380 \$0 \$0 \$140,124 8% 3-5 \$994 \$32,298	\$6,148 \$147,088 \$470,405 \$236,527 \$46,912 \$16,406 \$7,647 \$2,826 \$100 \$934,059 52% 6-8 \$6,944 \$148,755	\$2,957 \$76,325 \$182,595 \$128,770 \$37,039 \$13,461 \$3,634 \$832 \$66 \$445,679 25% 9-11 \$3,335 \$77,861	\$3,231 \$49,654 \$105,612 \$71,764 \$23,278 \$8,080 \$2,131 \$1,712 \$427 \$265,889 15% 12-14 \$3,606 \$51,579	\$0 \$0 \$0 \$0 \$0 \$0 \$0 \$0 \$0 \$0 \$0	\$13,330 \$304,265 \$830,158 \$465,382 \$113,915 \$39,326 \$13,412 \$5,370 \$592 \$1,785,751 100% All \$14,880 \$310,493
Less Than \$10,000 \$10,000 to \$19,999 \$20,000 to \$29,999 \$30,000 to \$39,999 \$40,000 to \$49,999 \$50,000 to \$59,999 \$60,000 to \$69,999 \$70,000 to \$79,999 \$80,000 or More Total Less Than \$10,000 \$10,000 to \$19,999	\$0 \$0 \$0 \$0 \$0 \$0 \$0 \$0 \$0 \$0 \$0 \$0 \$0 \$0 \$0 \$0 \$0 \$0 \$0 \$0 \$0 \$0 \$0 \$0 \$0 \$0	\$994 \$31,198 \$71,547 \$28,320 \$6,686 \$1,380 \$0 \$0 \$140,124 8% 3-5 \$994	\$6,148 \$147,088 \$470,405 \$236,527 \$46,912 \$16,406 \$7,647 \$2,826 \$100 \$934,059 52% 6-8 \$6,944	\$2,957 \$76,325 \$182,595 \$128,770 \$37,039 \$13,461 \$3,634 \$832 \$66 \$445,679 25% 9-11 \$3,335 \$77,861 \$194,463	\$3,231 \$49,654 \$105,612 \$71,764 \$23,278 \$8,080 \$2,131 \$1,712 \$427 \$265,889 15% 12-14 \$3,606 \$51,579 \$114,624	\$0 \$0 \$0 \$0 \$0 \$0 \$0 \$0 \$0 \$0 \$15+	\$13,330 \$304,265 \$830,158 \$465,382 \$113,915 \$39,326 \$13,412 \$5,370 \$592 \$1,785,751 100% All \$14,880
Less Than \$10,000 \$10,000 to \$19,999 \$20,000 to \$29,999 \$30,000 to \$39,999 \$40,000 to \$49,999 \$50,000 to \$59,999 \$60,000 to \$69,999 \$70,000 to \$79,999 \$80,000 or More Total Less Than \$10,000 \$10,000 to \$19,999 \$20,000 to \$29,999	\$0 \$0 \$0 \$0 \$0 \$0 \$0 \$0 \$0 \$0 \$0 \$0	\$994 \$31,198 \$71,547 \$28,320 \$6,686 \$1,380 \$0 \$0 \$0 \$140,124 8% 3-5 \$994 \$32,298 \$75,422	\$6,148 \$147,088 \$470,405 \$236,527 \$46,912 \$16,406 \$7,647 \$2,826 \$100 \$934,059 52% 6-8 \$6,944 \$148,755 \$487,381	\$2,957 \$76,325 \$182,595 \$128,770 \$37,039 \$13,461 \$3,634 \$832 \$66 \$445,679 25% 9-11 \$3,335 \$77,861	\$3,231 \$49,654 \$105,612 \$71,764 \$23,278 \$8,080 \$2,131 \$1,712 \$427 \$265,889 15% 12-14 \$3,606 \$51,579	\$0 \$0 \$0 \$0 \$0 \$0 \$0 \$0 \$0 \$0 \$0 \$0 \$0 \$	\$13,330 \$304,265 \$830,158 \$465,382 \$113,915 \$39,326 \$13,412 \$5,370 \$592 \$1,785,751 100% All \$14,880 \$310,493 \$871,890
Less Than \$10,000 \$10,000 to \$19,999 \$20,000 to \$29,999 \$30,000 to \$39,999 \$40,000 to \$49,999 \$50,000 to \$59,999 \$60,000 to \$69,999 \$70,000 to \$79,999 \$80,000 or More Total Less Than \$10,000 \$10,000 to \$19,999 \$20,000 to \$29,999 \$30,000 to \$39,999	\$0 \$0 \$0 \$0 \$0 \$0 \$0 \$0 \$0 \$0 1-2 credits \$0 \$0	\$994 \$31,198 \$71,547 \$28,320 \$6,686 \$1,380 \$0 \$0 \$140,124 8% 3-5 \$994 \$32,298 \$75,422 \$48,110 \$31,083	\$6,148 \$147,088 \$470,405 \$236,527 \$46,912 \$16,406 \$7,647 \$2,826 \$100 \$934,059 52% 6-8 \$6,944 \$148,755 \$487,381 \$319,399 \$171,509	\$2,957 \$76,325 \$182,595 \$128,770 \$37,039 \$13,461 \$3,634 \$832 \$66 \$445,679 25% 9-11 \$3,335 \$77,861 \$194,463 \$187,385 \$138,808	\$3,231 \$49,654 \$105,612 \$71,764 \$23,278 \$8,080 \$2,131 \$1,712 \$427 \$265,889 15% 12-14 \$3,606 \$51,579 \$114,624 \$120,760 \$133,934	\$0 \$0 \$0 \$0 \$0 \$0 \$0 \$0 \$0 \$0 \$0 \$0	\$13,330 \$304,265 \$830,158 \$465,382 \$113,915 \$39,326 \$13,412 \$5,370 \$592 \$1,785,751 100% All \$14,880 \$310,493 \$871,890 \$675,653
Less Than \$10,000 \$10,000 to \$19,999 \$20,000 to \$29,999 \$30,000 to \$39,999 \$40,000 to \$49,999 \$50,000 to \$59,999 \$60,000 to \$79,999 \$80,000 or More Total Less Than \$10,000 \$10,000 to \$19,999 \$20,000 to \$29,999 \$30,000 to \$39,999 \$40,000 to \$49,999	\$0 \$0 \$0 \$0 \$0 \$0 \$0 \$0 \$0 \$0 1-2 credits \$0 \$0 \$0	\$994 \$31,198 \$71,547 \$28,320 \$6,686 \$1,380 \$0 \$0 \$140,124 8% 3-5 \$994 \$32,298 \$75,422 \$48,110	\$6,148 \$147,088 \$470,405 \$236,527 \$46,912 \$16,406 \$7,647 \$2,826 \$100 \$934,059 52% 6-8 \$6,944 \$148,755 \$487,381 \$319,399 \$171,509 \$155,628	\$2,957 \$76,325 \$182,595 \$128,770 \$37,039 \$13,461 \$3,634 \$832 \$66 \$445,679 25% 9-11 \$3,335 \$77,861 \$194,463 \$187,385	\$3,231 \$49,654 \$105,612 \$71,764 \$23,278 \$8,080 \$2,131 \$1,712 \$427 \$265,889 15% 12-14 \$3,606 \$51,579 \$114,624 \$120,760	\$0 \$0 \$0 \$0 \$0 \$0 \$0 \$0 \$0 \$0 \$0 \$0	\$13,330 \$304,265 \$830,158 \$465,382 \$113,915 \$39,326 \$13,412 \$5,370 \$592 \$1,785,751 100% All \$14,880 \$310,493 \$871,890 \$675,653 \$475,334 \$512,582
Less Than \$10,000 \$10,000 to \$19,999 \$20,000 to \$29,999 \$30,000 to \$39,999 \$40,000 to \$49,999 \$50,000 to \$59,999 \$60,000 to \$79,999 \$80,000 or More Total Total Less Than \$10,000 \$10,000 to \$19,999 \$20,000 to \$29,999 \$30,000 to \$39,999 \$40,000 to \$49,999 \$50,000 to \$59,999	\$0 \$0 \$0 \$0 \$0 \$0 \$0 \$0 \$0 \$0 1-2 credits \$0 \$0 \$0	\$994 \$31,198 \$71,547 \$28,320 \$6,686 \$1,380 \$0 \$0 \$140,124 8% 3-5 \$994 \$32,298 \$75,422 \$48,110 \$31,083 \$30,233 \$22,601	\$6,148 \$147,088 \$470,405 \$236,527 \$46,912 \$16,406 \$7,647 \$2,826 \$100 \$934,059 52% 6-8 \$6,944 \$148,755 \$487,381 \$319,399 \$171,509	\$2,957 \$76,325 \$182,595 \$128,770 \$37,039 \$13,461 \$3,634 \$832 \$66 \$445,679 25% 9-11 \$3,335 \$77,861 \$194,463 \$187,385 \$138,808 \$161,547 \$128,348	\$3,231 \$49,654 \$105,612 \$71,764 \$23,278 \$8,080 \$2,131 \$1,712 \$427 \$265,889 15% 12-14 \$3,606 \$51,579 \$114,624 \$120,760 \$133,934 \$165,174	\$0 \$0 \$0 \$0 \$0 \$0 \$0 \$0 \$0 \$0 \$0 \$0	\$13,330 \$304,265 \$830,158 \$465,382 \$113,915 \$39,326 \$13,412 \$5,370 \$592 \$1,785,751 100% All \$14,880 \$310,493 \$871,890 \$675,653 \$475,334
Less Than \$10,000 \$10,000 to \$19,999 \$20,000 to \$29,999 \$30,000 to \$39,999 \$40,000 to \$49,999 \$50,000 to \$59,999 \$60,000 to \$79,999 \$80,000 or More Total Total Less Than \$10,000 \$10,000 to \$19,999 \$20,000 to \$29,999 \$30,000 to \$39,999 \$40,000 to \$49,999 \$50,000 to \$59,999 \$50,000 to \$59,999 \$70,000 to \$69,999 \$70,000 to \$79,999	\$0 \$0 \$0 \$0 \$0 \$0 \$0 \$0 \$0 \$0 1-2 credits \$0 \$0 \$0 \$0	\$994 \$31,198 \$71,547 \$28,320 \$6,686 \$1,380 \$0 \$0 \$140,124 8% 3-5 \$994 \$32,298 \$75,422 \$48,110 \$31,083 \$30,233 \$22,601 \$12,527	\$6,148 \$147,088 \$470,405 \$236,527 \$46,912 \$16,406 \$7,647 \$2,826 \$100 \$934,059 52% 6-8 \$6,944 \$148,755 \$487,381 \$319,399 \$171,509 \$155,628 \$137,216 \$105,026	\$2,957 \$76,325 \$182,595 \$128,770 \$37,039 \$13,461 \$3,634 \$832 \$66 \$445,679 25% 9-11 \$3,335 \$77,861 \$194,463 \$187,385 \$138,808 \$161,547 \$128,348 \$81,268	\$3,231 \$49,654 \$105,612 \$71,764 \$23,278 \$8,080 \$2,131 \$1,712 \$427 \$265,889 15% 12-14 \$3,606 \$51,579 \$114,624 \$120,760 \$133,934 \$165,174 \$149,041 \$81,783	\$0 \$0 \$0 \$0 \$0 \$0 \$0 \$0 \$0 \$0 \$0 \$0	\$13,330 \$304,265 \$830,158 \$465,382 \$113,915 \$39,326 \$13,412 \$5,370 \$592 \$1,785,751 100% All \$14,880 \$310,493 \$871,890 \$675,653 \$475,334 \$512,582 \$437,206 \$280,604
Less Than \$10,000 \$10,000 to \$19,999 \$20,000 to \$29,999 \$30,000 to \$39,999 \$40,000 to \$49,999 \$50,000 to \$59,999 \$60,000 to \$79,999 \$80,000 or More Total Total Less Than \$10,000 \$10,000 to \$19,999 \$20,000 to \$29,999 \$30,000 to \$39,999 \$40,000 to \$49,999 \$50,000 to \$59,999 \$60,000 to \$69,999	\$0 \$0 \$0 \$0 \$0 \$0 \$0 \$0 \$0 \$0 1-2 credits \$0 \$0 \$0	\$994 \$31,198 \$71,547 \$28,320 \$6,686 \$1,380 \$0 \$0 \$140,124 8% 3-5 \$994 \$32,298 \$75,422 \$48,110 \$31,083 \$30,233 \$22,601	\$6,148 \$147,088 \$470,405 \$236,527 \$46,912 \$16,406 \$7,647 \$2,826 \$100 \$934,059 52% 6-8 \$6,944 \$148,755 \$487,381 \$319,399 \$171,509 \$155,628 \$137,216	\$2,957 \$76,325 \$182,595 \$128,770 \$37,039 \$13,461 \$3,634 \$832 \$66 \$445,679 25% 9-11 \$3,335 \$77,861 \$194,463 \$187,385 \$138,808 \$161,547 \$128,348	\$3,231 \$49,654 \$105,612 \$71,764 \$23,278 \$8,080 \$2,131 \$1,712 \$427 \$265,889 15% 12-14 \$3,606 \$51,579 \$114,624 \$120,760 \$133,934 \$165,174 \$149,041	\$0 \$0 \$0 \$0 \$0 \$0 \$0 \$0 \$0 \$0 \$0 \$0	\$13,330 \$304,265 \$830,158 \$465,382 \$113,915 \$39,326 \$13,412 \$5,370 \$592 \$1,785,751 100% All \$14,880 \$310,493 \$871,890 \$675,653 \$475,334 \$512,582 \$437,206

MNSCU State Universities

Number of Students Receiving the Part-Time Pilot Funds: Spring Term 2014

	1-2						
Dependent Students	credits	3-5	6-8	9-11	12-14	15+	All
Less Than \$10,000	0	0	2	0	6	0	8
\$10,000 to \$19,999	0	0	2	1	9	0	12
\$20,000 to \$29,999	0	1	10	16	141	0	168
\$30,000 to \$39,999	0	7	21	40	406	0	474
\$40,000 to \$49,999	0	9	33	50	418	0	510
\$50,000 to \$59,999	0	7	26	45	471	0	549
\$60,000 to \$69,999	0	6	29	42	449	0	526
\$70,000 to \$79,999	0	2	18	23	296	0	339
\$80,000 or More	0	6	22	29	327	0	384
Total	0	38	163	246	2523	0	2970
Independent Students	1-2						
with Children	credits	3-5	6-8	9-11	12-14	15+	All
Less Than \$10,000	0	0	1	0	0	0	1
\$10,000 to \$19,999	0	0	0	0	0	0	0
\$20,000 to \$29,999	0	0	1	0	1	0	2
\$30,000 to \$39,999	0	5	10	4	12	0	31
\$40,000 to \$49,999	0	8	28	12	23	0	71
\$50,000 to \$59,999	0	9	33	22	13	0	77
\$60,000 to \$69,999	0	8	28	15	12	0	63
\$70,000 to \$79,999	0	7	23	14	10	0	54
\$80,000 or More	0	4	26	6	12	0	48
Total	0	41	150	73	83	0	347
Independent Students	1-2						
No Children	credits	3-5	6-8	9-11	12-14	15+	All
Less Than \$10,000	0	0	1	5	15	0	21
\$10,000 to \$19,999	0	4	74	56	211	0	345
\$20,000 to \$29,999	0	22	92	49	119	0	282
\$30,000 to \$39,999	0	12	61	33	56	0	162
\$40,000 to \$49,999	0	9	39	17	23	0	88
\$50,000 to \$59,999	0	1	9	5	14	0	29
\$60,000 to \$69,999	0	0	4	2	1	0	7
\$70,000 to \$79,999	0	0	3	1	1	0	5
\$80,000 or More	0	0	0	0	0	0	0
Total	0	48	283	168	440	0	939

Total	1-2 credits	3-5	6-8	9-11	12-14	15+	All
Less Than \$10,000	0	0	4	5	21	0	30
\$10,000 to \$19,999	0	4	76	57	220	0	357
\$20,000 to \$29,999	0	23	103	65	261	0	452
\$30,000 to \$39,999	0	24	92	77	474	0	667
\$40,000 to \$49,999	0	26	100	79	464	0	669
\$50,000 to \$59,999	0	17	68	72	498	0	655
\$60,000 to \$69,999	0	14	61	59	462	0	596
\$70,000 to \$79,999	0	9	44	38	307	0	398
\$80,000 or More	0	10	48	35	339	0	432
Total	0	127	596	487	3046	0	4256

Average Part-Time Pilot Grant MNSCU State Universities: Spring Term 2014

Daniel dant Charlents	1-2						
Dependent Students	credits	3-5	6-8	9-11	12-14	15+	All
Less Than \$10,000			\$447		\$161		\$232
\$10,000 to \$19,999			\$227	\$66	\$103		\$120
\$20,000 to \$29,999		\$266	\$215	\$138	\$74		\$90
\$30,000 to \$39,999		\$225	\$248	\$238	\$102		\$122
\$40,000 to \$49,999		\$411	\$384	\$378	\$166		\$205
\$50,000 to \$59,999		\$234	\$513	\$523	\$252		\$286
\$60,000 to \$69,999		\$303	\$488	\$515	\$281		\$311
\$70,000 to \$79,999		\$372	\$581	\$493	\$311		\$338
\$80,000 or More		\$247	\$379	\$444	\$339		\$348
Total		\$295	\$415	\$407	\$226		\$252
Independent Students	1-2						
with Children	credits	3-5	6-8	9-11	12-14	15+	All
Less Than \$10,000			\$356				\$356
\$10,000 to \$19,999							
\$20,000 to \$29,999			\$144		\$290		\$217
\$30,000 to \$39,999		\$105	\$146	\$65	\$27		\$83
\$40,000 to \$49,999		\$191	\$261	\$169	\$92		\$183
\$50,000 to \$59,999		\$272	\$306	\$259	\$109		\$255
\$60,000 to \$69,999		\$324	\$391	\$393	\$200		\$347
\$70,000 to \$79,999		\$318	\$551	\$564	\$253		\$469
\$80,000 or More		\$228	\$499	\$471	\$384		\$444
Total		\$250	\$373	\$337	\$165		\$301
Independent Students	1-2						
No Children	credits	3-5	6-8	9-11	12-14	15+	All
Less Than \$10,000			\$8	\$127	\$82		\$89
\$10,000 to \$19,999		\$304	\$236	\$147	\$66		\$119
\$20,000 to \$29,999		\$521	\$623	\$438	\$196		\$403
\$30,000 to \$39,999		\$356	\$677	\$635	\$339		\$528
\$40,000 to \$49,999		\$191	\$437	\$556	\$323		\$405
\$50,000 to \$59,999		\$442	\$497	\$591	\$305		\$419
\$60,000 to \$69,999			\$348	\$772	\$251		\$455
\$70,000 to \$79,999			\$253	\$306	\$197		\$252
\$80,000 or More							
Total		\$398	\$494	\$390	\$158		\$313

Total	1-2 credits	3-5	6-8	9-11	12-14	15+	All
Less Than \$10,000			\$314	\$127	\$104		\$136
\$10,000 to \$19,999		\$304	\$236	\$146	\$68		\$119
\$20,000 to \$29,999		\$510	\$579	\$364	\$131		\$286
\$30,000 to \$39,999		\$266	\$521	\$399	\$128		\$218
\$40,000 to \$49,999		\$267	\$370	\$385	\$170		\$229
\$50,000 to \$59,999		\$267	\$410	\$447	\$250		\$289
\$60,000 to \$69,999		\$315	\$434	\$493	\$279		\$317
\$70,000 to \$79,999		\$330	\$543	\$514	\$308		\$354
\$80,000 or More		\$239	\$444	\$448	\$341		\$358
Total		\$319	\$442	\$391	\$215		\$270

Total Funds Part-Time Pilot Grant MNSCU State Universities: Spring Term 2014

	1-2						
Dependent Students	credits	3-5	6-8	9-11	12-14	15+	All
Less Than \$10,000	\$0	\$0	\$893	\$0	\$965	\$0	\$1,858
\$10,000 to \$19,999	\$0	\$0	\$454	\$66	\$924	\$0	\$1,443
\$20,000 to \$29,999	\$0	\$266	\$2,151	\$2,209	\$10,492	\$0	\$15,118
\$30,000 to \$39,999	\$0	\$1,577	\$5,202	\$9,514	\$41,335	\$0	\$57,629
\$40,000 to \$49,999	\$0	\$3,697	\$12,661	\$18,902	\$69,465	\$0	\$104,724
\$50,000 to \$59,999	\$0	\$1,641	\$13,342	\$23,554	\$118,681	\$0	\$157,218
\$60,000 to \$69,999	\$0	\$1,817	\$14,151	\$21,627	\$126,057	\$0	\$163,651
\$70,000 to \$79,999	\$0	\$744	\$10,461	\$11,332	\$91,918	\$0	\$114,454
\$80,000 or More	\$0	\$1,482	\$8,348	\$12,872	\$110,846	\$0	\$133,549
Total	\$0	\$11,223	\$67,663	\$100,075	\$570,684	\$0	\$749,645
	0%	1%	9%	13%	76%	0%	100%
Independent Students	1-2						
with Children	credits	3-5	6-8	9-11	12-14	15+	All
Less Than \$10,000	\$0	\$0	\$356	\$0	\$0	\$0	\$356
\$10,000 to \$19,999	\$0	\$0	\$0	\$0	\$0	\$0	÷(
\$20,000 to \$29,999	\$0	\$0	\$144	\$0	\$290	\$0	\$434
\$30,000 to \$39,999	\$0	\$527	\$1,459	\$261	\$325	\$0	\$2,572
\$40,000 to \$49,999	\$0	\$1,531	\$7,295	\$2,033	\$2,106	\$0	\$12,965
\$50,000 to \$59,999	\$0	\$2,452	\$10,101	\$5,692	\$1,412	\$0	\$19,658
\$60,000 to \$69,999	\$0	\$2,591	\$10,955	\$5,898	\$2,394	\$0	\$21,838
\$70,000 to \$79,999	\$0	\$2,224	\$12,681	\$7,893	\$2,533	\$0	\$25,331
\$80,000 or More	\$0	\$911	\$12,963	\$2,825	\$4,611	\$0	\$21,310
Total	\$0	\$10,236	\$55,955	\$24,602	\$13,670	\$0	\$104,463
	0%	10%	54%	24%	13%	0%	100%
Independent Students	1-2						
No Children	credits	3-5	6-8	9-11	12-14	15+	All
Less Than \$10,000	\$0	\$0	\$8	\$633	\$1,225	\$0	\$1,865
\$10,000 to \$19,999	\$0	\$1,218	\$17,474	\$8,256	\$13,944	\$0	\$40,892
\$20,000 to \$29,999	\$0	\$11,454	\$57,296	\$21,484	\$23,347	\$0	\$113,580
\$30,000 to \$39,999	\$0	\$4,270	\$41,271	\$20,956	\$18,972	\$0	\$85,469
\$40,000 to \$49,999	\$0	\$1,719	\$17,037	\$9,453	\$7,431	\$0	\$35,640
\$50,000 to \$59,999	\$0	\$442	\$4,470	\$2,957	\$4,277	\$0	\$12,146
\$60,000 to \$69,999	\$0	\$0	\$1,393	\$1,543	\$251	\$0	\$3,186
\$70,000 to \$79,999	\$0	\$0	\$759	\$306	\$197	\$0	\$1,262
\$80,000 or More	\$0	\$0	\$0	\$0	\$0	\$0	\$(
Total	\$0	\$19,102	\$139,708	\$65,588	\$69,643	\$0	\$294,041
	0%	6%	48%	22%	24%	0%	100%
	1-2						
Total	credits	3-5	6-8	9-11	12-14	15+	All
Loss Than \$10,000							
Less Than \$10,000	\$0 \$0	\$0	\$1,257	\$633	\$2,190	\$0 \$0	\$4,079
\$10,000 to \$19,999	\$0	\$1,218	\$17,928	\$8,322	\$14,868	\$0 \$0	\$42,336
\$20,000 to \$29,999	\$0 \$0	\$11,719	\$59,590	\$23,692	\$34,129	\$0 \$0	\$129,131
\$30,000 to \$39,999	\$0 \$0	\$6,374	\$47,933	\$30,731	\$60,632	\$0 \$0	\$145,670
\$40,000 to \$49,999	\$0	\$6,946	\$36,993	\$30,389	\$79,002	\$0 \$0	\$153,330
\$50,000 to \$59,999	\$0	\$4,535	\$27,914	\$32,203	\$124,370	\$0 \$0	\$189,022
\$60,000 to \$69,999	\$0	\$4,407	\$26,499	\$29,068	\$128,702	\$0	\$188,676
\$70,000 to \$79,999	\$0	\$2,968	\$23,901	\$19,531	\$94,648	\$0	\$141,047
\$80,000 or More	\$0	\$2,393	\$21,312	\$15,697	\$115,458	\$0	\$154,859
Total	\$0	\$40,561	\$263,326	\$190,265	\$653,997	\$0	\$1,148,149
	0%	4%	23%	17%	57%	0%	100

Part-Time Pilot MNSCU Totals

Number of Students Receiving the Part-Time Pilot Funds: Spring Term 2014

5 1 . 6 1 .	1-2						
Dependent Students	credits	3-5	6-8	9-11	12-14	15+	All
Less Than \$10,000	0	0	5	2	11	0	18
\$10,000 to \$19,999	0	4	6	9	25	0	44
\$20,000 to \$29,999	0	18	96	111	308	0	533
\$30,000 to \$39,999	0	70	292	338	973	0	1673
\$40,000 to \$49,999	0	66	308	392	1095	0	1861
\$50,000 to \$59,999	0	71	280	383	1112	0	1846
\$60,000 to \$69,999	0	60	242	295	976	0	1573
\$70,000 to \$79,999	0	20	129	159	555	0	863
\$80,000 or More	0	28	109	129	554	0	820
Total	0	337	1467	1818	5609	0	9231
Independent Students	1-2						
with Children	credits	3-5	6-8	9-11	12-14	15+	All
Less Than \$10,000	0	0	1	0	0	0	1
\$10,000 to \$19,999	0	0	1	0	3	0	4
\$20,000 to \$29,999	0	4	15	7	9	0	35
\$30,000 to \$39,999	0	23	114	46	49	0	232
\$40,000 to \$49,999	0	36	179	70	113	0	398
\$50,000 to \$59,999	0	60	226	145	142	0	573
\$60,000 to \$69,999	0	40	231	120	134	0	525
\$70,000 to \$79,999	0	36	210	85	81	0	412
\$80,000 or More	0	34	170	63	70	0	337
Total	0	233	1147	536	601	0	2517
Independent Students	1-2						
No Children	credits	3-5	6-8	9-11	12-14	15+	All
Less Than \$10,000	0	5	29	17	49	0	100
\$10,000 to \$19,999	0	121	661	494	864	0	2140
\$20,000 to \$29,999	0	178	850	467	684	0	2179
\$30,000 to \$39,999	0	97	538	267	304	0	1206
\$40,000 to \$49,999	0	39	167	102	109	0	417
\$50,000 to \$59,999	0	8	49	34	46	0	137
\$60,000 to \$69,999	0	0	23	10	9	0	42
\$70,000 to \$79,999	0	0	15	4	7	0	26
\$80,000 or More	0	0	1	1	2	0	4
Total	0	448	2333	1396	2074	0	6251

Total	1-2 credits	3-5	6-8	9-11	12-14	15+	All
Less Than \$10,000	0	5	35	19	60	0	119
\$10,000 to \$19,999	0	125	668	503	892	0	2188
\$20,000 to \$29,999	0	200	961	585	1001	0	2747
\$30,000 to \$39,999	0	190	944	651	1326	0	3111
\$40,000 to \$49,999	0	141	654	564	1317	0	2676
\$50,000 to \$59,999	0	139	555	562	1300	0	2556
\$60,000 to \$69,999	0	100	496	425	1119	0	2140
\$70,000 to \$79,999	0	56	354	248	643	0	1301
\$80,000 or More	0	62	280	193	626	0	1161
Total	0	1018	4947	3750	8284	0	17999

Average Part-Time Pilot Grant MNSCU: Spring Term 2014

Danandant Students	1-2						
Dependent Students	credits	3-5	6-8	9-11	12-14	15+	All
Less Than \$10,000			\$338	\$189	\$122		\$189
\$10,000 to \$19,999		\$275	\$280	\$178	\$104		\$159
\$20,000 to \$29,999		\$190	\$177	\$123	\$61		\$99
\$30,000 to \$39,999		\$270	\$259	\$189	\$92		\$148
\$40,000 to \$49,999		\$341	\$359	\$288	\$158		\$225
\$50,000 to \$59,999		\$282	\$384	\$383	\$234		\$289
\$60,000 to \$69,999		\$273	\$357	\$394	\$257		\$299
\$70,000 to \$79,999		\$282	\$397	\$402	\$283		\$322
\$80,000 or More		\$173	\$334	\$368	\$305		\$314
Total		\$275	\$333	\$312	\$200		\$246
Independent Students	1-2						
with Children	credits	3-5	6-8	9-11	12-14	15+	All
Less Than \$10,000			\$356				\$356
\$10,000 to \$19,999			\$442		\$84		\$174
\$20,000 to \$29,999		\$181	\$152	\$62	\$97		\$123
\$30,000 to \$39,999		\$131	\$123	\$101	\$29		\$99
\$40,000 to \$49,999		\$198	\$190	\$141	\$84		\$152
\$50,000 to \$59,999		\$215	\$243	\$212	\$120		\$202
\$60,000 to \$69,999		\$265	\$295	\$300	\$183		\$266
\$70,000 to \$79,999		\$274	\$353	\$420	\$213		\$332
\$80,000 or More		\$252	\$312	\$380	\$279		\$312
Total		\$227	\$263	\$264	\$150		\$233
Independent Students	1-2						
No Children	credits	3-5	6-8	9-11	12-14	15+	All
Less Than \$10,000		\$199	\$212	\$211	\$91		\$152
\$10,000 to \$19,999		\$268	\$249	\$171	\$74		\$161
\$20,000 to \$29,999		\$466	\$621	\$437	\$189		\$433
\$30,000 to \$39,999		\$336	\$516	\$561	\$298		\$457
\$40,000 to \$49,999		\$216	\$383	\$456	\$282		\$359
\$50,000 to \$59,999		\$228	\$426	\$483	\$269		\$376
\$60,000 to \$69,999			\$393	\$518	\$265		\$395
\$70,000 to \$79,999			\$239	\$285	\$273		\$255
\$80,000 or More			\$100	\$66	\$213		\$148
Total		\$355	\$460	\$366	\$162		\$333

Total	1-2 credits	3-5	6-8	9-11	12-14	15+	All
Less Than \$10,000		\$199	\$234	\$209	\$97		\$159
\$10,000 to \$19,999		\$268	\$250	\$171	\$74		\$161
\$20,000 to \$29,999		\$436	\$569	\$373	\$149		\$364
\$30,000 to \$39,999		\$287	\$389	\$335	\$137		\$264
\$40,000 to \$49,999		\$270	\$319	\$300	\$162		\$235
\$50,000 to \$59,999		\$250	\$331	\$345	\$223		\$274
\$60,000 to \$69,999		\$270	\$330	\$370	\$248		\$292
\$70,000 to \$79,999		\$277	\$364	\$406	\$274		\$324
\$80,000 or More		\$216	\$319	\$370	\$302		\$313
Total		\$299	\$377	\$325	\$187		\$274

Total Funds Part-Time Pilot Grant MNSCU: Spring Term 2014

		Jiani ivii	•				
	1-2		6.0	0.44	40.44	4=.	
Dependent Students	credits	3-5	6-8	9-11	12-14	15+	All
Less Than \$10,000	\$0	\$0	\$1,689	\$378	\$1,340	\$0	\$3,407
\$10,000 to \$19,999	\$0	\$1,100	\$1,679	\$1,602	\$2,595	\$0	\$6,976
\$20,000 to \$29,999	\$0	\$3,416	\$16,995	\$13,646	\$18,917	\$0	\$52,974
\$30,000 to \$39,999	\$0	\$18,891	\$75,564	\$63,754	\$89,257	\$0	\$247,466
\$40,000 to \$49,999	\$0	\$22,482	\$110,507	\$112,832	\$172,719	\$0	\$418,540
\$50,000 to \$59,999	\$0	\$20,020	\$107,640	\$146,530	\$260,179	\$0	\$534,369
\$60,000 to \$69,999	\$0	\$16,394	\$86,451	\$116,198	\$250,787	\$0	\$469,830
\$70,000 to \$79,999	\$0	\$5,642	\$51,255	\$63,992	\$157,283	\$0	\$278,171
\$80,000 or More	\$0	\$4,838	\$36,393	\$47,462	\$169,155	\$0	\$257,848
Total	\$0	\$92,782	\$488,172	\$566,394	\$1,122,232	\$0	\$2,269,581
	0%	4%	22%	25%	49%	0%	100%
Independent Students	1-2						
with Children	credits	3-5	6-8	9-11	12-14	15+	All
Less Than \$10,000	\$0	\$0	\$356	\$0	\$0	\$0	\$356
\$10,000 to \$19,999	\$0	\$0	\$442	\$0	\$253	\$0	\$695
\$20,000 to \$29,999	\$0	\$725	\$2,276	\$432	\$876	\$0	\$4,309
\$30,000 to \$39,999	\$0	\$3,003	\$13,970	\$4,636	\$1,399	\$0	\$23,006
\$40,000 to \$49,999	\$0	\$7,143	\$34,047	\$9,872	\$9,508	\$0	\$60,569
\$50,000 to \$59,999	\$0	\$12,926	\$55,026	\$30,802	\$17,008	\$0	\$115,762
\$60,000 to \$69,999	\$0	\$10,614	\$68,225	\$36,041	\$24,574	\$0	\$139,454
\$70,000 to \$79,999	\$0	\$9,853	\$74,087	\$35,669	\$17,239	\$0	\$136,847
\$80,000 or More	\$0	\$8,574	\$52,955	\$23,951	\$19,552	\$0	\$105,032
Total	\$0	\$52,837	\$301,383	\$141,402	\$90,409	\$0	\$586,031
	0%	9%	51%	24%	15%	0%	100%
Independent Students	1-2						
No Children	credits	3-5	6-8	9-11	12-14	15+	All
Less Than \$10,000	\$0	\$994	\$6,156	\$3,590	\$4,456	\$0	\$15,196
\$10,000 to \$19,999	\$0	\$32,416	\$164,563	\$84,580	\$63,599	\$0	\$345,157
\$20,000 to \$29,999	\$0	\$83,000	\$527,701	\$204,078	\$128,959	\$0	\$943,738
	ćo	400 =00	1				
\$30,000 to \$39,999	\$0	\$32,590	\$277,798	\$149,726	\$90,736	\$0	\$550,850
\$30,000 to \$39,999 \$40,000 to \$49,999	\$0 \$0	\$32,590	\$277,798 \$63,949	\$149,726 \$46,493	\$90,736 \$30,709	\$0 \$0	
							\$550,850
\$40,000 to \$49,999	\$0	\$8,405	\$63,949	\$46,493	\$30,709	\$0	\$550,850 \$149,555
\$40,000 to \$49,999 \$50,000 to \$59,999	\$0 \$0 \$0 \$0	\$8,405 \$1,821 \$0 \$0	\$63,949 \$20,876	\$46,493 \$16,418	\$30,709 \$12,356	\$0 \$0 \$0 \$0	\$550,850 \$149,555 \$51,472
\$40,000 to \$49,999 \$50,000 to \$59,999 \$60,000 to \$69,999	\$0 \$0 \$0	\$8,405 \$1,821 \$0	\$63,949 \$20,876 \$9,039	\$46,493 \$16,418 \$5,177	\$30,709 \$12,356 \$2,382	\$0 \$0 \$0	\$550,850 \$149,555 \$51,472 \$16,598
\$40,000 to \$49,999 \$50,000 to \$59,999 \$60,000 to \$69,999 \$70,000 to \$79,999	\$0 \$0 \$0 \$0	\$8,405 \$1,821 \$0 \$0	\$63,949 \$20,876 \$9,039 \$3,585	\$46,493 \$16,418 \$5,177 \$1,138	\$30,709 \$12,356 \$2,382 \$1,909	\$0 \$0 \$0 \$0	\$550,850 \$149,555 \$51,472 \$16,598 \$6,632
\$40,000 to \$49,999 \$50,000 to \$59,999 \$60,000 to \$69,999 \$70,000 to \$79,999 \$80,000 or More	\$0 \$0 \$0 \$0 \$0	\$8,405 \$1,821 \$0 \$0 \$0	\$63,949 \$20,876 \$9,039 \$3,585 \$100	\$46,493 \$16,418 \$5,177 \$1,138 \$66	\$30,709 \$12,356 \$2,382 \$1,909 \$427	\$0 \$0 \$0 \$0 \$0	\$550,850 \$149,555 \$51,472 \$16,598 \$6,632 \$592
\$40,000 to \$49,999 \$50,000 to \$59,999 \$60,000 to \$69,999 \$70,000 to \$79,999 \$80,000 or More	\$0 \$0 \$0 \$0 \$0 \$0 \$0	\$8,405 \$1,821 \$0 \$0 \$0 \$159,227	\$63,949 \$20,876 \$9,039 \$3,585 \$100 \$1,073,767	\$46,493 \$16,418 \$5,177 \$1,138 \$66 \$511,266	\$30,709 \$12,356 \$2,382 \$1,909 \$427 \$335,532	\$0 \$0 \$0 \$0 \$0 \$0 \$0	\$550,850 \$149,555 \$51,472 \$16,598 \$6,632 \$592 \$2,079,792
\$40,000 to \$49,999 \$50,000 to \$59,999 \$60,000 to \$69,999 \$70,000 to \$79,999 \$80,000 or More	\$0 \$0 \$0 \$0 \$0 \$0 \$0	\$8,405 \$1,821 \$0 \$0 \$0 \$159,227	\$63,949 \$20,876 \$9,039 \$3,585 \$100 \$1,073,767	\$46,493 \$16,418 \$5,177 \$1,138 \$66 \$511,266	\$30,709 \$12,356 \$2,382 \$1,909 \$427 \$335,532	\$0 \$0 \$0 \$0 \$0 \$0 \$0	\$550,850 \$149,555 \$51,472 \$16,598 \$6,632 \$592 \$2,079,792
\$40,000 to \$49,999 \$50,000 to \$59,999 \$60,000 to \$69,999 \$70,000 to \$79,999 \$80,000 or More	\$0 \$0 \$0 \$0 \$0 \$0 \$0 \$0 \$1-2 credits	\$8,405 \$1,821 \$0 \$0 \$0 \$159,227 8%	\$63,949 \$20,876 \$9,039 \$3,585 \$100 \$1,073,767 52%	\$46,493 \$16,418 \$5,177 \$1,138 \$66 \$511,266 25%	\$30,709 \$12,356 \$2,382 \$1,909 \$427 \$335,532 16%	\$0 \$0 \$0 \$0 \$0 \$0 \$0 \$0	\$550,850 \$149,555 \$51,472 \$16,598 \$6,632 \$592 \$2,079,792 100%
\$40,000 to \$49,999 \$50,000 to \$59,999 \$60,000 to \$69,999 \$70,000 to \$79,999 \$80,000 or More Total	\$0 \$0 \$0 \$0 \$0 \$0 \$0 \$0 \$1-2 credits	\$8,405 \$1,821 \$0 \$0 \$0 \$159,227 8% 3-5 \$994	\$63,949 \$20,876 \$9,039 \$3,585 \$100 \$1,073,767 52% 6-8 \$8,201	\$46,493 \$16,418 \$5,177 \$1,138 \$66 \$511,266 25% 9-11 \$3,968	\$30,709 \$12,356 \$2,382 \$1,909 \$427 \$335,532 16% 12-14 \$5,796	\$0 \$0 \$0 \$0 \$0 \$0 \$0 \$0 \$15+ \$0	\$550,850 \$149,555 \$51,472 \$16,598 \$6,632 \$592 \$2,079,792 100%
\$40,000 to \$49,999 \$50,000 to \$59,999 \$60,000 to \$69,999 \$70,000 to \$79,999 \$80,000 or More Total Total Less Than \$10,000 \$10,000 to \$19,999	\$0 \$0 \$0 \$0 \$0 \$0 \$0 \$0 1-2 credits \$0 \$0	\$8,405 \$1,821 \$0 \$0 \$0 \$159,227 8% 3-5 \$994 \$33,516	\$63,949 \$20,876 \$9,039 \$3,585 \$100 \$1,073,767 52% 6-8 \$8,201 \$166,684	\$46,493 \$16,418 \$5,177 \$1,138 \$66 \$511,266 25% 9-11 \$3,968 \$86,182	\$30,709 \$12,356 \$2,382 \$1,909 \$427 \$335,532 16%	\$0 \$0 \$0 \$0 \$0 \$0 \$0 0% 15+ \$0 \$0	\$550,850 \$149,555 \$51,472 \$16,598 \$6,632 \$592 \$2,079,792 100% All \$18,959 \$352,829
\$40,000 to \$49,999 \$50,000 to \$59,999 \$60,000 to \$69,999 \$70,000 to \$79,999 \$80,000 or More Total	\$0 \$0 \$0 \$0 \$0 \$0 \$0 \$0 \$1-2 credits	\$8,405 \$1,821 \$0 \$0 \$0 \$159,227 8% 3-5 \$994	\$63,949 \$20,876 \$9,039 \$3,585 \$100 \$1,073,767 52% 6-8 \$8,201	\$46,493 \$16,418 \$5,177 \$1,138 \$66 \$511,266 25% 9-11 \$3,968	\$30,709 \$12,356 \$2,382 \$1,909 \$427 \$335,532 16% 12-14 \$5,796 \$66,447	\$0 \$0 \$0 \$0 \$0 \$0 \$0 \$0 \$15+ \$0	\$550,850 \$149,555 \$51,472 \$16,598 \$6,632 \$592 \$2,079,792 100% All \$18,959
\$40,000 to \$49,999 \$50,000 to \$59,999 \$60,000 to \$69,999 \$70,000 to \$79,999 \$80,000 or More Total Total Less Than \$10,000 \$10,000 to \$19,999 \$20,000 to \$29,999	\$0 \$0 \$0 \$0 \$0 \$0 \$0 1-2 credits \$0 \$0	\$8,405 \$1,821 \$0 \$0 \$0 \$159,227 8% 3-5 \$994 \$33,516 \$87,141	\$63,949 \$20,876 \$9,039 \$3,585 \$100 \$1,073,767 52% 6-8 \$8,201 \$166,684 \$546,972	\$46,493 \$16,418 \$5,177 \$1,138 \$66 \$511,266 25% 9-11 \$3,968 \$86,182 \$218,155	\$30,709 \$12,356 \$2,382 \$1,909 \$427 \$335,532 16% 12-14 \$5,796 \$66,447 \$148,752	\$0 \$0 \$0 \$0 \$0 \$0 \$0 \$0 \$0 \$0 \$	\$550,850 \$149,555 \$51,472 \$16,598 \$6,632 \$592 \$2,079,792 100% All \$18,959 \$352,829 \$1,001,021
\$40,000 to \$49,999 \$50,000 to \$59,999 \$60,000 to \$69,999 \$70,000 to \$79,999 \$80,000 or More Total Total Less Than \$10,000 \$10,000 to \$19,999 \$20,000 to \$29,999 \$30,000 to \$39,999	\$0 \$0 \$0 \$0 \$0 \$0 \$0 1-2 credits \$0 \$0	\$8,405 \$1,821 \$0 \$0 \$159,227 8% 3-5 \$994 \$33,516 \$87,141 \$54,484	\$63,949 \$20,876 \$9,039 \$3,585 \$100 \$1,073,767 52% 6-8 \$8,201 \$166,684 \$546,972 \$367,332	\$46,493 \$16,418 \$5,177 \$1,138 \$66 \$511,266 25% 9-11 \$3,968 \$86,182 \$218,155 \$218,116	\$30,709 \$12,356 \$2,382 \$1,909 \$427 \$335,532 16% 12-14 \$5,796 \$66,447 \$148,752 \$181,391	\$0 \$0 \$0 \$0 \$0 \$0 \$0 \$0 \$0 \$0 \$	\$550,850 \$149,555 \$51,472 \$16,598 \$6,632 \$592 \$2,079,792 100% All \$18,959 \$352,829 \$1,001,021 \$821,323
\$40,000 to \$49,999 \$50,000 to \$59,999 \$60,000 to \$69,999 \$70,000 to \$79,999 \$80,000 or More Total Less Than \$10,000 \$10,000 to \$19,999 \$20,000 to \$29,999 \$30,000 to \$39,999 \$40,000 to \$49,999	\$0 \$0 \$0 \$0 \$0 \$0 \$0 1-2 credits \$0 \$0 \$0	\$8,405 \$1,821 \$0 \$0 \$0 \$159,227 8% 3-5 \$994 \$33,516 \$87,141 \$54,484 \$38,029	\$63,949 \$20,876 \$9,039 \$3,585 \$100 \$1,073,767 52% 6-8 \$8,201 \$166,684 \$546,972 \$367,332 \$208,502	\$46,493 \$16,418 \$5,177 \$1,138 \$66 \$511,266 25% 9-11 \$3,968 \$86,182 \$218,155 \$218,116 \$169,197	\$30,709 \$12,356 \$2,382 \$1,909 \$427 \$335,532 16% 12-14 \$5,796 \$66,447 \$148,752 \$181,391 \$212,936	\$0 \$0 \$0 \$0 \$0 \$0 \$0 \$0 \$15+ \$0 \$0 \$0 \$0	\$550,850 \$149,555 \$51,472 \$16,598 \$6,632 \$592 \$2,079,792 100% All \$18,959 \$352,829 \$1,001,021 \$821,323 \$628,664
\$40,000 to \$49,999 \$50,000 to \$59,999 \$60,000 to \$69,999 \$70,000 to \$79,999 \$80,000 or More Total Less Than \$10,000 \$10,000 to \$19,999 \$20,000 to \$29,999 \$30,000 to \$39,999 \$40,000 to \$49,999 \$50,000 to \$59,999	\$0 \$0 \$0 \$0 \$0 \$0 \$0 1-2 credits \$0 \$0 \$0 \$0	\$8,405 \$1,821 \$0 \$0 \$0 \$159,227 8% 3-5 \$994 \$33,516 \$87,141 \$54,484 \$38,029 \$34,768	\$63,949 \$20,876 \$9,039 \$3,585 \$100 \$1,073,767 52% 6-8 \$8,201 \$166,684 \$546,972 \$367,332 \$208,502 \$183,542	\$46,493 \$16,418 \$5,177 \$1,138 \$66 \$511,266 25% 9-11 \$3,968 \$86,182 \$218,155 \$218,116 \$169,197 \$193,750	\$30,709 \$12,356 \$2,382 \$1,909 \$427 \$335,532 16% 12-14 \$5,796 \$66,447 \$148,752 \$181,391 \$212,936 \$289,544	\$0 \$0 \$0 \$0 \$0 \$0 \$0 15+ \$0 \$0 \$0 \$0	\$550,850 \$149,555 \$51,472 \$16,598 \$6,632 \$592 \$2,079,792 100% All \$18,959 \$352,829 \$1,001,021 \$821,323 \$628,664 \$701,603
\$40,000 to \$49,999 \$50,000 to \$59,999 \$60,000 to \$69,999 \$70,000 to \$79,999 \$80,000 or More Total Less Than \$10,000 \$10,000 to \$19,999 \$20,000 to \$29,999 \$30,000 to \$39,999 \$40,000 to \$49,999 \$50,000 to \$59,999 \$60,000 to \$69,999	\$0 \$0 \$0 \$0 \$0 \$0 1-2 credits \$0 \$0 \$0 \$0	\$8,405 \$1,821 \$0 \$0 \$0 \$159,227 8% 3-5 \$994 \$33,516 \$87,141 \$54,484 \$38,029 \$34,768 \$27,008	\$63,949 \$20,876 \$9,039 \$3,585 \$100 \$1,073,767 52% 6-8 \$8,201 \$166,684 \$546,972 \$367,332 \$208,502 \$183,542 \$163,715	\$46,493 \$16,418 \$5,177 \$1,138 \$66 \$511,266 25% 9-11 \$3,968 \$86,182 \$218,155 \$218,116 \$169,197 \$193,750 \$157,416	\$30,709 \$12,356 \$2,382 \$1,909 \$427 \$335,532 16% 12-14 \$5,796 \$66,447 \$148,752 \$181,391 \$212,936 \$289,544 \$277,743	\$0 \$0 \$0 \$0 \$0 \$0 0% 15+ \$0 \$0 \$0 \$0 \$0	\$550,850 \$149,555 \$51,472 \$16,598 \$6,632 \$592 \$2,079,792 100% All \$18,959 \$352,829 \$1,001,021 \$821,323 \$628,664 \$701,603 \$625,882
\$40,000 to \$49,999 \$50,000 to \$59,999 \$60,000 to \$69,999 \$70,000 to \$79,999 \$80,000 or More Total Less Than \$10,000 \$10,000 to \$19,999 \$20,000 to \$29,999 \$30,000 to \$39,999 \$40,000 to \$49,999 \$50,000 to \$59,999 \$60,000 to \$69,999 \$70,000 to \$79,999	\$0 \$0 \$0 \$0 \$0 \$0 1-2 credits \$0 \$0 \$0 \$0	\$8,405 \$1,821 \$0 \$0 \$0 \$159,227 8% 3-5 \$994 \$33,516 \$87,141 \$54,484 \$38,029 \$34,768 \$27,008 \$15,495	\$63,949 \$20,876 \$9,039 \$3,585 \$100 \$1,073,767 52% 6-8 \$8,201 \$166,684 \$546,972 \$367,332 \$208,502 \$183,542 \$163,715 \$128,926	\$46,493 \$16,418 \$5,177 \$1,138 \$66 \$511,266 25% 9-11 \$3,968 \$86,182 \$218,155 \$218,116 \$169,197 \$193,750 \$157,416 \$100,799	\$30,709 \$12,356 \$2,382 \$1,909 \$427 \$335,532 16% 12-14 \$5,796 \$66,447 \$148,752 \$181,391 \$212,936 \$289,544 \$277,743 \$176,431	\$0 \$0 \$0 \$0 \$0 \$0 0% 15+ \$0 \$0 \$0 \$0 \$0 \$0	\$550,850 \$149,555 \$51,472 \$16,598 \$6,632 \$592 \$2,079,792 100% AII \$18,959 \$352,829 \$1,001,021 \$821,323 \$628,664 \$701,603 \$625,882 \$421,651

Appendix G: Summer Term 2014 - Data by Family Type, Income and Credit Level

MNSCU State Colleges

Number of Students Receiving the Part-Time Pilot Funds: Summer Term 2014

Number of Students		tile i di t		T T GITGST C			
Dependent Students	1-2 credits	3-5	6-8	9-11	12-14	15+	All
Less Than \$10,000	0	1	1	0	0	0	2
\$10,000 to \$19,999	0	6	2	1	0	0	9
\$20,000 to \$29,999	0	31	37	9	3	0	80
\$30,000 to \$39,999	0	108	120	33	10	0	271
\$40,000 to \$49,999	0	166	116	36	11	0	329
\$50,000 to \$59,999	0	151	117	21	10	0	299
\$60,000 to \$69,999	0	111	85	27	15	0	238
\$70,000 to \$79,999	0	66	57	14	4	0	141
\$80,000 or More	0	38	44	11	1	0	94
Total	0	678	579	152	54	0	1463
Independent Students	1-2						
with Children	credits	3-5	6-8	9-11	12-14	15+	All
Less Than \$10,000	0	0	0	0	0	0	0
\$10,000 to \$19,999	0	1	3	0	0	0	4
\$20,000 to \$29,999	0	3	5	0	0	0	8
\$30,000 to \$39,999	0	22	23	7	0	0	52
\$40,000 to \$49,999	0	48	46	14	8	0	116
\$50,000 to \$59,999	0	66	70	13	5	0	154
\$60,000 to \$69,999	0	71	80	14	4	0	169
\$70,000 to \$79,999	0	46	59	10	2	0	117
\$80,000 or More	0	41	46	11	5	0	103
Total	0	298	332	69	24	0	723
Independent Students	1-2						
No Children	credits	3-5	6-8	9-11	12-14	15+	All
Less Than \$10,000	0	11	14	0	4	0	29
\$10,000 to \$19,999	0	202	225	45	26	0	498
\$20,000 to \$29,999	0	241	277	71	17	0	606
\$30,000 to \$39,999	0	148	137	31	16	0	332
\$40,000 to \$49,999	0	39	43	12	5	0	99
\$50,000 to \$59,999	0	10	15	7	2	0	34
\$60,000 to \$69,999	0	6	8	1	0	0	15
\$70,000 to \$79,999	0	2	4	0	0	0	6
\$80,000 or More	0	1	0	0	0	0	1
Total	0	660	723	167	70	0	1620
Total	1-2	3-5	6-8	9-11	12-14	15+	All
	credits						
Less Than \$10,000	0	12	15	0	4	0	31
\$10,000 to \$19,999	0	209	230	46	26	0	511
\$20,000 to \$29,999	0	275	319	80	20	0	694
\$30,000 to \$39,999	0	278	280	71	26	0	655
\$40,000 to \$49,999	0	253	205	62	24	0	544
\$50,000 to \$59,999	0	227	202	41	17	0	487
\$60,000 to \$69,999	0	188	173	42	19	0	422
\$70,000 to \$79,999	0	114	120	24	6	0	264
\$80,000 or More	0	80	90	22	6	0	198
Total	0	1636	1634	388	148	0	3806

Average Part-Time Pilot Grant MNSCU State Colleges: Summer Term 2014

Dependent Students	1-2 credits	3-5	6-8	9-11	12-14	15+	All
Less Than \$10,000		\$436	\$357				\$396
\$10,000 to \$19,999		\$216	\$56	\$9			\$158
\$20,000 to \$29,999		\$176	\$171	\$208	\$41		\$172
\$30,000 to \$39,999		\$253	\$238	\$216	\$89		\$236
\$40,000 to \$49,999		\$254	\$321	\$289	\$191		\$279
\$50,000 to \$59,999		\$274	\$337	\$364	\$233		\$303
\$60,000 to \$69,999		\$232	\$302	\$380	\$273		\$276
\$70,000 to \$79,999		\$261	\$364	\$436	\$345		\$322
\$80,000 or More		\$180	\$322	\$313	\$542		\$266
Total		\$248	\$298	\$308	\$212		\$273
Independent Students	1-2						
with Children	credits	3-5	6-8	9-11	12-14	15+	All
Less Than \$10,000							
\$10,000 to \$19,999		\$174	\$161				\$164
\$20,000 to \$29,999		\$27	\$79				\$59
\$30,000 to \$39,999		\$122	\$104	\$54			\$105
\$40,000 to \$49,999		\$164	\$168	\$109	\$138		\$157
\$50,000 to \$59,999		\$239	\$208	\$208	\$138		\$219
\$60,000 to \$69,999		\$229	\$266	\$258	\$208		\$248
\$70,000 to \$79,999		\$262	\$340	\$395	\$125		\$310
\$80,000 or More		\$207	\$252	\$396	\$368		\$255
Total		\$213	\$237	\$240	\$196		\$226
Independent Students	1-2						
No Children	credits	3-5	6-8	9-11	12-14	15+	All
Less Than \$10,000		\$230	\$322		\$64		\$252
\$10,000 to \$19,999		\$235	\$256	\$197	\$74		\$232
\$20,000 to \$29,999		\$445	\$614	\$465	\$183		\$517
\$30,000 to \$39,999		\$288	\$512	\$605	\$348		\$413
\$40,000 to \$49,999		\$213	\$365	\$398	\$237		\$303
\$50,000 to \$59,999		\$174	\$287	\$420	\$260		\$280
\$60,000 to \$69,999		\$206	\$412	\$245			\$319
\$70,000 to \$79,999		\$92	\$159				\$136
\$80,000 or More		\$83					\$83
Total		\$320	\$451	\$411	\$179		\$382
Total	1-2	3-5	6-8	9-11	12-14	15+	All
	credits			J			
Less Than \$10,000		\$247	\$324		\$64		\$261
\$10,000 to \$19,999		\$234	\$253	\$193	\$74		\$231
\$20,000 to \$29,999		\$410	\$554	\$436	\$162		\$472
\$30,000 to \$39,999		\$261	\$361	\$370	\$248		\$315
\$40,000 to \$49,999		\$231	\$296	\$270	\$183		\$258
\$50,000 to \$59,999		\$259	\$288	\$324	\$208		\$275
\$60,000 to \$69,999		\$230	\$290	\$336	\$259		\$267
\$70,000 to \$79,999		\$259	\$345	\$419	\$272		\$313
\$80,000 or More		\$192	\$286	\$354	\$397		\$259
\$80,000 or More	<u> </u>	7172	7200	7557	φ337		

Total Funds Part-Time Pilot Grant MNSCU State Colleges: Summer Term 2014

Total Funds Part-Time							
Dependent Students	1-2 credits	3-5	6-8	9-11	12-14	15+	All
Less Than \$10,000	\$0	\$436	\$357	\$0	\$0	\$0	\$792
\$10,000 to \$19,999	\$0	\$1,299	\$112	\$9	\$0	\$0	\$1,419
\$20,000 to \$29,999	\$0	\$5,458	\$6,341	\$1,868	\$123	\$0	\$13,790
\$30,000 to \$39,999	\$0	\$27,323	\$28,524	\$7,122	\$885	\$0	\$63,855
\$40,000 to \$49,999	\$0	\$42,154	\$37,240	\$10,421	\$2,099	\$0	\$91,913
\$50,000 to \$59,999	\$0	\$41,316	\$39,384	\$7,652	\$2,331	\$0	\$90,682
\$60,000 to \$69,999	\$0	\$25,786	\$25,649	\$10,271	\$4,091	\$0	\$65,797
\$70,000 to \$79,999	\$0	\$17,258	\$20,726	\$6,099	\$1,379	\$0	\$45,462
\$80,000 or More	\$0	\$6,836	\$14,158	\$3,442	\$542	\$0	\$24,979
Total	\$0	\$167,864	\$172,491	\$46,884	\$11,452	\$0	\$398,690
	0%	42%	43%	12%	3%	0%	100%
Independent Students							
with Children	1-2 credits	3-5	6-8	9-11	12-14	15+	All
Less Than \$10,000	\$0	\$0	\$0	\$0	\$0	\$0	\$0
\$10,000 to \$19,999	\$0	\$174	\$483	\$0	\$0	\$0	\$658
\$20,000 to \$29,999	\$0	\$80	\$395	\$0	\$0	<u>\$</u> 0	\$476
\$30,000 to \$39,999	\$0	\$2,687	\$2,391	\$375	\$0	<u>\$</u> 0	\$5,453
\$40,000 to \$49,999	\$0	\$7,872	\$7,746	\$1,532	\$1,100	\$0	\$18,251
\$50,000 to \$59,999	\$0	\$15,756	\$14,580	\$2,708	\$691	<u>\$</u> 0	\$33,736
\$60,000 to \$69,999	\$0	\$16,249	\$21,296	\$3,612	\$831	\$0	\$41,987
\$70,000 to \$79,999	\$0	\$12,068	\$20,037	\$3,951	\$250	\$0	\$36,307
\$80,000 or More	\$0	\$8,471	\$11,598	\$4,354	\$1,842	\$0	\$26,265
Total	\$0	\$63,357	\$78,528	\$16,533	\$4,713	\$0	\$163,131
-	0%	39%	48%	10%	3%	0%	100%
Independent Students							
No Children	1-2 credits	3-5	6-8	9-11	12-14	15+	All
Less Than \$10,000	\$0	\$2,527	\$4,511	\$0	\$257	\$0	\$7,295
\$10,000 to \$19,999	\$0 \$0	\$47,443	\$57,494	\$8,886	\$1,914	\$0 \$0	\$115,738
\$20,000 to \$29,999	\$0	\$107,201	\$170,098	\$33,038	\$3,115	\$0	\$313,452
\$30,000 to \$39,999	\$0	\$42,663	\$70,124	\$18,763	\$5,569	\$0 \$0	\$137,119
\$40,000 to \$49,999	\$0	\$8,304	\$15,715	\$4,772	\$1,185	\$0 \$0	\$29,976
\$50,000 to \$59,999	\$0	\$1,740	\$4,311	\$2,939	\$520	\$0 \$0	\$9,510
\$60,000 to \$69,999	\$0	\$1,239	\$3,300	\$2,555	\$0	\$0 \$0	\$4,784
\$70,000 to \$79,999	\$0	\$1,233	\$635	\$0	\$0 \$0	\$0 \$0	\$818
\$80,000 or More	\$0	\$83	\$0	\$0 \$0	\$0	\$0	\$83
Total	\$0	\$211,384	\$326,187	\$68,644	\$12,560	\$0	\$618,775
1000	γU	7211,30 1	7320,107	700,0			
	0%	34%	53%	11%	2%	0%	100%
Total	0%	34% 3-5	53% 6-8	11% 9-11	2% 12-14	0% 15±	100% All
Total	1-2 credits	3-5	6-8	9-11	12-14	15+	All
Less Than \$10,000	1-2 credits \$0	3-5 \$2,963	6-8 \$4,867	9-11 \$0	12-14 \$257	15+ \$0	All \$8,087
Less Than \$10,000 \$10,000 to \$19,999	1-2 credits \$0 \$0	3-5 \$2,963 \$48,916	6-8 \$4,867 \$58,089	9-11 \$0 \$8,895	12-14 \$257 \$1,914	\$0 \$0	\$8,087 \$117,815
Less Than \$10,000 \$10,000 to \$19,999 \$20,000 to \$29,999	1-2 credits \$0 \$0 \$0	3-5 \$2,963 \$48,916 \$112,739	6-8 \$4,867 \$58,089 \$176,835	9-11 \$0 \$8,895 \$34,906	\$257 \$1,914 \$3,238	\$0 \$0 \$0	\$8,087 \$117,815 \$327,719
Less Than \$10,000 \$10,000 to \$19,999 \$20,000 to \$29,999 \$30,000 to \$39,999	\$0 \$0 \$0 \$0 \$0	\$2,963 \$48,916 \$112,739 \$72,673	6-8 \$4,867 \$58,089 \$176,835 \$101,040	\$0 \$8,895 \$34,906 \$26,260	\$257 \$1,914 \$3,238 \$6,454	\$0 \$0 \$0 \$0	\$8,087 \$117,815 \$327,719 \$206,427
Less Than \$10,000 \$10,000 to \$19,999 \$20,000 to \$29,999 \$30,000 to \$39,999 \$40,000 to \$49,999	\$0 \$0 \$0 \$0 \$0 \$0	\$2,963 \$48,916 \$112,739 \$72,673 \$58,330	\$4,867 \$58,089 \$176,835 \$101,040 \$60,701	\$0 \$8,895 \$34,906 \$26,260 \$16,725	\$257 \$1,914 \$3,238 \$6,454 \$4,384	\$0 \$0 \$0 \$0 \$0 \$0	\$8,087 \$117,815 \$327,719 \$206,427 \$140,140
Less Than \$10,000 \$10,000 to \$19,999 \$20,000 to \$29,999 \$30,000 to \$39,999 \$40,000 to \$49,999 \$50,000 to \$59,999	\$0 \$0 \$0 \$0 \$0 \$0 \$0 \$0	\$2,963 \$48,916 \$112,739 \$72,673 \$58,330 \$58,812	\$4,867 \$58,089 \$176,835 \$101,040 \$60,701 \$58,275	\$0 \$8,895 \$34,906 \$26,260 \$16,725 \$13,299	\$257 \$1,914 \$3,238 \$6,454 \$4,384 \$3,542	\$0 \$0 \$0 \$0 \$0 \$0 \$0	\$8,087 \$117,815 \$327,719 \$206,427 \$140,140 \$133,928
Less Than \$10,000 \$10,000 to \$19,999 \$20,000 to \$29,999 \$30,000 to \$39,999 \$40,000 to \$49,999 \$50,000 to \$59,999 \$60,000 to \$69,999	\$0 \$0 \$0 \$0 \$0 \$0 \$0 \$0 \$0	\$2,963 \$48,916 \$112,739 \$72,673 \$58,330 \$58,812 \$43,273	\$4,867 \$58,089 \$176,835 \$101,040 \$60,701 \$58,275 \$50,244	\$0 \$8,895 \$34,906 \$26,260 \$16,725 \$13,299 \$14,129	\$257 \$1,914 \$3,238 \$6,454 \$4,384 \$3,542 \$4,922	\$0 \$0 \$0 \$0 \$0 \$0 \$0 \$0	\$8,087 \$117,815 \$327,719 \$206,427 \$140,140 \$133,928 \$112,568
Less Than \$10,000 \$10,000 to \$19,999 \$20,000 to \$29,999 \$30,000 to \$39,999 \$40,000 to \$49,999 \$50,000 to \$59,999 \$60,000 to \$69,999 \$70,000 to \$79,999	\$0 \$0 \$0 \$0 \$0 \$0 \$0 \$0 \$0 \$0 \$0 \$0 \$0 \$	\$2,963 \$48,916 \$112,739 \$72,673 \$58,330 \$58,812 \$43,273 \$29,509	\$4,867 \$58,089 \$176,835 \$101,040 \$60,701 \$58,275 \$50,244 \$41,398	\$0 \$8,895 \$34,906 \$26,260 \$16,725 \$13,299 \$14,129 \$10,050	\$257 \$1,914 \$3,238 \$6,454 \$4,384 \$3,542 \$4,922 \$1,629	\$0 \$0 \$0 \$0 \$0 \$0 \$0 \$0 \$0	\$8,087 \$117,815 \$327,719 \$206,427 \$140,140 \$133,928 \$112,568 \$82,586
Less Than \$10,000 \$10,000 to \$19,999 \$20,000 to \$29,999 \$30,000 to \$39,999 \$40,000 to \$49,999 \$50,000 to \$59,999 \$60,000 to \$69,999	\$0 \$0 \$0 \$0 \$0 \$0 \$0 \$0 \$0	\$2,963 \$48,916 \$112,739 \$72,673 \$58,330 \$58,812 \$43,273	\$4,867 \$58,089 \$176,835 \$101,040 \$60,701 \$58,275 \$50,244	\$0 \$8,895 \$34,906 \$26,260 \$16,725 \$13,299 \$14,129	\$257 \$1,914 \$3,238 \$6,454 \$4,384 \$3,542 \$4,922	\$0 \$0 \$0 \$0 \$0 \$0 \$0 \$0	\$8,087 \$117,815 \$327,719 \$206,427 \$140,140 \$133,928 \$112,568

MNSCU State Universities

Number of Students Receiving the Part-Time Pilot Funds: Summer Term 2014

Barrada de Carlo da de	1-2						
Dependent Students	credits	3-5	6-8	9-11	12-14	15+	All
Less Than \$10,000	0	0	1	0	0	0	1
\$10,000 to \$19,999	0	4	1	0	0	0	5
\$20,000 to \$29,999	0	22	23	5	5	0	55
\$30,000 to \$39,999	0	63	75	20	12	0	170
\$40,000 to \$49,999	0	82	116	37	13	0	248
\$50,000 to \$59,999	0	77	85	38	17	0	217
\$60,000 to \$69,999	0	81	83	33	14	0	211
\$70,000 to \$79,999	0	44	60	13	10	0	127
\$80,000 or More	0	47	45	14	14	0	120
Total	0	420	489	160	85	0	1154
Independent Students	1-2						
with Children	credits	3-5	6-8	9-11	12-14	15+	All
Less Than \$10,000	0	0	0	0	0	0	0
\$10,000 to \$19,999	0	0	0	0	0	0	0
\$20,000 to \$29,999	0	2	1	0	0	0	3
\$30,000 to \$39,999	0	3	9	1	1	0	14
\$40,000 to \$49,999	0	12	8	5	1	0	26
\$50,000 to \$59,999	0	3	15	3	5	0	26
\$60,000 to \$69,999	0	7	19	3	5	0	34
\$70,000 to \$79,999	0	8	15	2	3	0	28
\$80,000 or More	0	2	12	4	2	0	20
Total	0	37	79	18	17	0	151
Independent Students	1-2						
No Children	credits	3-5	6-8	9-11	12-14	15+	All
Less Than \$10,000	0	2	6	1	2	0	11
\$10,000 to \$19,999	0	32	52	19	15	0	118
\$20,000 to \$29,999	0	40	37	21	17	0	115
\$30,000 to \$39,999	0	16	46	12	13	0	87
\$40,000 to \$49,999	0	10	26	4	4	0	44
\$50,000 to \$59,999	0	3	2	1	1	0	7
\$60,000 to \$69,999	0	0	0	0	0	0	0
\$70,000 to \$79,999	0	1	0	0	0	0	1
\$80,000 or More	0	0	0	1	0	0	1
Total	0	104	169	59	52	0	384

Total	1-2 credits	3-5	6-8	9-11	12-14	15+	All
Less Than \$10,000	0	2	7	1	2	0	12
\$10,000 to \$19,999	0	36	53	19	15	0	123
\$20,000 to \$29,999	0	64	61	26	22	0	173
\$30,000 to \$39,999	0	82	130	33	26	0	271
\$40,000 to \$49,999	0	104	150	46	18	0	318
\$50,000 to \$59,999	0	83	102	42	23	0	250
\$60,000 to \$69,999	0	88	102	36	19	0	245
\$70,000 to \$79,999	0	53	75	15	13	0	156
\$80,000 or More	0	49	57	19	16	0	141
Total	0	561	737	237	154	0	1689

Average Part-Time Pilot Grant MNSCU State Universities: Summer Term 2014

Demandent Students	1-2						
Dependent Students	credits	3-5	6-8	9-11	12-14	15+	All
Less Than \$10,000			\$240				\$240
\$10,000 to \$19,999		\$324	\$47				\$268
\$20,000 to \$29,999		\$200	\$147	\$80	\$45		\$153
\$30,000 to \$39,999		\$254	\$277	\$269	\$110		\$256
\$40,000 to \$49,999		\$288	\$436	\$427	\$159		\$371
\$50,000 to \$59,999		\$325	\$474	\$513	\$342		\$417
\$60,000 to \$69,999		\$301	\$450	\$523	\$358		\$398
\$70,000 to \$79,999		\$299	\$521	\$627	\$318		\$439
\$80,000 or More		\$202	\$446	\$438	\$356		\$339
Total		\$279	\$417	\$454	\$266		\$361
Independent Students	1-2						
with Children	credits	3-5	6-8	9-11	12-14	15+	All
Less Than \$10,000							
\$10,000 to \$19,999							
\$20,000 to \$29,999		\$231	\$212				\$225
\$30,000 to \$39,999		\$74	\$112	\$86	\$3		\$94
\$40,000 to \$49,999		\$185	\$160	\$191	\$16		\$172
\$50,000 to \$59,999		\$125	\$343	\$482	\$136		\$294
\$60,000 to \$69,999		\$290	\$414	\$141	\$204		\$334
\$70,000 to \$79,999		\$316	\$472	\$496	\$356		\$416
\$80,000 or More		\$461	\$403	\$775	\$284		\$471
Total		\$237	\$347	\$389	\$197		\$308
Independent Students	1-2						
No Children	credits	3-5	6-8	9-11	12-14	15+	All
Less Than \$10,000		\$68	\$320	\$268	\$74		\$225
\$10,000 to \$19,999		\$274	\$297	\$169	\$75		\$242
\$20,000 to \$29,999		\$524	\$650	\$406	\$196		\$495
\$30,000 to \$39,999		\$387	\$680	\$650	\$395		\$579
\$40,000 to \$49,999		\$220	\$463	\$510	\$431		\$409
\$50,000 to \$59,999		\$366	\$372	\$836	\$307		\$427
\$60,000 to \$69,999							
\$70,000 to \$79,999		\$114					\$114
\$80,000 or More				\$376			\$376
Total		\$380	\$506	\$391	\$226		\$416

Total	1-2						
Total	credits	3-5	6-8	9-11	12-14	15+	All
Less Than \$10,000		\$68	\$309	\$268	\$74		\$226
\$10,000 to \$19,999		\$280	\$293	\$169	\$75		\$243
\$20,000 to \$29,999		\$404	\$453	\$343	\$162		\$381
\$30,000 to \$39,999		\$274	\$408	\$402	\$249		\$351
\$40,000 to \$49,999		\$270	\$426	\$409	\$212		\$360
\$50,000 to \$59,999		\$319	\$452	\$519	\$295		\$405
\$60,000 to \$69,999		\$300	\$444	\$491	\$317		\$389
\$70,000 to \$79,999		\$298	\$511	\$609	\$327		\$433
\$80,000 or More		\$212	\$437	\$506	\$347		\$358
Total		\$295	\$430	\$433	\$245		\$369

Total Funds Part-Time Pilot Grant MNSCU State Universities: Summer Term 2014

	1-2			Omversion			
Dependent Students	credits	3-5	6-8	9-11	12-14	15+	All
Less Than \$10,000	\$0	\$0	\$240	\$0	\$0	\$0	\$240
\$10,000 to \$19,999	\$0	\$1,295	\$47	\$0	\$0	\$0	\$1,342
\$20,000 to \$29,999	\$0	\$4,403	\$3,375	\$401	\$225	\$0	\$8,404
\$30,000 to \$39,999	\$0	\$16,029	\$20,771	\$5,388	\$1,321	\$0	\$43,508
\$40,000 to \$49,999	\$0	\$23,608	\$50,561	\$15,808	\$2,069	\$0	\$92,046
\$50,000 to \$59,999	\$0	\$25,009	\$40,254	\$19,500	\$5,809	\$0	\$90,571
\$60,000 to \$69,999	\$0	\$24,403	\$37,374	\$17,257	\$5,005	\$0	\$84,039
\$70,000 to \$79,999	\$0	\$13,148	\$31,257	\$8,145	\$3,179	\$0	\$55,729
\$80,000 or More	\$0	\$9,477	\$20,083	\$6,137	\$4,985	\$0	\$40,683
Total	\$0	\$117,373	\$203,962	\$72,636	\$22,593	\$0	\$416,563
	0%	28%	49%	17%	5%	0%	100%
Independent Students	1-2						
with Children	credits	3-5	6-8	9-11	12-14	15+	All
Less Than \$10,000	\$0	\$0	\$0	\$0	\$0	\$0	\$0
\$10,000 to \$19,999	\$0 \$0	\$0 \$0	\$0 \$0	\$0 \$0	\$0 \$0	\$0 \$0	\$0
\$20,000 to \$29,999	\$0	\$463	\$212	\$0 \$0	\$0	\$0 \$0	\$675
\$30,000 to \$39,999	\$0	\$222	\$1,011	\$86	\$3	\$0 \$0	\$1,322
\$40,000 to \$49,999	\$0 \$0	\$2,224	\$1,011	\$957	\$16	\$0 \$0	\$4,478
\$50,000 to \$59,999	\$0 \$0	\$375	\$5,149	\$1,446	\$679	\$0 \$0	\$7,649
\$60,000 to \$69,999	\$0 \$0	\$2,029	\$7,871	\$1,446	\$1,021	\$0 \$0	\$11,343
\$70,000 to \$79,999	\$0 \$0		\$7,071	\$993	\$1,021	\$0 \$0	
	\$0 \$0	\$2,525 \$921		\$3,102	\$1,069	\$0 \$0	\$11,660 \$9,421
\$80,000 or More			\$4,831				
Total	\$0 0%	\$8,759 19%	\$27,429 59%	\$7,006 15%	\$3,355 7%	\$0 0%	\$46,548 100%
Independent Students	1-2	1976	39/6	15/6	7 /0	0/8	100%
		2 5	6.0	0.44	12.11	45.	A 11
No Children	credits	3-5	6-8	9-11	12-14	15+	All
Less Than \$10,000	\$0	\$137	\$1,923	\$268	\$148	\$0	\$2,475
\$10,000 to \$19,999	\$0	\$8,772	\$15,463	\$3,208	\$1,128	\$0	\$28,570
\$20,000 to \$29,999	\$0	\$20,975	\$24,043	\$8,521	\$3,329	\$0	\$56,868
\$30,000 to \$39,999	\$0	\$6,186	\$31,283	\$7,795	\$5,141	\$0	\$50,404
\$40,000 to \$49,999	\$0	\$2,203	\$12,049	\$2,039	\$1,725	\$0	\$18,016
\$50,000 to \$59,999	\$0	\$1,099	\$744	\$836	\$307	\$0	\$2,986
\$60,000 to \$69,999	\$0	\$0	\$0	\$0	\$0	\$0	ćΛ
\$70,000 to \$79,999							\$0
COO OOO or Mara	\$0	\$114	\$0	\$0	\$0	\$0	\$114
\$80,000 or More	\$0	\$114 \$0	\$0 \$0	\$0 \$376	\$0 \$0	\$0 \$0	\$114 \$376
Total	\$0 \$0	\$114 \$0 \$39,485	\$0 \$0 \$85,504	\$0 \$376 \$23,043	\$0 \$0 \$11,778	\$0 \$0 \$0	\$114 \$376 \$159,810
	\$0 \$0 0%	\$114 \$0	\$0 \$0	\$0 \$376	\$0 \$0	\$0 \$0	\$114 \$376
Total	\$0 \$0	\$114 \$0 \$39,485	\$0 \$0 \$85,504	\$0 \$376 \$23,043	\$0 \$0 \$11,778	\$0 \$0 \$0	\$114 \$376 \$159,810
	\$0 \$0 0%	\$114 \$0 \$39,485	\$0 \$0 \$85,504	\$0 \$376 \$23,043	\$0 \$0 \$11,778	\$0 \$0 \$0	\$114 \$376 \$159,810
Total	\$0 \$0 0%	\$114 \$0 \$39,485 25%	\$0 \$0 \$85,504 54%	\$0 \$376 \$23,043 14%	\$0 \$0 \$11,778 7%	\$0 \$0 \$0 0%	\$114 \$376 \$159,810 100 %
Total	\$0 \$0 0% 1-2 credits	\$114 \$0 \$39,485 25%	\$0 \$0 \$85,504 54%	\$0 \$376 \$23,043 14% 9-11	\$0 \$0 \$11,778 7%	\$0 \$0 \$0 0%	\$114 \$376 \$159,810 100%
Total Total Less Than \$10,000	\$0 \$0 0% 1-2 credits	\$114 \$0 \$39,485 25% 3-5 \$137	\$0 \$0 \$85,504 54% 6-8 \$2,163	\$0 \$376 \$23,043 14% 9-11 \$268 \$3,208	\$0 \$0 \$11,778 7% 12-14 \$148 \$1,128	\$0 \$0 \$0 0%	\$114 \$376 \$159,810 100% All \$2,715 \$29,913
Total Total Less Than \$10,000 \$10,000 to \$19,999	\$0 \$0 0% 1-2 credits \$0 \$0	\$114 \$0 \$39,485 25% 3-5 \$137 \$10,067	\$0 \$0 \$85,504 54% 6-8 \$2,163 \$15,509	\$0 \$376 \$23,043 14% 9-11 \$268	\$0 \$0 \$11,778 7% 12-14 \$148	\$0 \$0 \$0 0% 15+ \$0 \$0	\$114 \$376 \$159,810 100% All \$2,715 \$29,913 \$65,947
Total Total Less Than \$10,000 \$10,000 to \$19,999 \$20,000 to \$29,999 \$30,000 to \$39,999	\$0 \$0 0% 1-2 credits \$0 \$0	\$114 \$0 \$39,485 25% 3-5 \$137 \$10,067 \$25,840 \$22,438	\$0 \$85,504 54% 6-8 \$2,163 \$15,509 \$27,629 \$53,064	\$0 \$376 \$23,043 14% 9-11 \$268 \$3,208 \$8,923 \$13,269	\$0 \$0 \$11,778 7% 12-14 \$148 \$1,128 \$3,555 \$6,465	\$0 \$0 \$0 0% 15+ \$0 \$0 \$0	\$114 \$376 \$159,810 100% All \$2,715 \$29,913 \$65,947 \$95,235
Total Total Less Than \$10,000 \$10,000 to \$19,999 \$20,000 to \$29,999	\$0 \$0 0% 1-2 credits \$0 \$0 \$0 \$0	\$114 \$0 \$39,485 25% 3-5 \$137 \$10,067 \$25,840 \$22,438 \$28,035	\$0 \$85,504 54% 6-8 \$2,163 \$15,509 \$27,629 \$53,064 \$63,892	\$0 \$376 \$23,043 14% 9-11 \$268 \$3,208 \$8,923	\$0 \$0 \$11,778 7% 12-14 \$148 \$1,128 \$3,555 \$6,465 \$3,809	\$0 \$0 \$0 0% 15+ \$0 \$0 \$0	\$114 \$376 \$159,810 100% All \$2,715 \$29,913 \$65,947 \$95,235 \$114,540
Total Total Less Than \$10,000 \$10,000 to \$19,999 \$20,000 to \$29,999 \$30,000 to \$39,999 \$40,000 to \$49,999	\$0 \$0 0% 1-2 credits \$0 \$0 \$0 \$0 \$0 \$0 \$0	\$114 \$0 \$39,485 25% 3-5 \$137 \$10,067 \$25,840 \$22,438 \$28,035 \$26,484	\$0 \$85,504 54% 6-8 \$2,163 \$15,509 \$27,629 \$53,064 \$63,892 \$46,146	\$0 \$376 \$23,043 14% 9-11 \$268 \$3,208 \$8,923 \$13,269 \$18,804 \$21,782	\$0 \$0 \$11,778 7% 12-14 \$148 \$1,128 \$3,555 \$6,465 \$3,809 \$6,795	\$0 \$0 \$0 0% 15+ \$0 \$0 \$0 \$0 \$0	\$114 \$376 \$159,810 100% All \$2,715 \$29,913 \$65,947 \$95,235 \$114,540 \$101,206
Total Total Less Than \$10,000 \$10,000 to \$19,999 \$20,000 to \$29,999 \$30,000 to \$39,999 \$40,000 to \$49,999 \$50,000 to \$59,999 \$60,000 to \$69,999	\$0 \$0 0% 1-2 credits \$0 \$0 \$0 \$0 \$0 \$0 \$0 \$0 \$0 \$0	\$114 \$0 \$39,485 25% 3-5 \$137 \$10,067 \$25,840 \$22,438 \$28,035 \$26,484 \$26,432	\$0 \$85,504 54% 6-8 \$2,163 \$15,509 \$27,629 \$53,064 \$63,892 \$46,146 \$45,245	\$0 \$376 \$23,043 14% 9-11 \$268 \$3,208 \$8,923 \$13,269 \$18,804 \$21,782 \$17,679	\$0 \$11,778 7% 12-14 \$148 \$1,128 \$3,555 \$6,465 \$3,809 \$6,795 \$6,026	\$0 \$0 \$0 0% 15+ \$0 \$0 \$0 \$0 \$0 \$0	\$114 \$376 \$159,810 100% All \$2,715 \$29,913 \$65,947 \$95,235 \$114,540 \$101,206 \$95,382
Total Less Than \$10,000 \$10,000 to \$19,999 \$20,000 to \$29,999 \$30,000 to \$39,999 \$40,000 to \$49,999 \$50,000 to \$59,999 \$60,000 to \$69,999 \$70,000 to \$79,999	\$0 \$0 0% 1-2 credits \$0 \$0 \$0 \$0 \$0 \$0 \$0 \$0 \$0 \$0	\$114 \$0 \$39,485 25% 3-5 \$137 \$10,067 \$25,840 \$22,438 \$28,035 \$26,484 \$26,432 \$15,787	\$0 \$85,504 54% 6-8 \$2,163 \$15,509 \$27,629 \$53,064 \$63,892 \$46,146 \$45,245 \$38,332	\$0 \$376 \$23,043 14% 9-11 \$268 \$3,208 \$8,923 \$13,269 \$18,804 \$21,782 \$17,679 \$9,138	\$0 \$11,778 7% 12-14 \$148 \$1,128 \$3,555 \$6,465 \$3,809 \$6,795 \$6,026 \$4,248	\$0 \$0 \$0 0% 15+ \$0 \$0 \$0 \$0 \$0 \$0 \$0 \$0	\$114 \$376 \$159,810 100% All \$2,715 \$29,913 \$65,947 \$95,235 \$114,540 \$101,206 \$95,382 \$67,504
Total Total Less Than \$10,000 \$10,000 to \$19,999 \$20,000 to \$29,999 \$30,000 to \$39,999 \$40,000 to \$49,999 \$50,000 to \$59,999 \$60,000 to \$69,999	\$0 \$0 0% 1-2 credits \$0 \$0 \$0 \$0 \$0 \$0 \$0 \$0 \$0 \$0	\$114 \$0 \$39,485 25% 3-5 \$137 \$10,067 \$25,840 \$22,438 \$28,035 \$26,484 \$26,432	\$0 \$85,504 54% 6-8 \$2,163 \$15,509 \$27,629 \$53,064 \$63,892 \$46,146 \$45,245	\$0 \$376 \$23,043 14% 9-11 \$268 \$3,208 \$8,923 \$13,269 \$18,804 \$21,782 \$17,679	\$0 \$11,778 7% 12-14 \$148 \$1,128 \$3,555 \$6,465 \$3,809 \$6,795 \$6,026	\$0 \$0 \$0 0% 15+ \$0 \$0 \$0 \$0 \$0 \$0	\$114 \$376 \$159,810 100% All \$2,715 \$29,913 \$65,947 \$95,235 \$114,540 \$101,206 \$95,382

Part-Time Pilot MNSCU Totals

Number of Students Receiving the Part-Time Pilot Funds: Summer Term 2014

Dependent Students	1-2						
•	credits	3-5	6-8	9-11	12-14	15+	All
Less Than \$10,000	0	1	2	0	0	0	3
\$10,000 to \$19,999	0	10	3	1	0	0	14
\$20,000 to \$29,999	0	53	60	14	8	0	135
\$30,000 to \$39,999	0	171	195	53	22	0	441
\$40,000 to \$49,999	0	248	232	73	24	0	577
\$50,000 to \$59,999	0	228	202	59	27	0	516
\$60,000 to \$69,999	0	192	168	60	29	0	449
\$70,000 to \$79,999	0	110	117	27	14	0	268
\$80,000 or More	0	85	89	25	15	0	214
Total	0	1098	1068	312	139	0	2617
Independent Students	1-2						
with Children	credits	3-5	6-8	9-11	12-14	15+	All
Less Than \$10,000	0	0	0	0	0	0	0
\$10,000 to \$19,999	0	1	3	0	0	0	4
\$20,000 to \$29,999	0	5	6	0	0	0	11
\$30,000 to \$39,999	0	25	32	8	1	0	66
\$40,000 to \$49,999	0	60	54	19	9	0	142
\$50,000 to \$59,999	0	69	85	16	10	0	180
\$60,000 to \$69,999	0	78	99	17	9	0	203
\$70,000 to \$79,999	0	54	74	12	5	0	145
\$80,000 or More	0	43	58	15	7	0	123
Total	0	335	411	87	41	0	874
Independent Students	1-2						
No Children	credits	3-5	6-8	9-11	12-14	15+	All
Less Than \$10,000	0	13	20	1	6	0	40
\$10,000 to \$19,999	0	234	277	64	41	0	616
\$20,000 to \$29,999	0	281	314	92	34	0	721
\$30,000 to \$39,999	0	164	183	43	29	0	419
\$40,000 to \$49,999	0	49	69	16	9	0	143
\$50,000 to \$59,999	0	13	17	8	3	0	41
\$60,000 to \$69,999	0	6	8	1	0	0	15
\$70,000 to \$79,999	0	3	4	0	0	0	7
\$80,000 or More	0	1	0	1	0	0	2
Total	0	764	892	226	122	0	2004

Total	1-2 credits	3-5	6-8	9-11	12-14	15+	All
	Ciedits	3-3		J-11	12-14	131	
Less Than \$10,000	0	14	22	1	6	0	43
\$10,000 to \$19,999	0	245	283	65	41	0	634
\$20,000 to \$29,999	0	339	380	106	42	0	867
\$30,000 to \$39,999	0	360	410	104	52	0	926
\$40,000 to \$49,999	0	357	355	108	42	0	862
\$50,000 to \$59,999	0	310	304	83	40	0	737
\$60,000 to \$69,999	0	276	275	78	38	0	667
\$70,000 to \$79,999	0	167	195	39	19	0	420
\$80,000 or More	0	129	147	41	22	0	339
Total	0	2197	2371	625	302	0	5495

Average Part-Time Pilot Grant MNSCU: Summer Term 2014

Daman damb Charlente	1-2						
Dependent Students	credits	3-5	6-8	9-11	12-14	15+	All
Less Than \$10,000		\$436	\$298				\$344
\$10,000 to \$19,999		\$259	\$53	\$9			\$197
\$20,000 to \$29,999		\$186	\$162	\$162	\$44		\$164
\$30,000 to \$39,999		\$254	\$253	\$236	\$100		\$243
\$40,000 to \$49,999		\$265	\$378	\$359	\$174		\$319
\$50,000 to \$59,999		\$291	\$394	\$460	\$301		\$351
\$60,000 to \$69,999		\$261	\$375	\$459	\$314		\$334
\$70,000 to \$79,999		\$276	\$444	\$528	\$326		\$378
\$80,000 or More		\$192	\$385	\$383	\$369		\$307
Total		\$260	\$352	\$383	\$245		\$312
Independent Students	1-2						
with Children	credits	3-5	6-8	9-11	12-14	15+	All
Less Than \$10,000							
\$10,000 to \$19,999		\$174	\$161				\$164
\$20,000 to \$29,999		\$109	\$101				\$105
\$30,000 to \$39,999		\$116	\$106	\$58	\$3		\$103
\$40,000 to \$49,999		\$168	\$167	\$131	\$124		\$160
\$50,000 to \$59,999		\$234	\$232	\$260	\$137		\$230
\$60,000 to \$69,999		\$234	\$295	\$237	\$206		\$263
\$70,000 to \$79,999		\$270	\$366	\$412	\$264		\$331
\$80,000 or More		\$218	\$283	\$497	\$344		\$290
Total		\$215	\$258	\$271	\$197		\$240
Independent Students	1-2						
No Children	credits	3-5	6-8	9-11	12-14	15+	All
Less Than \$10,000		\$205	\$322	\$268	\$68		\$244
\$10,000 to \$19,999		\$240	\$263	\$189	\$74		\$234
\$20,000 to \$29,999		\$456	\$618	\$452	\$190		\$514
\$30,000 to \$39,999		\$298	\$554	\$618	\$369		\$448
\$40,000 to \$49,999		\$214	\$402	\$426	\$323		\$336
\$50,000 to \$59,999		\$218	\$297	\$472	\$276		\$305
\$60,000 to \$69,999		\$206	\$412	\$245			\$319
\$70,000 to \$79,999		\$99	\$159				\$133
\$80,000 or More		\$83		\$376			\$230
Total		\$328	\$462	\$406	\$199		\$389

Total	1-2						
Total	credits	3-5	6-8	9-11	12-14	15+	All
Less Than \$10,000		\$221	\$320	\$268	\$68		\$251
\$10,000 to \$19,999		\$241	\$260	\$186	\$74		\$233
\$20,000 to \$29,999		\$409	\$538	\$413	\$162		\$454
\$30,000 to \$39,999		\$264	\$376	\$380	\$248		\$326
\$40,000 to \$49,999		\$242	\$351	\$329	\$195		\$295
\$50,000 to \$59,999		\$275	\$343	\$423	\$258		\$319
\$60,000 to \$69,999		\$253	\$347	\$408	\$288		\$312
\$70,000 to \$79,999		\$271	\$409	\$492	\$309		\$357
\$80,000 or More		\$200	\$345	\$425	\$361		\$300
Total		\$277	\$377	\$376	\$220		\$328

Total Funds Part-Time Pilot Grant MNSCU: Summer Term 2014

Less Than \$10,000 \$10,000 to \$19,999 \$20,000 to \$29,999 \$30,000 to \$39,999 \$40,000 to \$59,999 \$50,000 to \$59,999 \$60,000 to \$79,999 \$80,000 or More Total Independent Students with Children Less Than \$10,000 \$10,000 to \$19,999 \$20,000 to \$29,999 \$30,000 to \$39,999 \$40,000 to \$49,999 \$50,000 to \$59,999 \$60,000 to \$79,999 \$80,000 to \$10,000 \$10,000 to \$10,000	1-2 credits \$0 \$0 \$0 \$0 \$0 \$0 \$0 \$0 \$0 \$0 \$0 \$0 \$0	3-5 \$436 \$2,594 \$9,860 \$43,353 \$65,762 \$66,325 \$50,189 \$30,406 \$16,313 \$285,238 35% 3-5 \$0 \$174 \$543 \$2,909 \$10,096 \$16,131 \$18,278 \$14,592 \$9,392 \$72,116 34%	6-8 \$596 \$159 \$9,716 \$49,295 \$87,801 \$79,637 \$63,023 \$51,983 \$34,241 \$376,452 46% 6-8 \$0 \$483 \$607 \$3,402 \$9,028 \$19,729 \$29,167 \$27,111 \$16,428 \$105,956 51%	9-11 \$0 \$9 \$2,270 \$12,510 \$26,229 \$27,151 \$27,528 \$14,244 \$9,580 \$119,519 15% 9-11 \$0 \$0 \$0 \$461 \$2,489 \$4,154 \$4,035 \$4,944 \$7,456 \$23,539	\$0 \$0 \$348 \$2,206 \$4,168 \$8,140 \$9,097 \$4,558 \$5,528 \$34,044 4% 12-14 \$0 \$0 \$0 \$1,116 \$1,370 \$1,851 \$1,319 \$2,409	\$0 \$0 \$0 \$0 \$0 \$0 \$0 \$0 \$0 \$0 \$0 \$0 \$0 \$	\$1,032 \$2,762 \$22,194 \$107,363 \$183,960 \$181,254 \$149,837 \$101,191 \$65,661 \$815,253 100% All \$0 \$658 \$1,151 \$6,775 \$22,729 \$41,384 \$53,330 \$47,967 \$35,686
Less Than \$10,000 \$10,000 to \$19,999 \$20,000 to \$29,999 \$30,000 to \$39,999 \$40,000 to \$59,999 \$50,000 to \$59,999 \$60,000 to \$69,999 \$70,000 to \$79,999 \$80,000 or More Total Independent Students with Children Less Than \$10,000 \$10,000 to \$19,999 \$20,000 to \$29,999 \$30,000 to \$29,999 \$40,000 to \$49,999 \$50,000 to \$59,999 \$60,000 to \$69,999 \$70,000 to \$79,999 \$80,000 or More Total Independent Students No Children Less Than \$10,000 \$10,000 to \$1	\$0 \$0 \$0 \$0 \$0 \$0 \$0 \$0 \$0 \$0 1-2 credits \$0 \$0 \$0 \$0 \$0	\$436 \$2,594 \$9,860 \$43,353 \$65,762 \$66,325 \$50,189 \$30,406 \$16,313 \$285,238 35% 3-5 \$0 \$174 \$543 \$2,909 \$10,096 \$16,131 \$18,278 \$14,592 \$9,392 \$72,116	\$596 \$159 \$9,716 \$49,295 \$87,801 \$79,637 \$63,023 \$51,983 \$34,241 \$376,452 46% 6-8 \$0 \$483 \$607 \$3,402 \$9,028 \$19,729 \$29,167 \$27,111 \$16,428 \$105,956	\$0 \$9 \$2,270 \$12,510 \$26,229 \$27,151 \$27,528 \$14,244 \$9,580 \$119,519 15% 9-11 \$0 \$0 \$0 \$461 \$2,489 \$4,154 \$4,035 \$4,944 \$7,456	\$0 \$348 \$2,206 \$4,168 \$8,140 \$9,097 \$4,558 \$5,528 \$34,044 4% 12-14 \$0 \$0 \$0 \$3 \$1,116 \$1,370 \$1,851 \$1,319 \$2,409	\$0 \$0 \$0 \$0 \$0 \$0 \$0 \$0 \$0 \$0 \$0 \$0	\$1,032 \$2,762 \$22,194 \$107,363 \$183,960 \$181,254 \$149,837 \$101,191 \$65,661 \$815,253 100% All \$0 \$658 \$1,151 \$6,775 \$22,729 \$41,384 \$53,330 \$47,967
\$10,000 to \$19,999 \$20,000 to \$29,999 \$30,000 to \$39,999 \$40,000 to \$49,999 \$50,000 to \$59,999 \$60,000 to \$69,999 \$70,000 to \$79,999 \$80,000 or More Total Independent Students with Children Less Than \$10,000 \$10,000 to \$19,999 \$20,000 to \$29,999 \$30,000 to \$39,999 \$40,000 to \$49,999 \$50,000 to \$59,999 \$70,000 to \$79,999 \$80,000 or More Total Independent Students No Children Less Than \$10,000 \$10,000 to \$10,00	\$0 \$0 \$0 \$0 \$0 \$0 \$0 \$0 \$0 1-2 credits \$0 \$0 \$0 \$0 \$0	\$2,594 \$9,860 \$43,353 \$65,762 \$66,325 \$50,189 \$30,406 \$16,313 \$285,238 35% 3-5 \$0 \$174 \$543 \$2,909 \$10,096 \$16,131 \$18,278 \$14,592 \$9,392 \$72,116	\$159 \$9,716 \$49,295 \$87,801 \$79,637 \$63,023 \$51,983 \$34,241 \$376,452 46% 6-8 \$0 \$483 \$607 \$3,402 \$9,028 \$19,729 \$29,167 \$27,111 \$16,428 \$105,956	\$9 \$2,270 \$12,510 \$26,229 \$27,151 \$27,528 \$14,244 \$9,580 \$119,519 15% 9-11 \$0 \$0 \$0 \$461 \$2,489 \$4,154 \$4,035 \$4,944 \$7,456	\$0 \$348 \$2,206 \$4,168 \$8,140 \$9,097 \$4,558 \$5,528 \$34,044 4% 12-14 \$0 \$0 \$0 \$0 \$1,116 \$1,370 \$1,851 \$1,319 \$2,409	\$0 \$0 \$0 \$0 \$0 \$0 \$0 \$0 \$0 15+ \$0 \$0 \$0 \$0 \$0 \$0	\$2,762 \$22,194 \$107,363 \$183,960 \$181,254 \$149,837 \$101,191 \$65,661 \$815,253 100% All \$0 \$658 \$1,151 \$6,775 \$22,729 \$41,384 \$53,330 \$47,967
\$20,000 to \$29,999 \$30,000 to \$39,999 \$40,000 to \$49,999 \$50,000 to \$59,999 \$60,000 to \$69,999 \$70,000 to \$79,999 \$80,000 or More Total Independent Students with Children Less Than \$10,000 \$10,000 to \$19,999 \$20,000 to \$29,999 \$30,000 to \$39,999 \$40,000 to \$49,999 \$50,000 to \$59,999 \$70,000 to \$79,999 \$80,000 or More Total Independent Students No Children Less Than \$10,000 \$10,000 to \$10,000	\$0 \$0 \$0 \$0 \$0 \$0 \$0 \$0 1-2 credits \$0 \$0 \$0 \$0 \$0	\$9,860 \$43,353 \$65,762 \$66,325 \$50,189 \$30,406 \$16,313 \$285,238 35% 3-5 \$0 \$174 \$543 \$2,909 \$10,096 \$16,131 \$18,278 \$14,592 \$9,392 \$72,116	\$9,716 \$49,295 \$87,801 \$79,637 \$63,023 \$51,983 \$34,241 \$376,452 46% 6-8 \$0 \$483 \$607 \$3,402 \$9,028 \$19,729 \$29,167 \$27,111 \$16,428 \$105,956	\$2,270 \$12,510 \$26,229 \$27,151 \$27,528 \$14,244 \$9,580 \$119,519 15% 9-11 \$0 \$0 \$0 \$461 \$2,489 \$4,154 \$4,035 \$4,944 \$7,456	\$348 \$2,206 \$4,168 \$8,140 \$9,097 \$4,558 \$5,528 \$34,044 4% 12-14 \$0 \$0 \$0 \$0 \$1,116 \$1,370 \$1,851 \$1,319 \$2,409	\$0 \$0 \$0 \$0 \$0 \$0 \$0 \$0 15+ \$0 \$0 \$0 \$0 \$0	\$22,194 \$107,363 \$183,960 \$181,254 \$149,837 \$101,191 \$65,661 \$815,253 100% All \$0 \$658 \$1,151 \$6,775 \$22,729 \$41,384 \$53,330 \$47,967
\$30,000 to \$39,999 \$40,000 to \$49,999 \$50,000 to \$59,999 \$60,000 to \$79,999 \$70,000 to \$79,999 \$80,000 or More Total Independent Students with Children Less Than \$10,000 \$10,000 to \$19,999 \$20,000 to \$29,999 \$30,000 to \$39,999 \$40,000 to \$49,999 \$50,000 to \$59,999 \$70,000 to \$79,999 \$80,000 or More Total Independent Students No Children Less Than \$10,000 \$10,000 to \$79,999 \$80,000 or More Total Independent Students No Children Less Than \$10,000 \$10,000 to \$19,999 \$20,000 to \$29,999 \$30,000 to \$39,999 \$40,000 to \$49,999 \$50,000 to \$59,999 \$50,000 to \$59,999 \$60,000 to \$59,999	\$0 \$0 \$0 \$0 \$0 \$0 \$0 1-2 credits \$0 \$0 \$0 \$0 \$0	\$43,353 \$65,762 \$66,325 \$50,189 \$30,406 \$16,313 \$285,238 35% 3-5 \$0 \$174 \$543 \$2,909 \$10,096 \$16,131 \$18,278 \$14,592 \$9,392 \$72,116	\$49,295 \$87,801 \$79,637 \$63,023 \$51,983 \$34,241 \$376,452 46% 6-8 \$0 \$483 \$607 \$3,402 \$9,028 \$19,729 \$29,167 \$27,111 \$16,428 \$105,956	\$12,510 \$26,229 \$27,151 \$27,528 \$14,244 \$9,580 \$119,519 15% 9-11 \$0 \$0 \$0 \$461 \$2,489 \$4,154 \$4,035 \$4,944 \$7,456	\$2,206 \$4,168 \$8,140 \$9,097 \$4,558 \$5,528 \$34,044 4% 12-14 \$0 \$0 \$0 \$0 \$1,116 \$1,370 \$1,851 \$1,319 \$2,409	\$0 \$0 \$0 \$0 \$0 \$0 \$0 0% 15+ \$0 \$0 \$0 \$0 \$0	\$107,363 \$183,960 \$181,254 \$149,837 \$101,191 \$65,661 \$815,253 100% All \$0 \$658 \$1,151 \$6,775 \$22,729 \$41,384 \$53,330 \$47,967
\$40,000 to \$49,999 \$50,000 to \$59,999 \$60,000 to \$69,999 \$70,000 to \$79,999 \$80,000 or More Total Independent Students with Children Less Than \$10,000 \$10,000 to \$19,999 \$20,000 to \$29,999 \$30,000 to \$39,999 \$40,000 to \$49,999 \$50,000 to \$59,999 \$70,000 to \$79,999 \$80,000 or More Total Independent Students No Children Less Than \$10,000 \$10,000 to \$10,000	\$0 \$0 \$0 \$0 \$0 \$0 % 1-2 credits \$0 \$0 \$0 \$0 \$0 \$0	\$65,762 \$66,325 \$50,189 \$30,406 \$16,313 \$285,238 35% 3-5 \$0 \$174 \$543 \$2,909 \$10,096 \$16,131 \$18,278 \$14,592 \$9,392 \$72,116	\$87,801 \$79,637 \$63,023 \$51,983 \$34,241 \$376,452 46% 6-8 \$0 \$483 \$607 \$3,402 \$9,028 \$19,729 \$29,167 \$27,111 \$16,428 \$105,956	\$26,229 \$27,151 \$27,528 \$14,244 \$9,580 \$119,519 15% 9-11 \$0 \$0 \$0 \$461 \$2,489 \$4,154 \$4,035 \$4,944 \$7,456	\$4,168 \$8,140 \$9,097 \$4,558 \$5,528 \$34,044 4% 12-14 \$0 \$0 \$0 \$0 \$1,116 \$1,370 \$1,851 \$1,319 \$2,409	\$0 \$0 \$0 \$0 \$0 \$0 0% 15+ \$0 \$0 \$0 \$0 \$0	\$183,960 \$181,254 \$149,837 \$101,191 \$65,661 \$815,253 100% All \$0 \$658 \$1,151 \$6,775 \$22,729 \$41,384 \$53,330 \$47,967
\$50,000 to \$59,999 \$60,000 to \$69,999 \$70,000 to \$79,999 \$80,000 or More Total Independent Students with Children Less Than \$10,000 \$10,000 to \$19,999 \$20,000 to \$29,999 \$30,000 to \$39,999 \$40,000 to \$49,999 \$50,000 to \$59,999 \$60,000 to \$79,999 \$80,000 or More Total Independent Students No Children Less Than \$10,000 \$10,000 to \$19,999 \$20,000 to \$29,999 \$30,000 to \$39,999 \$40,000 to \$49,999 \$50,000 to \$59,999 \$60,000 to \$59,999	\$0 \$0 \$0 \$0 % 1-2 credits \$0 \$0 \$0 \$0 \$0 \$0	\$66,325 \$50,189 \$30,406 \$16,313 \$285,238 35% 3-5 \$0 \$174 \$543 \$2,909 \$10,096 \$16,131 \$18,278 \$14,592 \$9,392 \$72,116	\$79,637 \$63,023 \$51,983 \$34,241 \$376,452 46% 6-8 \$0 \$483 \$607 \$3,402 \$9,028 \$19,729 \$29,167 \$27,111 \$16,428 \$105,956	\$27,151 \$27,528 \$14,244 \$9,580 \$119,519 15% 9-11 \$0 \$0 \$0 \$461 \$2,489 \$4,154 \$4,035 \$4,944 \$7,456	\$8,140 \$9,097 \$4,558 \$5,528 \$34,044 4% 12-14 \$0 \$0 \$0 \$1,116 \$1,370 \$1,851 \$1,319 \$2,409	\$0 \$0 \$0 \$0 \$0 0% 15+ \$0 \$0 \$0 \$0 \$0	\$181,254 \$149,837 \$101,191 \$65,661 \$815,253 100% All \$0 \$658 \$1,151 \$6,775 \$22,729 \$41,384 \$53,330 \$47,967
\$60,000 to \$69,999 \$70,000 to \$79,999 \$80,000 or More Total Independent Students with Children Less Than \$10,000 \$10,000 to \$19,999 \$20,000 to \$29,999 \$30,000 to \$39,999 \$40,000 to \$49,999 \$50,000 to \$59,999 \$70,000 to \$79,999 \$80,000 or More Total Independent Students No Children Less Than \$10,000 \$10,000 to \$19,999 \$20,000 to \$29,999 \$30,000 to \$39,999 \$40,000 to \$49,999 \$50,000 to \$59,999 \$50,000 to \$59,999 \$50,000 to \$59,999 \$50,000 to \$59,999	\$0 \$0 \$0 % 1-2 credits \$0 \$0 \$0 \$0 \$0 \$0	\$50,189 \$30,406 \$16,313 \$285,238 35% 3-5 \$0 \$174 \$543 \$2,909 \$10,096 \$16,131 \$18,278 \$14,592 \$9,392 \$72,116	\$63,023 \$51,983 \$34,241 \$376,452 46% 6-8 \$0 \$483 \$607 \$3,402 \$9,028 \$19,729 \$29,167 \$27,111 \$16,428 \$105,956	\$27,528 \$14,244 \$9,580 \$119,519 15% 9-11 \$0 \$0 \$0 \$461 \$2,489 \$4,154 \$4,035 \$4,944 \$7,456	\$9,097 \$4,558 \$5,528 \$34,044 4% 12-14 \$0 \$0 \$0 \$3 \$1,116 \$1,370 \$1,851 \$1,319 \$2,409	\$0 \$0 \$0 \$0 0% 15+ \$0 \$0 \$0 \$0 \$0 \$0	\$149,837 \$101,191 \$65,661 \$815,253 100% All \$0 \$658 \$1,151 \$6,775 \$22,729 \$41,384 \$53,330 \$47,967
\$70,000 to \$79,999 \$80,000 or More Total Independent Students with Children Less Than \$10,000 \$10,000 to \$19,999 \$20,000 to \$29,999 \$30,000 to \$39,999 \$40,000 to \$59,999 \$50,000 to \$59,999 \$60,000 to \$69,999 \$70,000 to \$79,999 \$80,000 or More Total Independent Students No Children Less Than \$10,000 \$10,000 to \$19,999 \$20,000 to \$29,999 \$30,000 to \$39,999 \$40,000 to \$49,999 \$50,000 to \$59,999 \$60,000 to \$59,999	\$0 \$0 \$0 0% 1-2 credits \$0 \$0 \$0 \$0 \$0 \$0 \$0	\$30,406 \$16,313 \$285,238 35% 3-5 \$0 \$174 \$543 \$2,909 \$10,096 \$16,131 \$18,278 \$14,592 \$9,392 \$72,116	\$51,983 \$34,241 \$376,452 46% 6-8 \$0 \$483 \$607 \$3,402 \$9,028 \$19,729 \$29,167 \$27,111 \$16,428 \$105,956	\$14,244 \$9,580 \$119,519 15% 9-11 \$0 \$0 \$0 \$461 \$2,489 \$4,154 \$4,035 \$4,944 \$7,456	\$4,558 \$5,528 \$34,044 4% 12-14 \$0 \$0 \$0 \$3 \$1,116 \$1,370 \$1,851 \$1,319 \$2,409	\$0 \$0 \$0 0% 15+ \$0 \$0 \$0 \$0 \$0 \$0 \$0	\$101,191 \$65,661 \$815,253 100% All \$0 \$658 \$1,151 \$6,775 \$22,729 \$41,384 \$53,330 \$47,967
\$80,000 or More Total Independent Students with Children Less Than \$10,000 \$10,000 to \$19,999 \$20,000 to \$29,999 \$30,000 to \$39,999 \$40,000 to \$59,999 \$50,000 to \$59,999 \$60,000 to \$69,999 \$70,000 to \$79,999 \$80,000 or More Total Independent Students No Children Less Than \$10,000 \$10,000 to \$19,999 \$20,000 to \$29,999 \$30,000 to \$29,999 \$30,000 to \$39,999 \$40,000 to \$49,999 \$50,000 to \$59,999 \$60,000 to \$69,999	\$0 \$0 0% 1-2 credits \$0 \$0 \$0 \$0 \$0 \$0 \$0 \$0 \$0 \$0	\$16,313 \$285,238 35% 3-5 \$0 \$174 \$543 \$2,909 \$10,096 \$16,131 \$18,278 \$14,592 \$9,392 \$72,116	\$34,241 \$376,452 46% 6-8 \$0 \$483 \$607 \$3,402 \$9,028 \$19,729 \$29,167 \$27,111 \$16,428 \$105,956	\$9,580 \$119,519 15% 9-11 \$0 \$0 \$0 \$461 \$2,489 \$4,154 \$4,035 \$4,944 \$7,456	\$5,528 \$34,044 4% 12-14 \$0 \$0 \$0 \$3 \$1,116 \$1,370 \$1,851 \$1,319 \$2,409	\$0 \$0 0% 15+ \$0 \$0 \$0 \$0 \$0 \$0 \$0 \$0 \$0 \$0	\$65,661 \$815,253 100% All \$0 \$658 \$1,151 \$6,775 \$22,729 \$41,384 \$53,330 \$47,967
Independent Students with Children Less Than \$10,000 \$10,000 to \$19,999 \$20,000 to \$29,999 \$30,000 to \$39,999 \$40,000 to \$49,999 \$50,000 to \$59,999 \$60,000 to \$69,999 \$70,000 to \$79,999 \$80,000 or More Total Independent Students No Children Less Than \$10,000 \$10,000 to \$19,999 \$20,000 to \$29,999 \$30,000 to \$39,999 \$40,000 to \$49,999 \$50,000 to \$59,999 \$60,000 to \$69,999	\$0 0% 1-2 credits \$0 \$0 \$0 \$0 \$0 \$0 \$0	\$285,238 35% 3-5 \$0 \$174 \$543 \$2,909 \$10,096 \$16,131 \$18,278 \$14,592 \$9,392 \$72,116	\$376,452 46% 6-8 \$0 \$483 \$607 \$3,402 \$9,028 \$19,729 \$29,167 \$27,111 \$16,428 \$105,956	\$119,519 15% 9-11 \$0 \$0 \$0 \$461 \$2,489 \$4,154 \$4,035 \$4,944 \$7,456	\$34,044 4% 12-14 \$0 \$0 \$0 \$3 \$1,116 \$1,370 \$1,851 \$1,319 \$2,409	\$0 0% 15+ \$0 \$0 \$0 \$0 \$0 \$0 \$0 \$0 \$0	\$815,253 100% All \$0 \$658 \$1,151 \$6,775 \$22,729 \$41,384 \$53,330 \$47,967
Independent Students with Children Less Than \$10,000 \$10,000 to \$19,999 \$20,000 to \$29,999 \$30,000 to \$39,999 \$40,000 to \$49,999 \$50,000 to \$59,999 \$60,000 to \$69,999 \$70,000 to \$79,999 \$80,000 or More Total Independent Students No Children Less Than \$10,000 \$10,000 to \$19,999 \$20,000 to \$29,999 \$30,000 to \$39,999 \$40,000 to \$49,999 \$50,000 to \$59,999 \$60,000 to \$69,999	0% 1-2 credits \$0 \$0 \$0 \$0 \$0 \$0 \$0 \$0 \$0 \$0 \$0 \$0 \$0	35% \$0 \$174 \$543 \$2,909 \$10,096 \$16,131 \$18,278 \$14,592 \$9,392 \$72,116	46% 6-8 \$0 \$483 \$607 \$3,402 \$9,028 \$19,729 \$29,167 \$27,111 \$16,428 \$105,956	9-11 \$0 \$0 \$0 \$461 \$2,489 \$4,154 \$4,035 \$4,944 \$7,456	\$0 \$0 \$0 \$3 \$1,116 \$1,370 \$1,851 \$1,319 \$2,409	\$0 \$0 \$0 \$0 \$0 \$0 \$0 \$0 \$0 \$0 \$0 \$0 \$0 \$	\$0 \$658 \$1,151 \$6,775 \$22,729 \$41,384 \$53,330 \$47,967
Less Than \$10,000 \$10,000 to \$19,999 \$20,000 to \$29,999 \$30,000 to \$39,999 \$40,000 to \$49,999 \$50,000 to \$59,999 \$60,000 to \$69,999 \$70,000 to \$79,999 \$80,000 or More Total	1-2 credits \$0 \$0 \$0 \$0 \$0 \$0 \$0 \$0 \$0	\$0 \$174 \$543 \$2,909 \$10,096 \$16,131 \$18,278 \$14,592 \$9,392 \$72,116	\$0 \$483 \$607 \$3,402 \$9,028 \$19,729 \$29,167 \$27,111 \$16,428 \$105,956	\$0 \$0 \$0 \$461 \$2,489 \$4,154 \$4,035 \$4,944 \$7,456	\$0 \$0 \$0 \$3 \$1,116 \$1,370 \$1,851 \$1,319 \$2,409	\$0 \$0 \$0 \$0 \$0 \$0 \$0 \$0 \$0 \$0	\$0 \$658 \$1,151 \$6,775 \$22,729 \$41,384 \$53,330 \$47,967
Less Than \$10,000 \$10,000 to \$19,999 \$20,000 to \$29,999 \$30,000 to \$39,999 \$40,000 to \$49,999 \$50,000 to \$59,999 \$60,000 to \$69,999 \$70,000 to \$79,999 \$80,000 or More Total	\$0 \$0 \$0 \$0 \$0 \$0 \$0 \$0 \$0 \$0 \$0	\$0 \$174 \$543 \$2,909 \$10,096 \$16,131 \$18,278 \$14,592 \$9,392 \$72,116	\$0 \$483 \$607 \$3,402 \$9,028 \$19,729 \$29,167 \$27,111 \$16,428 \$105,956	\$0 \$0 \$0 \$461 \$2,489 \$4,154 \$4,035 \$4,944 \$7,456	\$0 \$0 \$0 \$3 \$1,116 \$1,370 \$1,851 \$1,319 \$2,409	\$0 \$0 \$0 \$0 \$0 \$0 \$0 \$0 \$0	\$0 \$658 \$1,151 \$6,775 \$22,729 \$41,384 \$53,330 \$47,967
Less Than \$10,000 \$10,000 to \$19,999 \$20,000 to \$29,999 \$30,000 to \$39,999 \$40,000 to \$59,999 \$50,000 to \$59,999 \$60,000 to \$69,999 \$70,000 to \$79,999 \$80,000 or More Total Independent Students No Children Less Than \$10,000 \$10,000 to \$19,999 \$20,000 to \$29,999 \$30,000 to \$39,999 \$40,000 to \$49,999 \$50,000 to \$59,999 \$60,000 to \$69,999	\$0 \$0 \$0 \$0 \$0 \$0 \$0 \$0 \$0 \$0	\$0 \$174 \$543 \$2,909 \$10,096 \$16,131 \$18,278 \$14,592 \$9,392 \$72,116	\$0 \$483 \$607 \$3,402 \$9,028 \$19,729 \$29,167 \$27,111 \$16,428 \$105,956	\$0 \$0 \$0 \$461 \$2,489 \$4,154 \$4,035 \$4,944 \$7,456	\$0 \$0 \$0 \$3 \$1,116 \$1,370 \$1,851 \$1,319 \$2,409	\$0 \$0 \$0 \$0 \$0 \$0 \$0 \$0 \$0	\$0 \$658 \$1,151 \$6,775 \$22,729 \$41,384 \$53,330 \$47,967
\$10,000 to \$19,999 \$20,000 to \$29,999 \$30,000 to \$39,999 \$40,000 to \$49,999 \$50,000 to \$59,999 \$60,000 to \$69,999 \$70,000 to \$79,999 \$80,000 or More Total Independent Students No Children Less Than \$10,000 \$10,000 to \$19,999 \$20,000 to \$29,999 \$30,000 to \$39,999 \$40,000 to \$49,999 \$50,000 to \$59,999 \$60,000 to \$69,999	\$0 \$0 \$0 \$0 \$0 \$0 \$0 \$0 \$0 \$0	\$174 \$543 \$2,909 \$10,096 \$16,131 \$18,278 \$14,592 \$9,392 \$72,116	\$483 \$607 \$3,402 \$9,028 \$19,729 \$29,167 \$27,111 \$16,428 \$105,956	\$0 \$461 \$2,489 \$4,154 \$4,035 \$4,944 \$7,456	\$0 \$3 \$1,116 \$1,370 \$1,851 \$1,319 \$2,409	\$0 \$0 \$0 \$0 \$0 \$0 \$0 \$0	\$658 \$1,151 \$6,775 \$22,729 \$41,384 \$53,330 \$47,967
\$20,000 to \$29,999 \$30,000 to \$39,999 \$40,000 to \$49,999 \$50,000 to \$59,999 \$60,000 to \$79,999 \$80,000 or More Total Independent Students No Children Less Than \$10,000 \$10,000 to \$19,999 \$20,000 to \$29,999 \$30,000 to \$39,999 \$40,000 to \$49,999 \$50,000 to \$59,999 \$60,000 to \$69,999	\$0 \$0 \$0 \$0 \$0 \$0 \$0 \$0 \$0	\$543 \$2,909 \$10,096 \$16,131 \$18,278 \$14,592 \$9,392 \$72,116	\$607 \$3,402 \$9,028 \$19,729 \$29,167 \$27,111 \$16,428 \$105,956	\$0 \$461 \$2,489 \$4,154 \$4,035 \$4,944 \$7,456	\$0 \$3 \$1,116 \$1,370 \$1,851 \$1,319 \$2,409	\$0 \$0 \$0 \$0 \$0 \$0 \$0	\$1,151 \$6,775 \$22,729 \$41,384 \$53,330 \$47,967
\$30,000 to \$39,999 \$40,000 to \$49,999 \$50,000 to \$59,999 \$60,000 to \$79,999 \$70,000 to \$79,999 \$80,000 or More Total Independent Students No Children Less Than \$10,000 \$10,000 to \$19,999 \$20,000 to \$29,999 \$30,000 to \$39,999 \$40,000 to \$49,999 \$50,000 to \$59,999 \$60,000 to \$69,999	\$0 \$0 \$0 \$0 \$0 \$0 \$0 \$0	\$2,909 \$10,096 \$16,131 \$18,278 \$14,592 \$9,392 \$72,116	\$3,402 \$9,028 \$19,729 \$29,167 \$27,111 \$16,428 \$105,956	\$461 \$2,489 \$4,154 \$4,035 \$4,944 \$7,456	\$3 \$1,116 \$1,370 \$1,851 \$1,319 \$2,409	\$0 \$0 \$0 \$0 \$0	\$6,775 \$22,729 \$41,384 \$53,330 \$47,967
\$40,000 to \$49,999 \$50,000 to \$59,999 \$60,000 to \$69,999 \$70,000 to \$79,999 \$80,000 or More Total Independent Students No Children Less Than \$10,000 \$10,000 to \$19,999 \$20,000 to \$29,999 \$30,000 to \$39,999 \$40,000 to \$49,999 \$50,000 to \$59,999 \$60,000 to \$69,999	\$0 \$0 \$0 \$0 \$0 \$0 \$0	\$10,096 \$16,131 \$18,278 \$14,592 \$9,392 \$72,116	\$9,028 \$19,729 \$29,167 \$27,111 \$16,428 \$105,956	\$2,489 \$4,154 \$4,035 \$4,944 \$7,456	\$1,116 \$1,370 \$1,851 \$1,319 \$2,409	\$0 \$0 \$0 \$0	\$22,729 \$41,384 \$53,330 \$47,967
\$50,000 to \$59,999 \$60,000 to \$69,999 \$70,000 to \$79,999 \$80,000 or More Total Independent Students No Children Less Than \$10,000 \$10,000 to \$19,999 \$20,000 to \$29,999 \$30,000 to \$39,999 \$40,000 to \$49,999 \$50,000 to \$59,999 \$60,000 to \$69,999	\$0 \$0 \$0 \$0 \$0 \$0	\$16,131 \$18,278 \$14,592 \$9,392 \$72,116	\$19,729 \$29,167 \$27,111 \$16,428 \$105,956	\$4,154 \$4,035 \$4,944 \$7,456	\$1,370 \$1,851 \$1,319 \$2,409	\$0 \$0 \$0	\$41,384 \$53,330 \$47,967
\$60,000 to \$69,999 \$70,000 to \$79,999 \$80,000 or More Total Independent Students No Children Less Than \$10,000 \$10,000 to \$19,999 \$20,000 to \$29,999 \$30,000 to \$39,999 \$40,000 to \$49,999 \$50,000 to \$59,999 \$60,000 to \$69,999	\$0 \$0 \$0 \$0 \$0	\$18,278 \$14,592 \$9,392 \$72,116	\$29,167 \$27,111 \$16,428 \$105,956	\$4,035 \$4,944 \$7,456	\$1,851 \$1,319 \$2,409	\$0 \$0	\$53,330 \$47,967
\$70,000 to \$79,999 \$80,000 or More Total Independent Students No Children Less Than \$10,000 \$10,000 to \$19,999 \$20,000 to \$29,999 \$30,000 to \$39,999 \$40,000 to \$49,999 \$50,000 to \$59,999 \$60,000 to \$69,999	\$0 \$0 \$0 \$0	\$14,592 \$9,392 \$72,116	\$27,111 \$16,428 \$105,956	\$4,944 \$7,456	\$1,319 \$2,409	\$0	\$47,967
\$80,000 or More Total Independent Students No Children Less Than \$10,000 \$10,000 to \$19,999 \$20,000 to \$29,999 \$30,000 to \$39,999 \$40,000 to \$49,999 \$50,000 to \$59,999 \$60,000 to \$69,999	\$0 \$0 0 %	\$9,392 \$72,116	\$16,428 \$105,956	\$7,456	\$2,409		
Total Independent Students No Children Less Than \$10,000 \$10,000 to \$19,999 \$20,000 to \$29,999 \$30,000 to \$39,999 \$40,000 to \$49,999 \$50,000 to \$59,999 \$60,000 to \$69,999	\$0 0%	\$72,116	\$105,956			\$0	¢2E 606
Independent Students No Children Less Than \$10,000 \$10,000 to \$19,999 \$20,000 to \$29,999 \$30,000 to \$39,999 \$40,000 to \$49,999 \$50,000 to \$59,999 \$60,000 to \$69,999	0%			\$23.539			93 <i>0,</i> 000
No Children Less Than \$10,000 \$10,000 to \$19,999 \$20,000 to \$29,999 \$30,000 to \$39,999 \$40,000 to \$49,999 \$50,000 to \$59,999 \$60,000 to \$69,999		34%	51%		\$8,068	\$0	\$209,679
No Children Less Than \$10,000 \$10,000 to \$19,999 \$20,000 to \$29,999 \$30,000 to \$39,999 \$40,000 to \$49,999 \$50,000 to \$59,999 \$60,000 to \$69,999	1-2		31/0	11%	4%	0%	100%
Less Than \$10,000 \$10,000 to \$19,999 \$20,000 to \$29,999 \$30,000 to \$39,999 \$40,000 to \$49,999 \$50,000 to \$59,999 \$60,000 to \$69,999							
\$10,000 to \$19,999 \$20,000 to \$29,999 \$30,000 to \$39,999 \$40,000 to \$49,999 \$50,000 to \$59,999 \$60,000 to \$69,999	credits	3-5	6-8	9-11	12-14	15+	All
\$20,000 to \$29,999 \$30,000 to \$39,999 \$40,000 to \$49,999 \$50,000 to \$59,999 \$60,000 to \$69,999	\$0	\$2,664	\$6,433	\$268	\$405	\$0	\$9,770
\$20,000 to \$29,999 \$30,000 to \$39,999 \$40,000 to \$49,999 \$50,000 to \$59,999 \$60,000 to \$69,999	\$0	\$56,216	\$72,957	\$12,094	\$3,042	\$0	\$144,308
\$40,000 to \$49,999 \$50,000 to \$59,999 \$60,000 to \$69,999	\$0	\$128,176	\$194,141	\$41,559	\$6,445	\$0	\$370,321
\$40,000 to \$49,999 \$50,000 to \$59,999 \$60,000 to \$69,999	\$0	\$48,849	\$101,407	\$26,558	\$10,710	\$0	\$187,524
\$60,000 to \$69,999	\$0	\$10,507	\$27,764	\$6,811	\$2,909	\$0	\$47,991
\$60,000 to \$69,999	\$0	\$2,839	\$5,055	\$3,775	\$827	\$0	\$12,496
——————————————————————————————————————	\$0	\$1,239	\$3,300	\$245	\$0	\$0	\$4,784
\$70,000 to \$79,999	\$0	\$298	\$635	\$0	\$0	\$0	\$932
\$80,000 or More	\$0	\$83	\$0	\$376	\$0	\$0	\$459
Total	\$0	\$250,870	\$411,691	\$91,687	\$24,338	\$0	\$778,585
_	0%	32%	53%	12%	3%	0%	100%
	1-2						
Total	credits	3-5	6-8	9-11	12-14	15+	All
Less Than \$10,000	\$0	\$3,099	\$7,030	\$268	\$405	\$0	\$10,802
\$10,000 to \$19,999	\$0	\$58,984	\$73,599	\$12,103	\$3,042	\$0	\$147,727
\$20,000 to \$29,999	\$0	\$138,579	\$204,465	\$43,829	\$6,793	\$0	\$393,666
\$30,000 to \$39,999	\$0	\$95,111	\$154,104	\$39,528	\$12,919	\$0	\$301,662
\$40,000 to \$49,999	\$0	\$86,365	\$124,593	\$35,529	\$8,193	\$0	\$254,680
\$50,000 to \$59,999	\$0	\$85,296	\$104,421	\$35,081	\$10,337	\$0	\$235,134
\$60,000 to \$69,999	\$0	\$69,705	\$95,490	\$31,808	\$10,948	\$0	\$207,950
\$70,000 to \$79,999		\$45,296	\$79,729	\$19,188	\$5,877	\$0	\$150,090
\$80,000 or More	\$0			\$17,412	\$7,936	\$0	\$101,806
Total	\$0 \$0	\$25.788	\$50.669 L				
· L	\$0 \$0 \$0	\$25,788 \$608,223	\$50,669 \$894,100	\$234,745	\$66,450	\$0	\$1,803,517

Appendix H: Comparison of Enrollment Fall 2013 and Fall 2012

Table H1
T-test Results Comparing State Grant Applicants Comparing Fall Term Credits of Enrollment

Family Status Syste		Term	n	Mean	Standard Deviation	t	df	
All Students	All	Fall 2012	149343	12.90	3.61	0.75	291779	
		Fall 2013	142438	12.89	3.63			
Dependent	All	Fall 2012	95718	14.08	2.89	2.24**	189849	
		Fall 2013	94133	14.05	2.95			
Independent Students with Children	All	Fall 2012	29391	10.37	3.71	5.10***	55154	
		Fall 2013	25765	10.21	3.63			
Independent Students without Children	All	Fall 2012	24234	11.31	3.82	6.51***	46772	
		Fall 2013	22540	11.08	3.82			

^{*} p<0.10 ** p<0.05 *** p<0.01

Table H2

Paired Difference in Fall Term Credits Taken by Family Status and System

Analysis of State Grant Applicants Enrolled in Both Fall Terms

			Fall 2013		Fall 2012		-			
Family Status	System	n	Mean	Standard Deviation	Mean	Standard Deviation	Mean Difference	S.E. of Mean Difference	t	df
Dependent	State Colleges	11779	12.12	3.72	12.55	3.27	-0.44	0.04	- 12.65***	11778
Dependent	State Universities	11167	14.37	2.35	14.62	2.01	-0.25	0.02	- 10.41***	11166
Dependent	University of Minnesota	11989	15.41	2.11	15.54	1.74	-0.14	0.02	- 6.15***	11988
Dependent	Non-Profit Institutions	12690	15.42	1.59	15.37	1.27	0.05	0.01	3.62 ***	12689
Dependent	For-Profit Institutions	817	12.04	2.92	12.63	2.91	-0.59	0.11	- 5.31***	816
Independent with Children	State Colleges	8768	9.72	3.67	9.95	3.60	-0.24	0.04	- 5.96***	8767
Independent with Children	State Universities	718	11.11	3.72	10.92	3.65	0.19	0.12	1.54	717
Independent with Children	University of Minnesota	177	12.28	3.97	12.00	3.66	0.28	0.25	1.12	176
Independent with Children	Non-Profit Institutions	588	11.29	3.49	11.24	3.36	0.05	0.11	0.44	587
Independent with Children	For-Profit Institutions	1778	10.14	2.83	10.24	2.95	-0.09	0.07	-1.28	1777
Independent without Children	State Colleges	6825	10.21	3.82	10.49	3.68	-0.28	0.05	- 6.14***	6824
Independent without Children	State Universities	1235	12.49	3.34	12.49	3.37	-0.00	0.09	-0.02	1234
Independent without Children	University of Minnesota	575	14.31	3.30	14.21	3.22	0.10	0.14	0.73	574
Independent without Children	Non-Profit Institutions	771	13.30	3.19	13.61	2.91	-0.31	0.09	- 3.48**	770
Independent without Children	For-Profit Institutions	1069	10.27	2.96	10.66	3.18	-0.39	0.10	- 3.94***	1068

^{*} p<0.10 ** p<0.05 *** p<0.01

Table H3

Paired Difference in Grant Money Received by Family Status and System

Analysis of State Grant Recipients also receiving Part-Time Pilot Funds and Enrolled in both Fall Terms

			Fall 2013		Fa	Fall 2012				
Family Status	System	n	Mean	Standard Deviation	Mean	Standard Deviation	Mean Difference	S.E. of Mean Difference	t	df
Dependent	State Colleges	3343	11.38	3.28	12.21	3.13	-0.83	0.06	-13.06***	3342
Dependent	State Universities	2822	13.58	2.34	14.38	2.04	-0.81	0.05	-16.51***	2821
Independent with Children	State Colleges	1398	9.18	3.22	9.23	3.42	-0.05	0.09	-0.59	1397
Independent with Children	State Universities	144	9.35	3.18	8.81	3.18	0.54	0.24	2.30*	143
Independent without Children	State Colleges	3033	9.61	3.46	9.94	3.53	-0.33	0.07	-4.92***	3032
Independent without Children	State Universities	470	11.39	3.16	11.61	3.4	-0.22	0.15	-1.47	469

^{*} *p*<0.10 ** *p*<0.05 *** *p*<0.01